









Order ID:

28 Dec 2020



Automobile to dealer in good condition is valued at

Rs. 1,52,295 - Rs. 1,61,715

Tata Manza 2012 AURA ABS QUADRAJET BS-IV



A 91,500

2012

Vehicle Price in All Conditions



FAIR Rs.1,48,488 - Rs.1,57,673



VERY GOOD

Rs.1,56,103 - Rs.1,65,758



EXCELLENT

Rs.1,59,910 - Rs.1,69,801

Vehicle Details

Make Tata

Model Manza

Year 2012

Trim AURA ABS QUADRAJET BS-IV

KM Driven 91,500 kms

None

City Jammu Owner One

Color None

Accident

Advanced Evaluation Conditions

GOOD

Transmission, Suspension, Steering, Frame, Engine, Electrical, Car Interior, Car Exterior, Brakes, AC

Disclaimer

















Order ID:

28 Dec 2020



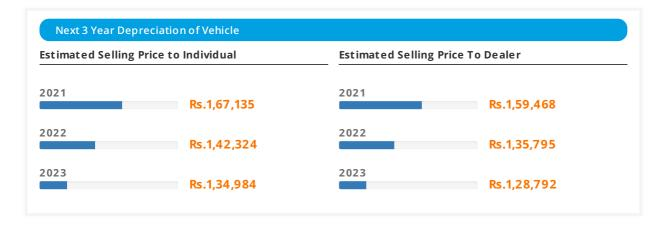






NA

Rs. 2,30,000



Disclaimer







INDEPENDENT



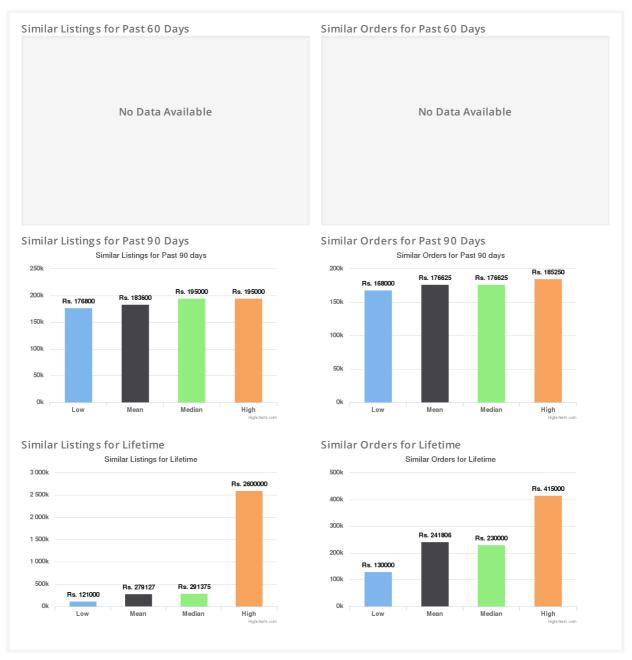






Order ID:

28 Dec 2020



Disclaimer







INDEPENDENT







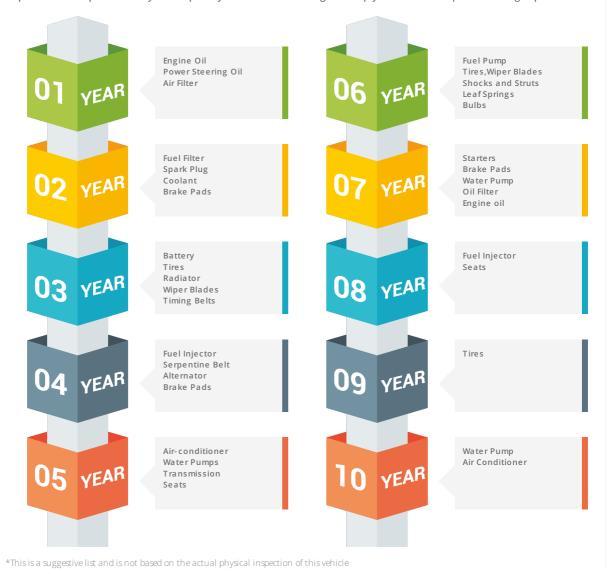


Order ID:

28 Dec 2020

Component Health Check

A vehicle undergoes enormous wear and tear with time. It is often imperative to inspect and replace parts of the vehicle on a timely basis to keep it in prime condition. These aspects often go unnoticed and become real pain points with time. Use the Component Health Check for maintaining your vehicle components without any hassles. It would provide the list of parts to be inspected every subsequent year based on their age to help you find out the parts needing replacement.



Disclaimer







India's First & Only Algorithmic Pricing Engine for Used Automobiles











Order ID:

28 Dec 2020

Glossary

New Vehicle Price Now: This provides the current On-Road Price of a new vehicle of the same Make-Model-Trim **New Vehicle Price Then:** This provides the On-Road Price of the vehicle at the time it was purchased in brand new condition

Total Cost of Ownership: This provides the total cost of owning this vehicle which includes the cost of running this vehicle and its maintenance cost over the next 5 years

What Others Paid: This provides an estimated value of the price paid by others for a similar used vehicle. However, the final valuation provided might vary based on the city, condition of the car and many other factors.

Next 3 Year Depreciation of the Vehicle: This provides an estimated price that your used vehicle would fetch or an estimated price that you would have to pay for a similar vehicle over the next 3 years.

Similar Listings for Past 60 days/Past 90 days/Lifetime: This provides some data points regarding similar vehicles that have been listed on Droom in the respective duration. Low and High provide the Lowest and the Highest Values Quoted for similar vehicles whereas Mean and Median indicate the average and median values.

Similar Orders for Past 60 days/Past 90 days/Lifetime: This provides some data points regarding similar vehicles that have been sold on Droom in the respective duration. Low and High provide the Lowest and the Highest Values at which similar vehicles have been sold whereas Mean and Median indicate the average and median values.

Component Health Check: This provides a list of parts that are advised to be inspected every subsequent year based on their age. This would help you find out the parts needing maintenance/replacement.

Disclaimer



