









tayalsaurabh999@gmail.com

14 Mar 2018

Order ID: 105026



Automobile from individual in excellent condition is valued at

Rs. 3,35,211 - Rs. 3,55,945

# Tata Indica Ev2 2016 Ls



**A** 20.900

2016

# **Vehicle Price in All Conditions**



FAIR

Rs.3,11,266 - Rs.3,30,521



GOOD

Rs.3,19,248 - Rs.3,38,995



VERY GOOD

Rs.3,27,229 - Rs.3,47,470

# **Vehicle Details**

Make Tata

Model Indica Ev2

Year 2016

Trim Ls

**KM** Driven 20,900 kms

Hyderabad City

Owner One

Accident None

Color White

# **Advanced Evaluation Conditions**

### EXCELLENT

Transmission, Suspension, Steering, Frame, Engine, Electrical, Car Interior, Car Exterior, Brakes, AC

#### Disclaimer

















tayalsaurabh999@gmail.com

Order ID: 105026

14 Mar 2018









Rs. 5,39,419

Rs. 5,39,419

Rs. 3,91,967

NA

Estimated Buying Price From Individual		Estimated Selling Price To Individual	
2019	Rs.2,72,507	2019	Rs.2,72,410
20	Rs.2,49,414	2020	Rs.2,49,326
021	Rs.2,25,606	2021	Rs.2,25,527

### Disclaimer











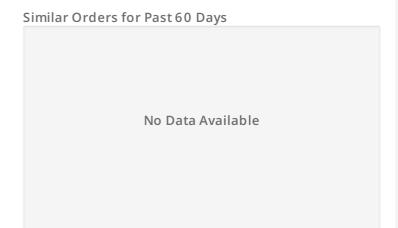




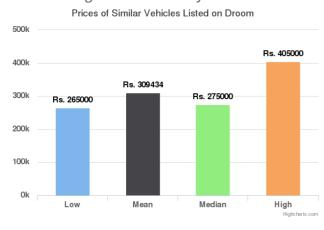
tayalsaurabh999@gmail.com

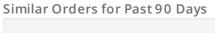
Order ID: 105026 14 Mar 2018

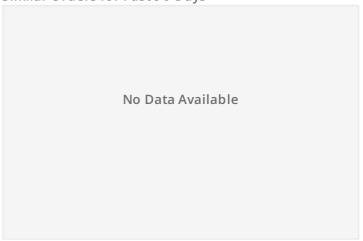




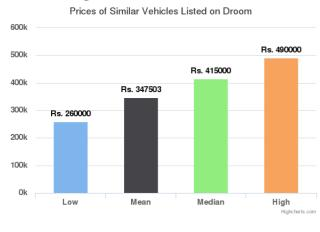








### Similar Listings for Lifetime



# Similar Orders for Lifetime

No Data Available

#### Disclaimer















tayalsaurabh999@gmail.com

14 Mar 2018

Order ID: 105026

# **Component Health Check**

A vehicle undergoes enormous wear and tear with time. It is often imperative to inspect and replace parts of the vehicle on a timely basis to keep it in prime condition. These aspects often go unnoticed and become real pain points with time. Use the Component Health Check for maintaining your vehicle components without any hassles. It would provide the list of parts to be inspected every subsequent year based on their age to help you find out the parts needing replacement.



<sup>\*</sup>This is a suggestive list and is not based on the actual physical inspection of this vehicle

# Disclaimer

















tayalsaurabh999@gmail.com

14 Mar 2018

Order ID: 105026

# **Glossary**

**New Vehicle Price Now:** This provides the current On-Road Price of a new vehicle of the same Make-Model-Trim **New Vehicle Price Then:** This provides the On-Road Price of the vehicle at the time it was purchased in brand new condition.

**Total Cost of Ownership:** This provides the total cost of owning this vehicle which includes the cost of running this vehicle and its maintenance cost over the next 5 years

**What Others Paid:** This provides an estimated value of the price paid by others for a similar used vehicle. However, the final valuation provided might vary based on the city, condition of the car and many other factors.

**Next 3 Year Depreciation of the Vehicle:** This provides an estimated price that your used vehicle would fetch or an estimated price that you would have to pay for a similar vehicle over the next 3 years.

**Similar Listings for Past 60 days/Past 90 days/Lifetime:** This provides some data points regarding similar vehicles that have been listed on Droom in the respective duration. Low and High provide the Lowest and the Highest Values Quoted for similar vehicles whereas Mean and Median indicate the average and median values.

**Similar Orders for Past 60 days/Past 90 days/Lifetime:** This provides some data points regarding similar vehicles that have been sold on Droom in the respective duration. Low and High provide the Lowest and the Highest Values at which similar vehicles have been sold whereas Mean and Median indicate the average and median values.

**Component Health Check:** This provides a list of parts that are advised to be inspected every subsequent year based on their age. This would help you find out the parts needing maintenance/replacement.

#### Disclaimer



