











monga1313@gmail.com

Order ID: 122250

04 Jan 2019



Automobile from individual in very good condition is valued at

Rs. 26,02,774 - Rs. 27,63,770

Volvo Xc60 2012 D3



A 56.000

2012

Vehicle Price in All Conditions



FAIR

Rs.24,75,809 - Rs.26,28,952



GOOD

Rs.25,39,291 - Rs.26,96,361



EXCELLENT

Rs.26,66,256 - Rs.28,31,179

Vehicle Details

Make Volvo

Model Xc60

2012 Year

Trim D3

56.000 kms KM Driven

Mumbai City

Owner One

Accident None

Color None

Advanced Evaluation Conditions

VERY-GOOD

Transmission, Suspension, Steering, Frame, Engine, Electrical, Car Interior, Car Exterior, Brakes, AC

Disclaimer



















monga1313@gmail.com

Order ID: 122250

04 Jan 2019





Total Cost of Ownership



Rs. 56,10,889

Rs. 49,85,202

Rs. 21,12,099

Rs. 20,33,441



Disclaimer











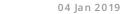






monga1313@gmail.com

Order ID: 122250





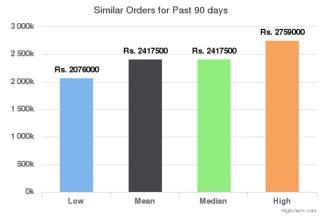
Similar Orders for Past 60 Days



Similar Listings for Past 90 Days



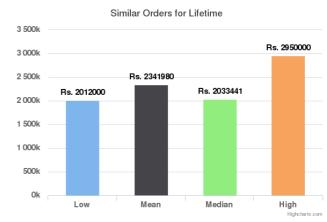
Similar Orders for Past 90 Days



Similar Listings for Lifetime



Similar Orders for Lifetime



Disclaimer

















monga1313@gmail.com

Order ID: 122250 04 Jan 2019

Component Health Check

A vehicle undergoes enormous wear and tear with time. It is often imperative to inspect and replace parts of the vehicle on a timely basis to keep it in prime condition. These aspects often go unnoticed and become real pain points with time. Use the Component Health Check for maintaining your vehicle components without any hassles. It would provide the list of parts to be inspected every subsequent year based on their age to help you find out the parts needing replacement.



Disclaimer







India's First & Only Algorithmic Pricing Engine for Used Automobiles











gaurav monga

monga1313@gmail.com

Order ID: 122250 04 Jan 2019

Glossary

New Vehicle Price Now: This provides the current On-Road Price of a new vehicle of the same Make-Model-Trim **New Vehicle Price Then:** This provides the On-Road Price of the vehicle at the time it was purchased in brand new condition.

Total Cost of Ownership: This provides the total cost of owning this vehicle which includes the cost of running this vehicle and its maintenance cost over the next 5 years

What Others Paid: This provides an estimated value of the price paid by others for a similar used vehicle. However, the final valuation provided might vary based on the city, condition of the car and many other factors.

Next 3 Year Depreciation of the Vehicle: This provides an estimated price that your used vehicle would fetch or an estimated price that you would have to pay for a similar vehicle over the next 3 years.

Similar Listings for Past 60 days/Past 90 days/Lifetime: This provides some data points regarding similar vehicles that have been listed on Droom in the respective duration. Low and High provide the Lowest and the Highest Values Quoted for similar vehicles whereas Mean and Median indicate the average and median values.

Similar Orders for Past 60 days/Past 90 days/Lifetime: This provides some data points regarding similar vehicles that have been sold on Droom in the respective duration. Low and High provide the Lowest and the Highest Values at which similar vehicles have been sold whereas Mean and Median indicate the average and median values.

Component Health Check: This provides a list of parts that are advised to be inspected every subsequent year based on their age. This would help you find out the parts needing maintenance/replacement.

Disclaimer



