

India's First & Only Algorithmic Pricing Engine for Used Automobiles

INDEPENDENT

UNBIASED

DATA DRIVEN



| sanjay kumar sanjayapadhy19@gi | | | Order ID : 125719 11 Feb 2019 | | |
|--|------------------------|--|--|--|--|
| GOOD | | | ile from individual in good condition is valued at 17,477 - Rs. 18,558 | | |
| Honda Cb Twister 2010 110CC | | | Vehicle Price in All Conditions | | |
| | | | FAIR Rs.17,212 - Rs.18,277 | | |
| | | | VERY GOOD Rs.17,742 - Rs.18,839 | | |
| | A 37,000 🛱 2010 | | EXCELLENT Rs.18,007 - Rs.19,120 | | |
| Vehicle Details | | | Advanced Evaluation Conditions | | |
| Make | Honda | | GOOD | | |
| Model | Cb Twister | | Body And Frame, Brakes, Electrical,Engine,Suspension,Transmission,Wheel And | | |
| Year | 2010 | | Tyres | | |
| Trim | 110 CC | | | | |
| KM Driven | 37,000 kms | | | | |
| City | Bangalore | | | | |
| Owner | One | | | | |
| Accident | None | | | | |

Disclaimer

Color

The Orange Book Value or any pricing or valuation mentioned in the report is an indicative pricing, generated based on proprietary patented methodology of Droom and/ or its affiliates/partners/subsidiaries. The actual price of the vehicle/ mobile device may vary based on actual condition of the vehicle/ mobile device and several other parameters. Droom cannot be held responsible for any losses incurred or liabilities arising by the party relying on this report.



None



| ORANGE BOOK VALUE Resale ka MRP | India's First & O | | g Engine for Used Automobiles 💣 data driven | Cortificato | | |
|--|----------------------|---|---|---|--|--|
| sanjay kumar sanjayapadhy19@gi | | | | Order ID : 125719 11 Feb 2019 | | |
| | Vehicle Now 00 | New Vehicle Price Then Rs. 46,770 | Total Cost of Ownership NA | What Others Paid Rs. 21,000 | | |
| Next 3 Yea | r Depreciation of | Vehicle | | | | |
| Estimated Buying Price From Individual | | | Estimated Selling Price | Estimated Selling Price To Individual | | |

2020

2021

2022

Rs.14,024

Rs.12,839

Rs.11,629

Rs.14,306

Rs.13,098

Rs.11,863

Disclaimer

2020

2021

2022





India's First & Only Algorithmic Pricing Engine for Used Automobiles

DATA DRIVEN



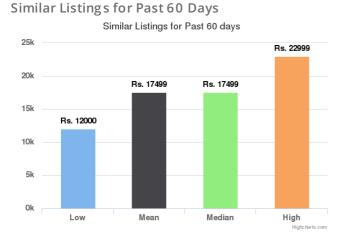
Order ID: 125719

11 Feb 2019

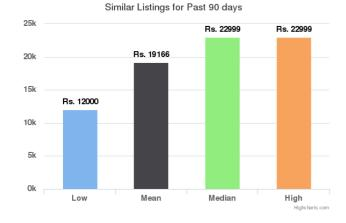
sanjay kumar padhy

Resale ka MRF

sanjayapadhy19@gmail.com

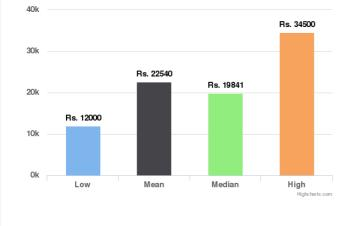


Similar Listings for Past 90 Days

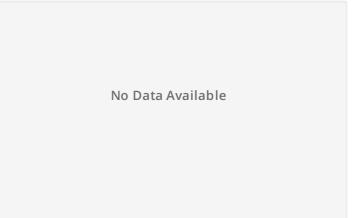


Similar Listings for Lifetime

Similar Listings for Lifetime



Similar Orders for Past 60 Days



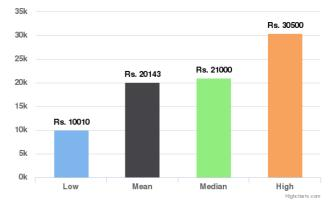
Similar Orders for Past 90 Days

15k 12.5k Rs. 1005 Rs. 11005 10k 7.5k 5k 2.5k 0k Low Mean Median High High

Similar Orders for Past 90 days

Similar Orders for Lifetime

Similar Orders for Lifetime



Disclaimer







India's First & Only Algorithmic Pricing Engine for Used Automobiles

OATA DRIVEN



sanjay kumar padhy

sanjayapadhy19@gmail.com

Order ID : 125719

11 Feb 2019

Component Health Check

A vehicle undergoes enormous wear and tear with time. It is often imperative to inspect and replace parts of the vehicle on a timely basis to keep it in prime condition. These aspects often go unnoticed and become real pain points with time. Use the Component Health Check for maintaining your vehicle components without any hassles. It would provide the list of parts to be inspected every subsequent year based on their age to help you find out the parts needing replacement.



Disclaimer





DATA DRIVEN



sanjay kumar padhy sanjayapadhy19@gmail.com Order ID : 125719

11 Feb 2019

Glossary

New Vehicle Price Now: This provides the current On-Road Price of a new vehicle of the same Make-Model-Trim

New Vehicle Price Then: This provides the On-Road Price of the vehicle at the time it was purchased in brand new condition.

Total Cost of Ownership: This provides the total cost of owning this vehicle which includes the cost of running this vehicle and its maintenance cost over the next 5 years

What Others Paid: This provides an estimated value of the price paid by others for a similar used vehicle. However, the final valuation provided might vary based on the city, condition of the car and many other factors.

Next 3 Year Depreciation of the Vehicle: This provides an estimated price that your used vehicle would fetch or an estimated price that you would have to pay for a similar vehicle over the next 3 years.

Similar Listings for Past 60 days/Past 90 days/Lifetime: This provides some data points regarding similar vehicles that have been listed on Droom in the respective duration. Low and High provide the Lowest and the Highest Values Quoted for similar vehicles whereas Mean and Median indicate the average and median values.

Similar Orders for Past 60 days/Past 90 days/Lifetime: This provides some data points regarding similar vehicles that have been sold on Droom in the respective duration. Low and High provide the Lowest and the Highest Values at which similar vehicles have been sold whereas Mean and Median indicate the average and median values.

Component Health Check: This provides a list of parts that are advised to be inspected every subsequent year based on their age. This would help you find out the parts needing maintenance/replacement.

Disclaimer

