

India's First & Only Algorithmic Pricing Engine for Used Automobiles

INDEPENDENT

UNBIASED

DATA DRIVEN



Image: Source Sourc	Image: Solution Conditions Image	6000				s. 5,49,415
Image: Specific Sp	Image: Specific definition Image: Specifi	Honda City	/ 2014 1.5 V MT		ehicle Price	in All Conditions
Image: Solution of the solution of	Image: Solution of the solution of			Ę		
A 15,000 I 2014 Vehicle Detall ake Honda odel City ear 2014 im 1.5 V MT M Driven 15,000 kms Comparison Rs.5,43,281 - Rs.5,76,886 Rs.5,43,281 - Rs.5,76,886	▲ 15,000 ■ 2014 Vehicle Details Make Honda Model City Year 2014 Trim 1.5 V MT Make Note: Note: Note: Note: Note: Note: Honda Note: Note: <td></td> <td></td> <td>Ę</td> <td></td> <td></td>			Ę		
akeHondaodelCityear2014tim1.5 V MTM Driven15,000 kms	MakeHondaModelCityYear2014Trim1.5 V MT	,	A 15,000 🛱 2014	Ê		
odelCityTransmission, Suspension, Steering, Frame, Engin Electrical, Car Interior, Car Exterior, Brakes, ACear2014rim1.5 V MTM Driven15,000 kms	ModelCityTransmission, Suspension, Steering, Frame, Electrical, Car Interior, Car Exterior, Brakes, AYear2014Trim1.5 V MT	Vehicle De	tails		dvanced Ev	valuation Conditions
Bear 2014 Tim 1.5 V MT M Driven 15,000 kms	Youden City Year 2014 Trim 1.5 V MT	Make	Honda	GO	OD	
ear 2014 tim 1.5 V MT M Driven 15,000 kms	Year 2014 Trim 1.5 V MT		City			
M Driven 15,000 kms		lodel	2014	LIEC	chical, cal III	CHOI, CALEALCHOI, DIAKES, AC
	M Driven 15,000 kms		2014			
ty Delhi		'ear				
	ity Delhi	ear rim	1.5 V MT			

Disclaimer

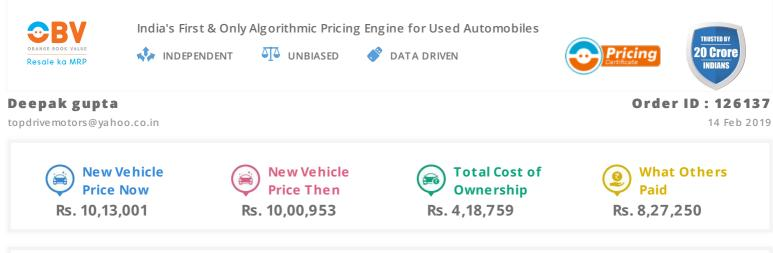
Color

The Orange Book Value or any pricing or valuation mentioned in the report is an indicative pricing, generated based on proprietary patented methodology of Droom and/ or its affiliates/partners/subsidiaries. The actual price of the vehicle/ mobile device may vary based on actual condition of the vehicle/ mobile device and several other parameters. Droom cannot be held responsible for any losses incurred or liabilities arising by the party relying on this report.



None





Estimated Buying Price From Dealer		Estimated Selling Price To Dealer		
2020	Rs.4,37,685	2020	Rs.3,93,931	
)21	Rs.3,90,233	2021	Rs.3,51,223	
022	Rs.3,76,255	2022	Rs.3,38,642	

Disclaimer







ND EP END ENT

💣 DATA DRIVEN

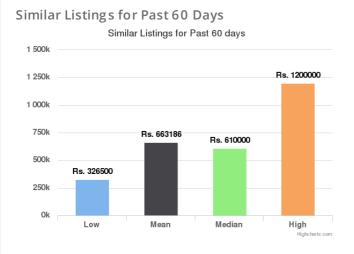


Deepak gupta

topdrivemotors@yahoo.co.in

Order ID : 126137

14 Feb 2019



Similar Listings for Past 90 Days

Similar Listings for Past 90 days



Similar Listings for Lifetime

Similar Listings for Lifetime



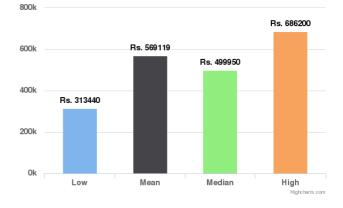
Similar Orders for Past 60 Days





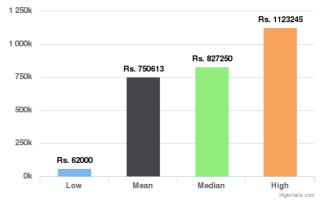
Similar Orders for Past 90 Days

Similar Orders for Past 90 days



Similar Orders for Lifetime

Similar Orders for Lifetime



Disclaimer





India's First & Only Algorithmic Pricing Engine for Used Automobiles

🔗 DATA DRIVEN



Deepak gupta

topdrivemotors@yahoo.co.in

Order ID : 126137

14 Feb 2019

Component Health Check

A vehicle undergoes enormous wear and tear with time. It is often imperative to inspect and replace parts of the vehicle on a timely basis to keep it in prime condition. These aspects often go unnoticed and become real pain points with time. Use the Component Health Check for maintaining your vehicle components without any hassles. It would provide the list of parts to be inspected every subsequent year based on their age to help you find out the parts needing replacement.



Disclaimer





DATA DRIVEN



Deepak gupta

topdrivemotors@yahoo.co.in

Order ID : 126137

14 Feb 2019

Glossary

New Vehicle Price Now: This provides the current On-Road Price of a new vehicle of the same Make-Model-Trim

New Vehicle Price Then: This provides the On-Road Price of the vehicle at the time it was purchased in brand new condition.

Total Cost of Ownership: This provides the total cost of owning this vehicle which includes the cost of running this vehicle and its maintenance cost over the next 5 years

What Others Paid: This provides an estimated value of the price paid by others for a similar used vehicle. However, the final valuation provided might vary based on the city, condition of the car and many other factors.

Next 3 Year Depreciation of the Vehicle: This provides an estimated price that your used vehicle would fetch or an estimated price that you would have to pay for a similar vehicle over the next 3 years.

Similar Listings for Past 60 days/Past 90 days/Lifetime: This provides some data points regarding similar vehicles that have been listed on Droom in the respective duration. Low and High provide the Lowest and the Highest Values Quoted for similar vehicles whereas Mean and Median indicate the average and median values.

Similar Orders for Past 60 days/Past 90 days/Lifetime: This provides some data points regarding similar vehicles that have been sold on Droom in the respective duration. Low and High provide the Lowest and the Highest Values at which similar vehicles have been sold whereas Mean and Median indicate the average and median values.

Component Health Check: This provides a list of parts that are advised to be inspected every subsequent year based on their age. This would help you find out the parts needing maintenance/replacement.

Disclaimer



