

India's First & Only Algorithmic Pricing Engine for Used Automobiles

S DATA DRIVEN

independent

Cortificate

GOOD		Rs. 3,49,	<pre>itomobile from dealer in good condition is valued at S. 3,49,732 - Rs. 3,71,365</pre>		
Hyundai Eon 2017 SPORTZ			Vehicle Price in All Conditions		
			FAIR Rs.3,40,989 - Rs.3,62,081		
				very good Rs.3,58,476 - Rs.3,80,649	
	A 4,500 D 2017	_		EXCELLENT Rs.3,67,219 - Rs.3,89,934	
Vehicle De	tails		Advanced Ev	aluation Conditions	
Vehicle De Make	tails Hyundai		Advanced Ev	aluation Conditions	
		Т	GOOD Transmission, St	uspension, Steering, Frame, Engine,	
Make	Hyundai	Т	GOOD Transmission, St		
Make Model	Hyundai Eon	Т	GOOD Transmission, St	uspension, Steering, Frame, Engine,	
Make Model Year	Hyundai Eon 2017	Т	GOOD Transmission, St	uspension, Steering, Frame, Engine,	
Make Model Year Trim	Hyundai Eon 2017 SPORTZ	Т	GOOD Transmission, St	uspension, Steering, Frame, Engine,	
Make Model Year Trim KM Driven	Hyundai Eon 2017 SPORTZ 4,500 kms	Т	GOOD Transmission, St	uspension, Steering, Frame, Engine,	
Make Model Year Trim KM Driven City	Hyundai Eon 2017 SPORTZ 4,500 kms Kolkata	Т	GOOD Transmission, St	uspension, Steering, Frame, Engine,	

Disclaimer

Color

The Orange Book Value or any pricing or valuation mentioned in the report is an indicative pricing, generated based on proprietary patented methodology of Droom and/ or its affiliates/partners/subsidiaries. The actual price of the vehicle/ mobile device may vary based on actual condition of the vehicle/ mobile device and several other parameters. Droom cannot be held responsible for any losses incurred or liabilities arising by the party relying on this report.



None



Resale ka MRP	ind ep en	IDENT 💭 UNBIASED	💣 DATA DRIVEN	Cartificate 20 Crore INDIANS
van Dey andey74@yahoo	o.com			Order ID : 1281 26 Feb 2
(Ama)	vVehicle e Now ,946	New Vehicle Price Then Rs. 4,73,282	Total Cost of Ownership Rs. 2,87,230	What Others Paid Rs. 3,25,000

Next 3 Year Depreciation of Vehicle **Estimated Buying Price From Dealer Estimated Selling Price To Dealer** 2020 2020 Rs.2,77,591 Rs.2,49,836 2021 2021 Rs.2,53,115 Rs.2,27,808 2022 2022 Rs.2,30,200 Rs.2,07,184

Disclaimer







India's First & Only Algorithmic Pricing Engine for Used Automobiles

INDEPENDENT

UNBIASED 🔗 DATA DRIVEN

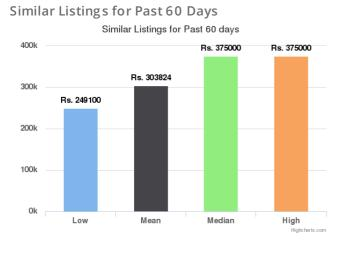


Order ID: 128124

26 Feb 2019

Sovan Dey

sovandey74@yahoo.com



Similar Listings for Past 90 Days

Similar Listings for Past 90 days

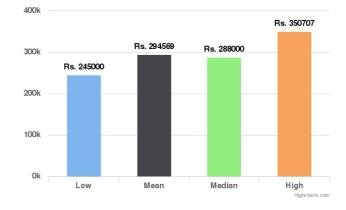


Similar Listings for Lifetime

Similar Listings for Lifetime



Similar Orders for Past 60 Days Similar Orders for Past 60 days



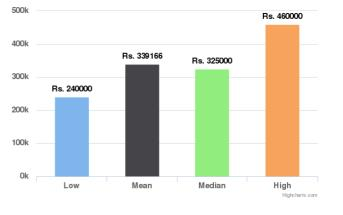
Similar Orders for Past 90 Days

Similar Orders for Past 90 days



Similar Orders for Lifetime

Similar Orders for Lifetime



Disclaimer





India's First & Only Algorithmic Pricing Engine for Used Automobiles

INDEPENDENT

S DATA DRIVEN



Order ID : 128124

26 Feb 2019

Component Health Check

A vehicle undergoes enormous wear and tear with time. It is often imperative to inspect and replace parts of the vehicle on a timely basis to keep it in prime condition. These aspects often go unnoticed and become real pain points with time. Use the Component Health Check for maintaining your vehicle components without any hassles. It would provide the list of parts to be inspected every subsequent year based on their age to help you find out the parts needing replacement.



Disclaimer





DATA DRIVEN



Sovan Dey

sovandey74@yahoo.com

Order ID : 128124

26 Feb 2019

Glossary

New Vehicle Price Now: This provides the current On-Road Price of a new vehicle of the same Make-Model-Trim

New Vehicle Price Then: This provides the On-Road Price of the vehicle at the time it was purchased in brand new condition.

Total Cost of Ownership: This provides the total cost of owning this vehicle which includes the cost of running this vehicle and its maintenance cost over the next 5 years

What Others Paid: This provides an estimated value of the price paid by others for a similar used vehicle. However, the final valuation provided might vary based on the city, condition of the car and many other factors.

Next 3 Year Depreciation of the Vehicle: This provides an estimated price that your used vehicle would fetch or an estimated price that you would have to pay for a similar vehicle over the next 3 years.

Similar Listings for Past 60 days/Past 90 days/Lifetime: This provides some data points regarding similar vehicles that have been listed on Droom in the respective duration. Low and High provide the Lowest and the Highest Values Quoted for similar vehicles whereas Mean and Median indicate the average and median values.

Similar Orders for Past 60 days/Past 90 days/Lifetime: This provides some data points regarding similar vehicles that have been sold on Droom in the respective duration. Low and High provide the Lowest and the Highest Values at which similar vehicles have been sold whereas Mean and Median indicate the average and median values.

Component Health Check: This provides a list of parts that are advised to be inspected every subsequent year based on their age. This would help you find out the parts needing maintenance/replacement.

Disclaimer

