

India's First & Only Algorithmic Pricing Engine for Used Automobiles

INDEPENDENT

UNBIASED

S DATA DRIVEN



Razak Mohammed Abdul

abdulrazak3340@gmail.com

Order ID : 128740

28 Feb 2019

GOOD	Rs.	obile from dealer in good condition is valued at 4,07,981 - Rs. 4,33,217	
Tata Zest	2017 QUADRAJET 1.3 75PS XE	Vehicle Price in All Conditions	
		FAIR Rs.3,97,781 - Rs.4,22,386	
		VERY GOOD Rs.4,18,180 - Rs.4,44,047	
		EVCELLENT	
	A 67,000 D 2017	EXCELLENT Rs.4,28,380 - Rs.4,54,877	
Vehicle De			
		Rs.4,28,380 - Rs.4,54,877 Advanced Evaluation Conditions GOOD	
Vehicle De Make	etails	Rs.4,28,380 - Rs.4,54,877 Advanced Evaluation Conditions	
Vehicle De	e <mark>tails</mark> Tata	Rs.4,28,380 - Rs.4,54,877 Advanced Evaluation Conditions GOOD Transmission, Suspension, Steering, Frame, Engine	
Vehicle De Make Model	e <mark>tails</mark> Tata Zest	Rs.4,28,380 - Rs.4,54,877 Advanced Evaluation Conditions GOOD Transmission, Suspension, Steering, Frame, Engine	
Vehicle De Make Model Year	e <mark>tails</mark> Tata Zest 2017	Rs.4,28,380 - Rs.4,54,877 Advanced Evaluation Conditions GOOD Transmission, Suspension, Steering, Frame, Engine	
Vehicle De Make Model Year Trim	etails Tata Zest 2017 QUADRAJET 1.3 75PS XE	Rs.4,28,380 - Rs.4,54,877 Advanced Evaluation Conditions GOOD Transmission, Suspension, Steering, Frame, Engine	

Disclaimer

Color

The Orange Book Value or any pricing or valuation mentioned in the report is an indicative pricing, generated based on proprietary patented methodology of Droom and/ or its affiliates/partners/subsidiaries. The actual price of the vehicle/ mobile device may vary based on actual condition of the vehicle/ mobile device and several other parameters. Droom cannot be held responsible for any losses incurred or liabilities arising by the party relying on this report.



None



ORANGE BOOK VALUE Resale ka MRP	India's First & (g Engine for Used Automobiles	Cortificato TRUSTED BY 20 Crore INDIANS
Razak Mohamu abdulrazak3340@gm				Order ID: 128740 28 Feb 2019
Rs. 7,02,5		New Vehicle Price Then Rs. 7,12,812	Total Cost of Ownership NA	What Others Paid Rs. 4,88,900

Next 3 Year Depreciation of Vehicle							
Estimated Buying Price From Dealer		Estimated Selling Price To Dealer					
2020	Rs.3,53,042	2020	Rs.3,17,733				
2021	Rs.3,23,125	2021	Rs.2,90,808				
2022	Rs.2,92,282	2022	Rs.2,63,050				

Disclaimer





India's First & Only Algorithmic Pricing Engine for Used Automobiles

S DATA DRIVEN



Order ID: 128740

28 Feb 2019

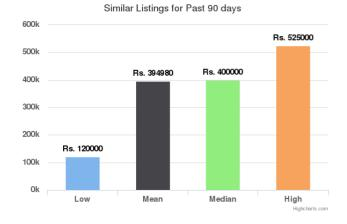
Razak Mohammed Abdul

abdulrazak3340@gmail.com

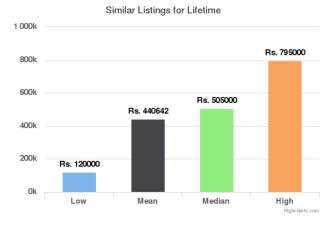
Resale ka MRR



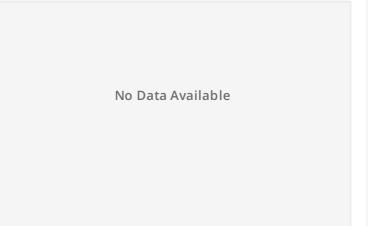
Similar Listings for Past 90 Days



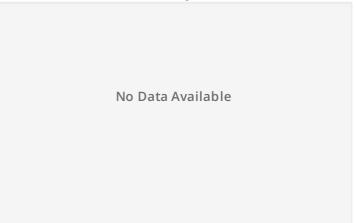
Similar Listings for Lifetime



Similar Orders for Past 60 Days



Similar Orders for Past 90 Days



Similar Orders for Lifetime



Disclaimer







India's First & Only Algorithmic Pricing Engine for Used Automobiles

INDEPENDENT

DATA DRIVEN



Razak Mohammed Abdul

abdulrazak3340@gmail.com

Order ID : 128740

28 Feb 2019

Component Health Check

A vehicle undergoes enormous wear and tear with time. It is often imperative to inspect and replace parts of the vehicle on a timely basis to keep it in prime condition. These aspects often go unnoticed and become real pain points with time. Use the Component Health Check for maintaining your vehicle components without any hassles. It would provide the list of parts to be inspected every subsequent year based on their age to help you find out the parts needing replacement.



Disclaimer





DATA DRIVEN



Razak Mohammed Abdul

abdulrazak3340@gmail.com

Order ID : 128740

28 Feb 2019

Glossary

New Vehicle Price Now: This provides the current On-Road Price of a new vehicle of the same Make-Model-Trim

New Vehicle Price Then: This provides the On-Road Price of the vehicle at the time it was purchased in brand new condition.

Total Cost of Ownership: This provides the total cost of owning this vehicle which includes the cost of running this vehicle and its maintenance cost over the next 5 years

What Others Paid: This provides an estimated value of the price paid by others for a similar used vehicle. However, the final valuation provided might vary based on the city, condition of the car and many other factors.

Next 3 Year Depreciation of the Vehicle: This provides an estimated price that your used vehicle would fetch or an estimated price that you would have to pay for a similar vehicle over the next 3 years.

Similar Listings for Past 60 days/Past 90 days/Lifetime: This provides some data points regarding similar vehicles that have been listed on Droom in the respective duration. Low and High provide the Lowest and the Highest Values Quoted for similar vehicles whereas Mean and Median indicate the average and median values.

Similar Orders for Past 60 days/Past 90 days/Lifetime: This provides some data points regarding similar vehicles that have been sold on Droom in the respective duration. Low and High provide the Lowest and the Highest Values at which similar vehicles have been sold whereas Mean and Median indicate the average and median values.

Component Health Check: This provides a list of parts that are advised to be inspected every subsequent year based on their age. This would help you find out the parts needing maintenance/replacement.

Disclaimer

