

INDEPENDENT

DATA DRIVEN

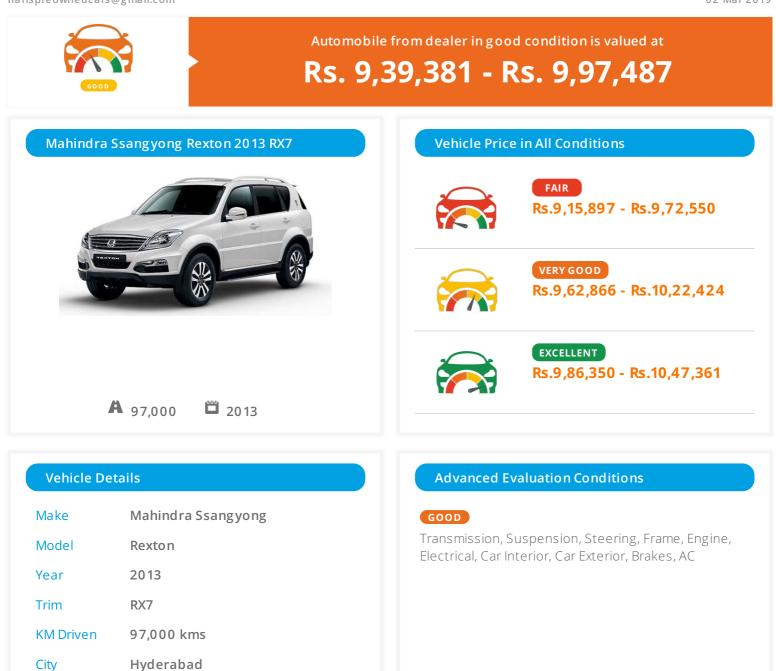


konda Goud

narispreownedcars@gmail.com

Order ID : 129021

02 Mar 2019



Disclaimer

Owner

Accident

Color

The Orange Book Value or any pricing or valuation mentioned in the report is an indicative pricing, generated based on proprietary patented methodology of Droom and/ or its affiliates/partners/subsidiaries. The actual price of the vehicle/ mobile device may vary based on actual condition of the vehicle/ mobile device and several other parameters. Droom cannot be held responsible for any losses incurred or liabilities arising by the party relying on this report.

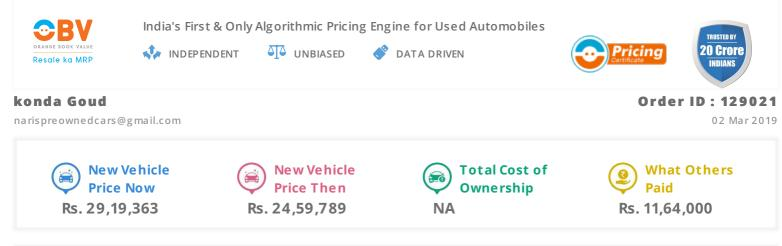


One

None

None





Next 3 Year Depreciation of Vehicle			
Estimated Buying Price From Dealer		Estimated Selling Price To Dealer	
2020	Rs.8,50,866	2020	Rs.7,65,804
2021	Rs.7,36,244	2021	Rs.6,62,640
2022	Rs.7,03,686	2022	Rs.6,33,338

Disclaimer







💣 DATA DRIVEN



Order ID: 129021

02 Mar 2019

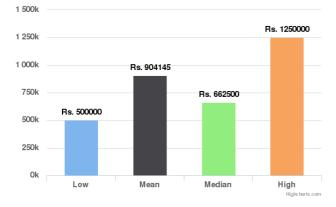
konda Goud

narispreownedcars@gmail.com



Similar Listings for Past 90 Days

Similar Listings for Past 90 days

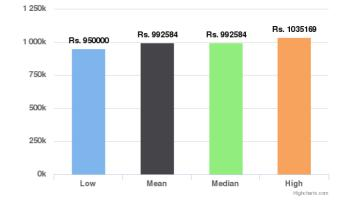


Similar Listings for Lifetime

Similar Listings for Lifetime



Similar Orders for Past 60 Days Similar Orders for Past 60 days



Similar Orders for Past 90 Days

Similar Orders for Past 90 days



Similar Orders for Lifetime

Similar Orders for Lifetime



Disclaimer





DATA DRIVEN



konda Goud

narispreownedcars@gmail.com

Order ID : 129021

02 Mar 2019

Component Health Check

A vehicle undergoes enormous wear and tear with time. It is often imperative to inspect and replace parts of the vehicle on a timely basis to keep it in prime condition. These aspects often go unnoticed and become real pain points with time. Use the Component Health Check for maintaining your vehicle components without any hassles. It would provide the list of parts to be inspected every subsequent year based on their age to help you find out the parts needing replacement.



Disclaimer





DATA DRIVEN



konda Goud

narispreownedcars@gmail.com

Order ID : 129021

02 Mar 2019

Glossary

New Vehicle Price Now: This provides the current On-Road Price of a new vehicle of the same Make-Model-Trim

New Vehicle Price Then: This provides the On-Road Price of the vehicle at the time it was purchased in brand new condition.

Total Cost of Ownership: This provides the total cost of owning this vehicle which includes the cost of running this vehicle and its maintenance cost over the next 5 years

What Others Paid: This provides an estimated value of the price paid by others for a similar used vehicle. However, the final valuation provided might vary based on the city, condition of the car and many other factors.

Next 3 Year Depreciation of the Vehicle: This provides an estimated price that your used vehicle would fetch or an estimated price that you would have to pay for a similar vehicle over the next 3 years.

Similar Listings for Past 60 days/Past 90 days/Lifetime: This provides some data points regarding similar vehicles that have been listed on Droom in the respective duration. Low and High provide the Lowest and the Highest Values Quoted for similar vehicles whereas Mean and Median indicate the average and median values.

Similar Orders for Past 60 days/Past 90 days/Lifetime: This provides some data points regarding similar vehicles that have been sold on Droom in the respective duration. Low and High provide the Lowest and the Highest Values at which similar vehicles have been sold whereas Mean and Median indicate the average and median values.

Component Health Check: This provides a list of parts that are advised to be inspected every subsequent year based on their age. This would help you find out the parts needing maintenance/replacement.

Disclaimer

