

India's First & Only Algorithmic Pricing Engine for Used Automobiles

INDEPENDENT

DATA DRIVEN



Order ID : 129069 **Vishal Goyal** vishalgoyal98@gmail.com 02 Mar 2019 Automobile from individual in good condition is valued at Rs. 5,02,870 - Rs. 5,33,975 Tata Safari 2011 4X4 VX DICOR BS IV **Vehicle Price in All Conditions** FAIR Rs.4,90,298 - Rs.5,20,626 VERY GOOD Rs.5,15,442 - Rs.5,47,325 EXCELLENT Rs.5,28,014 - Rs.5,60,674 **A** 52.000 2011 **Vehicle Details Advanced Evaluation Conditions** Make Tata GOOD Transmission, Suspension, Steering, Frame, Engine, Model Safari Electrical, Car Interior, Car Exterior, Brakes, AC Year 2011 Trim 4X4 VX DICOR BS IV 52,000 kms **KM** Driven Mumbai City Owner One

Disclaimer

Accident

Color

The Orange Book Value or any pricing or valuation mentioned in the report is an indicative pricing, generated based on proprietary patented methodology of Droom and/ or its affiliates/partners/subsidiaries. The actual price of the vehicle/ mobile device may vary based on actual condition of the vehicle/ mobile device and several other parameters. Droom cannot be held responsible for any losses incurred or liabilities arising by the party relying on this report.



None

None



ORANGE BOOK VALUE Resale ka MRP	India's First		g Engine for Used Automobiles	TRUSTED BY 20 Crore INDIANS
Vishal Goyal vishalgoyal98@gmail.	c o m			Order ID: 129069 02 Mar 2019
New Vehicle Price Now NA		New Vehicle Price Then Rs. 13,96,482	Total Cost of Ownership Rs. 5,97,519	f What Others Paid Rs. 3,61,900

Next 3 Year Depreciation of Vehicle					
Estimated Buying Price From Individual		Estimated Selling Price To Individual			
2020	Rs.4,48,203	2020	Rs.4,39,366		
021	Rs.4,00,751	2021	Rs.3,92,850		
2022	Rs.3,75,958	2022	Rs.3,68,546		

Disclaimer







India's First & Only Algorithmic Pricing Engine for Used Automobiles

INDEPENDENT

UNBIASED 🔗 DATA DRIVEN

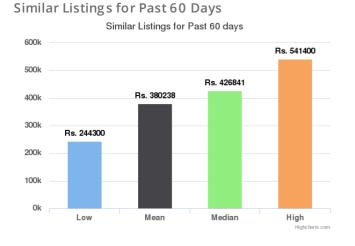


Order ID : 129069

02 Mar 2019

Vishal Goyal

vishalgoyal98@gmail.com



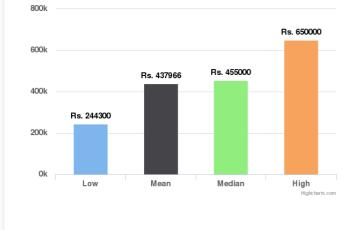
Similar Listings for Past 90 Days

Similar Listings for Past 90 days

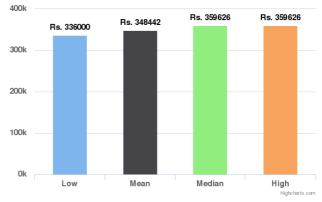


Similar Listings for Lifetime

Similar Listings for Lifetime

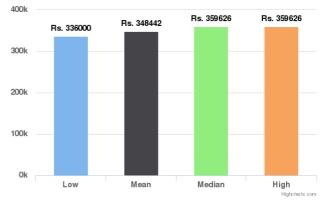


Similar Orders for Past 60 Days Similar Orders for Past 60 days



Similar Orders for Past 90 Days

Similar Orders for Past 90 days



Similar Orders for Lifetime

Similar Orders for Lifetime



Disclaimer





India's First & Only Algorithmic Pricing Engine for Used Automobiles

S DATA DRIVEN



vishalgoyal98@gmail.com

Order ID : 129069

02 Mar 2019

Component Health Check

A vehicle undergoes enormous wear and tear with time. It is often imperative to inspect and replace parts of the vehicle on a timely basis to keep it in prime condition. These aspects often go unnoticed and become real pain points with time. Use the Component Health Check for maintaining your vehicle components without any hassles. It would provide the list of parts to be inspected every subsequent year based on their age to help you find out the parts needing replacement.



Disclaimer





DATA DRIVEN



Vishal Goyal

vishalgoyal98@gmail.com

Order ID : 129069

02 Mar 2019

Glossary

New Vehicle Price Now: This provides the current On-Road Price of a new vehicle of the same Make-Model-Trim

New Vehicle Price Then: This provides the On-Road Price of the vehicle at the time it was purchased in brand new condition.

Total Cost of Ownership: This provides the total cost of owning this vehicle which includes the cost of running this vehicle and its maintenance cost over the next 5 years

What Others Paid: This provides an estimated value of the price paid by others for a similar used vehicle. However, the final valuation provided might vary based on the city, condition of the car and many other factors.

Next 3 Year Depreciation of the Vehicle: This provides an estimated price that your used vehicle would fetch or an estimated price that you would have to pay for a similar vehicle over the next 3 years.

Similar Listings for Past 60 days/Past 90 days/Lifetime: This provides some data points regarding similar vehicles that have been listed on Droom in the respective duration. Low and High provide the Lowest and the Highest Values Quoted for similar vehicles whereas Mean and Median indicate the average and median values.

Similar Orders for Past 60 days/Past 90 days/Lifetime: This provides some data points regarding similar vehicles that have been sold on Droom in the respective duration. Low and High provide the Lowest and the Highest Values at which similar vehicles have been sold whereas Mean and Median indicate the average and median values.

Component Health Check: This provides a list of parts that are advised to be inspected every subsequent year based on their age. This would help you find out the parts needing maintenance/replacement.

Disclaimer



