











#### **Lakshmikant Patil**

edoffice@varshaforgings.com

02.84-..2040

Order ID: 129241

03 Mar 2019



Automobile from individual in excellent condition is valued at

Rs. 13,37,758 - Rs. 14,20,506

# Audi Q7 2008 3.0 TDI QUATTRO



**A** 1,50,626

2008

# Vehicle Price in All Conditions



FAIR

Rs.12,42,204 - Rs.13,19,041



GOOD

Rs.12,74,055 - Rs.13,52,863



VERY GOOD

Rs.13,05,907 - Rs.13,86,684

## **Vehicle Details**

Make Audi

Model Q7

Year 2008

Trim 3.0 TDI QUATTRO

KM Driven 1,50,626 kms

City Pune

Owner One

Accident None

Color None

## **Advanced Evaluation Conditions**

### EXCELLENT

Transmission, Suspension, Steering, Frame, Engine, Electrical, Car Interior, Car Exterior, Brakes, AC

#### Disclaimer



















#### **Lakshmikant Patil**

edoffice@varshaforgings.com

Order ID: 129241

03 Mar 2019





Total Cost of Ownership



Rs. 18,66,029

Rs. 16,14,150



#### Disclaimer







1 000k

500k

0k

Low











03 Mar 2019

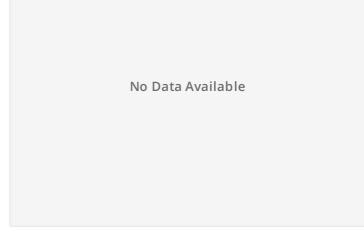
#### **Lakshmikant Patil**

edoffice@varshaforgings.com

Order ID: 129241



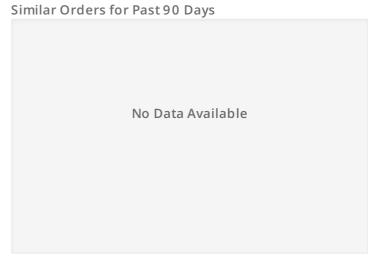
High



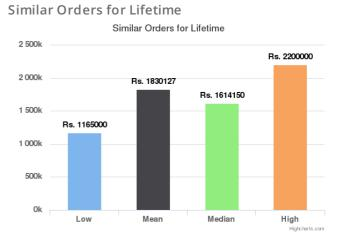


Mean

Median







#### Disclaimer

















Order ID: 129241

#### **Lakshmikant Patil**

edoffice@varshaforgings.com

03 Mar 2019

# **Component Health Check**

A vehicle undergoes enormous wear and tear with time. It is often imperative to inspect and replace parts of the vehicle on a timely basis to keep it in prime condition. These aspects often go unnoticed and become real pain points with time. Use the Component Health Check for maintaining your vehicle components without any hassles. It would provide the list of parts to be inspected every subsequent year based on their age to help you find out the parts needing replacement.



"Illis is a suggestive list alid is not based on the actual physical hispection of this vehicle

# Disclaimer







# India's First & Only Algorithmic Pricing Engine for Used Automobiles











Order ID: 129241

#### **Lakshmikant Patil**

edoffice@varshaforgings.com

03 Mar 2019

# **Glossary**

**New Vehicle Price Now:** This provides the current On-Road Price of a new vehicle of the same Make-Model-Trim **New Vehicle Price Then:** This provides the On-Road Price of the vehicle at the time it was purchased in brand new condition.

**Total Cost of Ownership:** This provides the total cost of owning this vehicle which includes the cost of running this vehicle and its maintenance cost over the next 5 years

**What Others Paid:** This provides an estimated value of the price paid by others for a similar used vehicle. However, the final valuation provided might vary based on the city, condition of the car and many other factors.

**Next 3 Year Depreciation of the Vehicle:** This provides an estimated price that your used vehicle would fetch or an estimated price that you would have to pay for a similar vehicle over the next 3 years.

**Similar Listings for Past 60 days/Past 90 days/Lifetime:** This provides some data points regarding similar vehicles that have been listed on Droom in the respective duration. Low and High provide the Lowest and the Highest Values Quoted for similar vehicles whereas Mean and Median indicate the average and median values.

**Similar Orders for Past 60 days/Past 90 days/Lifetime:** This provides some data points regarding similar vehicles that have been sold on Droom in the respective duration. Low and High provide the Lowest and the Highest Values at which similar vehicles have been sold whereas Mean and Median indicate the average and median values.

**Component Health Check:** This provides a list of parts that are advised to be inspected every subsequent year based on their age. This would help you find out the parts needing maintenance/replacement.

#### Disclaimer



