

India's First & Only Algorithmic Pricing Engine for Used Automobiles

INDEPENDENT

UNBIASED

S DATA DRIVEN



<b>Sanjay Khann</b> sanjaykhanna1970.				<b>Order ID : 131094</b> 11 Mar 2019
EXCELLEN				nt condition is valued at <b>S. 95,940</b>
Royal Enfie	eld Bullet Electra 2013 350C	c	Vehicle Price	in All Conditions
				FAIR Rs.86,365 - Rs.91,708
				GOOD Rs.87,694 - Rs.93,118
	<b>A</b> 12,435 🗳 2013			VERY GOOD Rs.89,023 - Rs.94,529
Vehicle De	tails		Advanced Eva	aluation Conditions
Make	Royal Enfield		EXCELLENT	
Model	Bullet Electra		Body And Frame, Brakes, Electrical,Engine,Suspension,Transmission,Wheel And Tyres	
Year	2013			
Trim	350 CC			
KM Driven	12,435 kms			
City	Delhi			
Owner	One			

## Disclaimer

Accident

Color

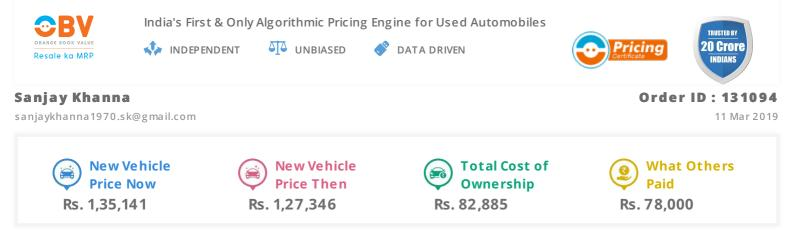
The Orange Book Value or any pricing or valuation mentioned in the report is an indicative pricing, generated based on proprietary patented methodology of Droom and/ or its affiliates/partners/subsidiaries. The actual price of the vehicle/ mobile device may vary based on actual condition of the vehicle/ mobile device and several other parameters. Droom cannot be held responsible for any losses incurred or liabilities arising by the party relying on this report.



None

None





Next 3 Year Depreciation of Vehicle						
Estimated Buying Price From Dealer		Estimated Selling Price To Dealer				
2020	Rs.87,588	2020	Rs.78,827			
2021	Rs.86,185	2021	Rs.77,566			
2022	Rs.83,867	2022	<b>Rs.75,479</b>			

## Disclaimer







DATA DRIVEN



Order ID: 131094

11 Mar 2019

#### Sanjay Khanna

sanjaykhanna1970.sk@gmail.com




# Similar Listings for Past 90 Days



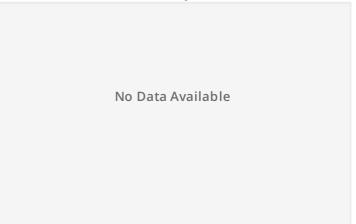
## Similar Listings for Lifetime



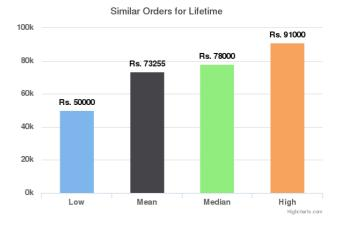
### Similar Orders for Past 60 Days



## Similar Orders for Past 90 Days



#### Similar Orders for Lifetime



## Disclaimer







India's First & Only Algorithmic Pricing Engine for Used Automobiles

DATA DRIVEN



sanjaykhanna1970.sk@gmail.com

Order ID : 131094

11 Mar 2019

## **Component Health Check**

A vehicle undergoes enormous wear and tear with time. It is often imperative to inspect and replace parts of the vehicle on a timely basis to keep it in prime condition. These aspects often go unnoticed and become real pain points with time. Use the Component Health Check for maintaining your vehicle components without any hassles. It would provide the list of parts to be inspected every subsequent year based on their age to help you find out the parts needing replacement.



#### Disclaimer





DATA DRIVEN



### Sanjay Khanna

sanjaykhanna1970.sk@gmail.com

Order ID : 131094

11 Mar 2019

## Glossary

New Vehicle Price Now: This provides the current On-Road Price of a new vehicle of the same Make-Model-Trim

**New Vehicle Price Then:** This provides the On-Road Price of the vehicle at the time it was purchased in brand new condition.

**Total Cost of Ownership:** This provides the total cost of owning this vehicle which includes the cost of running this vehicle and its maintenance cost over the next 5 years

**What Others Paid:** This provides an estimated value of the price paid by others for a similar used vehicle. However, the final valuation provided might vary based on the city, condition of the car and many other factors.

**Next 3 Year Depreciation of the Vehicle:** This provides an estimated price that your used vehicle would fetch or an estimated price that you would have to pay for a similar vehicle over the next 3 years.

**Similar Listings for Past 60 days/Past 90 days/Lifetime:** This provides some data points regarding similar vehicles that have been listed on Droom in the respective duration. Low and High provide the Lowest and the Highest Values Quoted for similar vehicles whereas Mean and Median indicate the average and median values.

**Similar Orders for Past 60 days/Past 90 days/Lifetime:** This provides some data points regarding similar vehicles that have been sold on Droom in the respective duration. Low and High provide the Lowest and the Highest Values at which similar vehicles have been sold whereas Mean and Median indicate the average and median values.

**Component Health Check:** This provides a list of parts that are advised to be inspected every subsequent year based on their age. This would help you find out the parts needing maintenance/replacement.

## Disclaimer

