

India's First & Only Algorithmic Pricing Engine for Used Automobiles

INDEPENDENT

OATA DRIVEN



#### umesh vora

jitenwora8@gmail.com

Order ID : 131697

13 Mar 2019



Automobile from dealer in good condition is valued at **Rs. 18,48,106 - Rs. 19,62,422** 

Toyota Fortuner 2015 3.0 4X2 MT	Vehicle Price in All Conditions	
	FAIR Rs.18,01,903 - Rs.19,13,361	
	VERY GOOD Rs.18,94,309 - Rs.20,11,482	
<b>A</b> 44,000 <b>D</b> 2015	EXCELLENT Rs.19,40,511 - Rs.20,60,543	
Vehicle Details	Advanced Evaluation Conditions	
Make Toyota	GOOD	

Transmission, Suspension, Steering, Frame, Engine, Electrical, Car Interior, Car Exterior, Brakes, AC

### Disclaimer

Model

Year

Trim

City

Owner

Accident

Color

**KM** Driven

Fortuner

3.0 4X2 MT

44,000 kms

Mumbai

One

None

None

2015





	et & Only Algorithmic Pricing E	DATA DRIVEN	Cortification
nwora8@gmail.com			Order ID : 1316 13 Mar 2
New Vehicle Price Now Rs. 29,42,452	New Vehicle Price Then Rs. 28,84,757	Total Cost of Ownership Rs. 16,20,069	What Others Paid Rs. 17,40,000
Next 3 Year Depreciatio	n of Vehicle		
Estimated Buying Price From Dealer		Estimated Selling Price To Dealer	

2020

2021

2022

Rs.16,62,429

Rs.15,06,916

Rs.13,85,169

### Disclaimer

2020

2021

2022

The Orange Book Value or any pricing or valuation mentioned in the report is an indicative pricing, generated based on proprietary patented methodology of Droom and/ or its affiliates/partners/subsidiaries. The actual price of the vehicle/ mobile device may vary based on actual condition of the vehicle/ mobile device and several other parameters. Droom cannot be held responsible for any losses incurred or liabilities arising by the party relying on this report.





Rs.14,96,260

Rs.13,56,291

Rs.12,46,714



ND EP END ENT

🔗 DATA DRIVEN

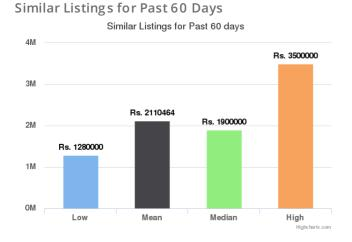


#### umesh vora

jitenwora8@gmail.com

Order ID : 131697

13 Mar 2019



### Similar Listings for Past 90 Days

Similar Listings for Past 90 days



# Similar Listings for Lifetime

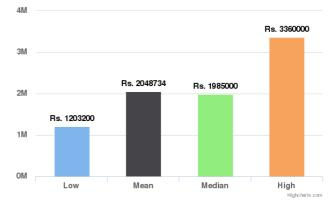


Similar Orders for Past 60 days 4M Similar Orders for Past 60 days Rs. 3360000 3M Comparison Rs. 2041787 Rs. 2000000 Rs. 1203200 1M Low Mean Median High

### Similar Orders for Past 90 Days

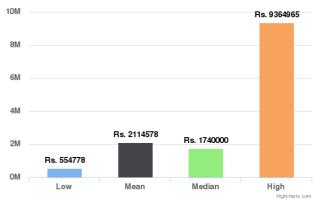
Similar Orders for Past 60 Days

Similar Orders for Past 90 days



## Similar Orders for Lifetime

Similar Orders for Lifetime



## Disclaimer





India's First & Only Algorithmic Pricing Engine for Used Automobiles

S DATA DRIVEN



Order ID : 131697

13 Mar 2019

# **Component Health Check**

A vehicle undergoes enormous wear and tear with time. It is often imperative to inspect and replace parts of the vehicle on a timely basis to keep it in prime condition. These aspects often go unnoticed and become real pain points with time. Use the Component Health Check for maintaining your vehicle components without any hassles. It would provide the list of parts to be inspected every subsequent year based on their age to help you find out the parts needing replacement.



### Disclaimer





DATA DRIVEN



umesh vora

jitenwora8@gmail.com

Order ID : 131697

13 Mar 2019

### Glossary

New Vehicle Price Now: This provides the current On-Road Price of a new vehicle of the same Make-Model-Trim

**New Vehicle Price Then:** This provides the On-Road Price of the vehicle at the time it was purchased in brand new condition.

**Total Cost of Ownership:** This provides the total cost of owning this vehicle which includes the cost of running this vehicle and its maintenance cost over the next 5 years

**What Others Paid:** This provides an estimated value of the price paid by others for a similar used vehicle. However, the final valuation provided might vary based on the city, condition of the car and many other factors.

**Next 3 Year Depreciation of the Vehicle:** This provides an estimated price that your used vehicle would fetch or an estimated price that you would have to pay for a similar vehicle over the next 3 years.

**Similar Listings for Past 60 days/Past 90 days/Lifetime:** This provides some data points regarding similar vehicles that have been listed on Droom in the respective duration. Low and High provide the Lowest and the Highest Values Quoted for similar vehicles whereas Mean and Median indicate the average and median values.

**Similar Orders for Past 60 days/Past 90 days/Lifetime:** This provides some data points regarding similar vehicles that have been sold on Droom in the respective duration. Low and High provide the Lowest and the Highest Values at which similar vehicles have been sold whereas Mean and Median indicate the average and median values.

**Component Health Check:** This provides a list of parts that are advised to be inspected every subsequent year based on their age. This would help you find out the parts needing maintenance/replacement.

### Disclaimer



