

India's First & Only Algorithmic Pricing Engine for Used Automobiles

INDEPENDENT

IT UNBIASED

DATA DRIVEN



Order ID: 132972 **Vikas Arora** sidmotors@gmail.com 20 Mar 2019 Automobile from dealer in good condition is valued at Rs. 14,34,840 - Rs. 15,23,593 Mahindra Xuv500 2018 W9 1.99 **Vehicle Price in All Conditions** FAIR Rs.13,98,969 - Rs.14,85,504 VERY GOOD Rs.14,70,711 - Rs.15,61,683 EXCELLENT Rs.15,06,582 - Rs.15,99,773 **A** 18.000 2018 **Vehicle Details Advanced Evaluation Conditions** Make Mahindra GOOD Transmission, Suspension, Steering, Frame, Engine, Model Xuv500 Electrical, Car Interior, Car Exterior, Brakes, AC Year 2018 Trim W9 1.99 18,000 kms **KM** Driven

Disclaimer

City

Owner

Accident

Color

The Orange Book Value or any pricing or valuation mentioned in the report is an indicative pricing, generated based on proprietary patented methodology of Droom and/ or its affiliates/partners/subsidiaries. The actual price of the vehicle/ mobile device may vary based on actual condition of the vehicle/ mobile device and several other parameters. Droom cannot be held responsible for any losses incurred or liabilities arising by the party relying on this report.



Delhi

One

None

None



ORANGE BOOK VALUE Resale ka MRP	India's First & Or		g Engine for Used Automobiles	Carchicata
Vikas Arora sidmotors@gmail.com	1			Order ID : 132972 20 Mar 2019
New V Price N NA		New Vehicle Price Then Rs. 18,17,861	Total Cost of Ownership NA	What Others Paid Rs. 19,72,122

Next 3 Year Depreciation of Vehicle **Estimated Buying Price From Dealer Estimated Selling Price To Dealer** 2020 2020 Rs.12,09,910 Rs.10,88,930 2021 2021 Rs.10,57,923 Rs.9,52,140 2022 2022 Rs.9,63,735 Rs.8,67,370

Disclaimer







IND EP END ENT

UNBIASED 🔗 DATA DRIVEN

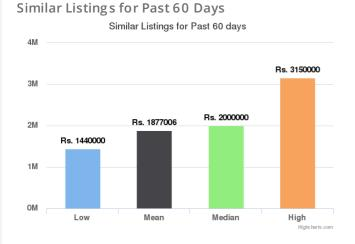


Vikas Arora

sidmotors@gmail.com

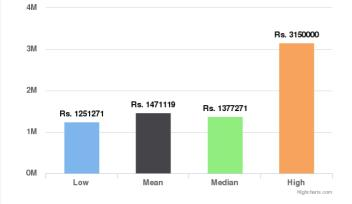
Order ID : 132972

20 Mar 2019



Similar Listings for Past 90 Days

Similar Listings for Past 90 days



Similar Listings for Lifetime

Similar Listings for Lifetime

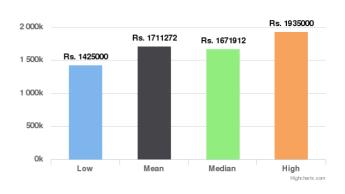


Similar Orders for Past 60 Days Similar Orders for Past 60 days 2 000k Rs. 1886000 Rs. 1900000 1 500k Rs. 1425000 1 000k 500k Low Mean Median High Highclarts.com

Similar Orders for Past 90 Days

2 500k

Similar Orders for Past 90 days



Similar Orders for Lifetime

Similar Orders for Lifetime



Disclaimer





India's First & Only Algorithmic Pricing Engine for Used Automobiles

💣 DATA DRIVEN



Order ID : 132972

20 Mar 2019

Component Health Check

A vehicle undergoes enormous wear and tear with time. It is often imperative to inspect and replace parts of the vehicle on a timely basis to keep it in prime condition. These aspects often go unnoticed and become real pain points with time. Use the Component Health Check for maintaining your vehicle components without any hassles. It would provide the list of parts to be inspected every subsequent year based on their age to help you find out the parts needing replacement.



Disclaimer





DATA DRIVEN



Vikas Arora

sidmotors@gmail.com

Order ID : 132972

20 Mar 2019

Glossary

New Vehicle Price Now: This provides the current On-Road Price of a new vehicle of the same Make-Model-Trim

New Vehicle Price Then: This provides the On-Road Price of the vehicle at the time it was purchased in brand new condition.

Total Cost of Ownership: This provides the total cost of owning this vehicle which includes the cost of running this vehicle and its maintenance cost over the next 5 years

What Others Paid: This provides an estimated value of the price paid by others for a similar used vehicle. However, the final valuation provided might vary based on the city, condition of the car and many other factors.

Next 3 Year Depreciation of the Vehicle: This provides an estimated price that your used vehicle would fetch or an estimated price that you would have to pay for a similar vehicle over the next 3 years.

Similar Listings for Past 60 days/Past 90 days/Lifetime: This provides some data points regarding similar vehicles that have been listed on Droom in the respective duration. Low and High provide the Lowest and the Highest Values Quoted for similar vehicles whereas Mean and Median indicate the average and median values.

Similar Orders for Past 60 days/Past 90 days/Lifetime: This provides some data points regarding similar vehicles that have been sold on Droom in the respective duration. Low and High provide the Lowest and the Highest Values at which similar vehicles have been sold whereas Mean and Median indicate the average and median values.

Component Health Check: This provides a list of parts that are advised to be inspected every subsequent year based on their age. This would help you find out the parts needing maintenance/replacement.

Disclaimer

