

India's First & Only Algorithmic Pricing Engine for Used Automobiles

INDEPENDENT

T UNBIASED

DATA DRIVEN



GOOD		N3. 0,	07,567 - Rs. 8	,37,320
Tata Nexo	n 2018 REVOT ORQ XT	Vehicle Price in All Conditions		
			FAI Rs.7	87,378 - Rs.8,36,082
		0		good 27,757 - Rs.8,78,958
			EXCE	LLENT
	A 24,867 🛱 2018			,47,946 - Rs.9,00,396
Vehicle De				,47,946 - Rs.9,00,396
			Rs.8 Advanced Evaluatio	,47,946 - Rs.9,00,396 n Conditions
Vehicle De	etails		Rs.8 Rs.8 Advanced Evaluatio	A7,946 - Rs.9,00,396 n Conditions on, Steering, Frame, Engine,
Vehicle De Make	etails Tata		Rs.8 Advanced Evaluatio	A7,946 - Rs.9,00,396 n Conditions on, Steering, Frame, Engine,
<mark>Vehicle De</mark> Make Model	tails Tata Nexon		Rs.8 Rs.8 Advanced Evaluatio	,47,946 - Rs.9,00,396 n Conditions on, Steering, Frame, Engine,
<mark>Vehicle De</mark> Make Model Year Trim	Tata Tata Nexon 2018 REVOTORQ XT		Rs.8 Rs.8 Advanced Evaluatio	, 47,946 - Rs.9,00,396 n Conditions on, Steering, Frame, Engine
<mark>Vehicle De</mark> Make Model Year	Tata Nexon 2018		Rs.8 Rs.8 Advanced Evaluatio	,47,946 - Rs.9,00,396 n Conditions on, Steering, Frame, Engine,

Disclaimer

Color

The Orange Book Value or any pricing or valuation mentioned in the report is an indicative pricing, generated based on proprietary patented methodology of Droom and/ or its affiliates/partners/subsidiaries. The actual price of the vehicle/ mobile device may vary based on actual condition of the vehicle/ mobile device and several other parameters. Droom cannot be held responsible for any losses incurred or liabilities arising by the party relying on this report.



None



ORANGE BOOK VALUE Resale ka MRP	India's First &		Engine for Used Automobiles	Cartificate	20 Crore Indians
aurabh kaira aurabh_kaira22@yah	noo.co.in			Order	ID: 134065 27 Mar 2019
New V Price I NA	'e hicle No w	New Vehicle Price Then Rs. 9,67,993	Total Cost of Ownership NA	What Paid Rs. 7,00,0	Others

Next 3 Year Depreciation of Vehicle **Estimated Selling Price To Dealer Estimated Buying Price From Dealer** 2020 2020 Rs.7,17,525 Rs.6,45,776 2021 2021 Rs.6,25,789 Rs.5,63,213 2022 2022 Rs.5,69,298 Rs.5,12,371

Disclaimer







UNBIASED 🔗 DATA DRIVEN

400k

200k

0k



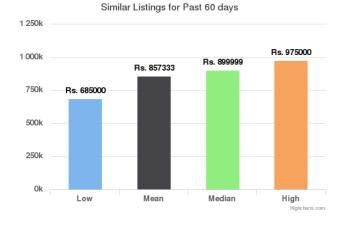
Order ID: 134065

27 Mar 2019

saurabh kalra

saurabh_kalra22@yahoo.co.in

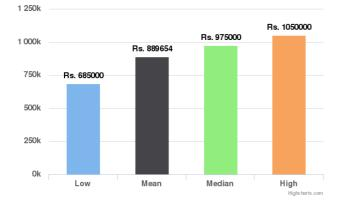




Similar Listings for Past 90 Days

Similar Listings for Past 60 Days

Similar Listings for Past 90 days



Similar Listings for Lifetime

Similar Listings for Lifetime



1 000k Rs. 855000 800k Rs. 642750 Rs. 642750 Rs. 642750 Rs. 642750

Similar Orders for Past 90 Days

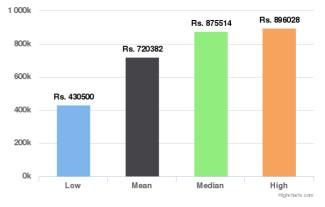
Low

Similar Orders for Past 90 days

Median

High

Mean



Similar Orders for Lifetime

Similar Orders for Lifetime



Disclaimer





India's First & Only Algorithmic Pricing Engine for Used Automobiles

💣 DATA DRIVEN



saurabh kalra

saurabh_kalra22@yahoo.co.in

Order ID: 134065

27 Mar 2019

Component Health Check

A vehicle undergoes enormous wear and tear with time. It is often imperative to inspect and replace parts of the vehicle on a timely basis to keep it in prime condition. These aspects often go unnoticed and become real pain points with time. Use the Component Health Check for maintaining your vehicle components without any hassles. It would provide the list of parts to be inspected every subsequent year based on their age to help you find out the parts needing replacement.



Disclaimer





DATA DRIVEN



saurabh kalra

saurabh_kalra22@yahoo.co.in

Order ID : 134065

27 Mar 2019

Glossary

New Vehicle Price Now: This provides the current On-Road Price of a new vehicle of the same Make-Model-Trim

New Vehicle Price Then: This provides the On-Road Price of the vehicle at the time it was purchased in brand new condition.

Total Cost of Ownership: This provides the total cost of owning this vehicle which includes the cost of running this vehicle and its maintenance cost over the next 5 years

What Others Paid: This provides an estimated value of the price paid by others for a similar used vehicle. However, the final valuation provided might vary based on the city, condition of the car and many other factors.

Next 3 Year Depreciation of the Vehicle: This provides an estimated price that your used vehicle would fetch or an estimated price that you would have to pay for a similar vehicle over the next 3 years.

Similar Listings for Past 60 days/Past 90 days/Lifetime: This provides some data points regarding similar vehicles that have been listed on Droom in the respective duration. Low and High provide the Lowest and the Highest Values Quoted for similar vehicles whereas Mean and Median indicate the average and median values.

Similar Orders for Past 60 days/Past 90 days/Lifetime: This provides some data points regarding similar vehicles that have been sold on Droom in the respective duration. Low and High provide the Lowest and the Highest Values at which similar vehicles have been sold whereas Mean and Median indicate the average and median values.

Component Health Check: This provides a list of parts that are advised to be inspected every subsequent year based on their age. This would help you find out the parts needing maintenance/replacement.

Disclaimer



