

India's First & Only Algorithmic Pricing Engine for Used Automobiles

INDEPENDENT

DATA DRIVEN



r <b>minder si</b> arbazar321@rec	-	Order ID: 135 30 Mar		
GOOD		bile from dealer in good condition is valued at 5. 78,135 - Rs. 82,968		
Hyundai A	ccent 2005 CRDI	Vehicle Price in All Conditions		
Au		FAIR Rs.76,182 - Rs.80,894		
		VERY GOOD Rs.80,089 - Rs.85,043		
ļ	1,56,000 🛱 2005	EXCELLENT Rs.82,042 - Rs.87,117		
Vehicle De				
		Rs.82,042 - Rs.87,117		
Vehicle De	etails	Rs.82,042 - Rs.87,117 Advanced Evaluation Conditions GOOD Transmission, Suspension, Steering, Frame, Engine,		
Vehicle De Make	t <mark>ails</mark> Hyundai	Rs.82,042 - Rs.87,117   Advanced Evaluation Conditions		
Vehicle De Make Model	e <mark>tails</mark> Hyundai Accent	Rs.82,042 - Rs.87,117 Advanced Evaluation Conditions GOOD Transmission, Suspension, Steering, Frame, Engine,		
Vehicle De Make Model Year	tails Hyundai Accent 2005	Rs.82,042 - Rs.87,117 Advanced Evaluation Conditions GOOD Transmission, Suspension, Steering, Frame, Engine,		
Vehicle De Make Model Year Trim	etails Hyundai Accent 2005 CRDI	Rs.82,042 - Rs.87,117 Advanced Evaluation Conditions GOOD Transmission, Suspension, Steering, Frame, Engine,		
Vehicle De Make Model Year Trim KM Driven	etails Hyundai Accent 2005 CRDI 1,56,000 kms	Rs.82,042 - Rs.87,117 Advanced Evaluation Conditions GOOD Transmission, Suspension, Steering, Frame, Engine,		

## Disclaimer

Color

The Orange Book Value or any pricing or valuation mentioned in the report is an indicative pricing, generated based on proprietary patented methodology of Droom and/ or its affiliates/partners/subsidiaries. The actual price of the vehicle/ mobile device may vary based on actual condition of the vehicle/ mobile device and several other parameters. Droom cannot be held responsible for any losses incurred or liabilities arising by the party relying on this report.



None



			INDIANS
<b>g h</b> fma il.com			Order ID: 13557 30 Mar 201
ehicle Now	New Vehicle Price Then	Total Cost of Ownership	What Others Paid
	Rs. 8,11,082	Rs. 3,70,513	Rs. 1,20,000
	ehicle	ehicle low New Vehicle Price Then	ehicle Now Price Then Total Cost of Ownership

2020

2021

2022

Rs.80,350

Rs.79,826

Rs.79,230

Rs.89,279

Rs.88,697

Rs.88,035

#### Disclaimer

2020

2021

2022







INDEPENDENT

UNBIASED 🔗 DATA DRIVEN

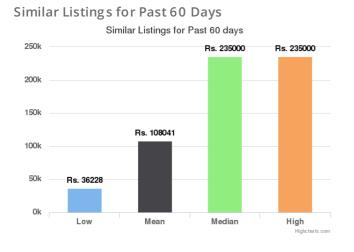


## Gurminder singh

abcarbazar321@rediffmail.com

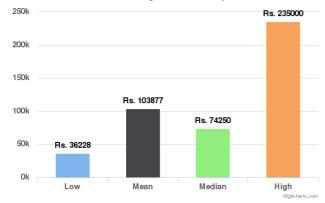
Order ID : 135570

30 Mar 2019



#### Similar Listings for Past 90 Days

Similar Listings for Past 90 days



# Similar Listings for Lifetime

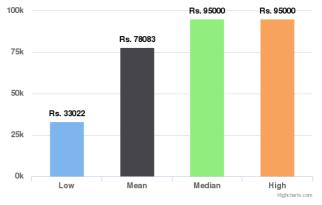
Similar Listings for Lifetime





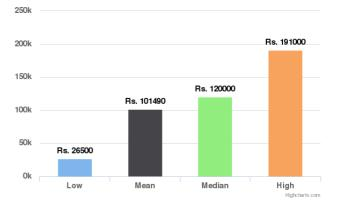
# Similar Orders for Past 90 Days

Similar Orders for Past 90 days



# Similar Orders for Lifetime

Similar Orders for Lifetime



# Disclaimer





India's First & Only Algorithmic Pricing Engine for Used Automobiles

S DATA DRIVEN



#### Gurminder singh

a b c a r b a z a r 32 1 @ r e d iffma il.c o m

Order ID : 135570

30 Mar 2019

# **Component Health Check**

A vehicle undergoes enormous wear and tear with time. It is often imperative to inspect and replace parts of the vehicle on a timely basis to keep it in prime condition. These aspects often go unnoticed and become real pain points with time. Use the Component Health Check for maintaining your vehicle components without any hassles. It would provide the list of parts to be inspected every subsequent year based on their age to help you find out the parts needing replacement.



## Disclaimer





DATA DRIVEN



Gurminder singh

abcarbazar321@rediffmail.com

Order ID : 135570

30 Mar 2019

## Glossary

New Vehicle Price Now: This provides the current On-Road Price of a new vehicle of the same Make-Model-Trim

**New Vehicle Price Then:** This provides the On-Road Price of the vehicle at the time it was purchased in brand new condition.

**Total Cost of Ownership:** This provides the total cost of owning this vehicle which includes the cost of running this vehicle and its maintenance cost over the next 5 years

**What Others Paid:** This provides an estimated value of the price paid by others for a similar used vehicle. However, the final valuation provided might vary based on the city, condition of the car and many other factors.

**Next 3 Year Depreciation of the Vehicle:** This provides an estimated price that your used vehicle would fetch or an estimated price that you would have to pay for a similar vehicle over the next 3 years.

**Similar Listings for Past 60 days/Past 90 days/Lifetime:** This provides some data points regarding similar vehicles that have been listed on Droom in the respective duration. Low and High provide the Lowest and the Highest Values Quoted for similar vehicles whereas Mean and Median indicate the average and median values.

**Similar Orders for Past 60 days/Past 90 days/Lifetime:** This provides some data points regarding similar vehicles that have been sold on Droom in the respective duration. Low and High provide the Lowest and the Highest Values at which similar vehicles have been sold whereas Mean and Median indicate the average and median values.

**Component Health Check:** This provides a list of parts that are advised to be inspected every subsequent year based on their age. This would help you find out the parts needing maintenance/replacement.

## Disclaimer

