

India's First & Only Algorithmic Pricing Engine for Used Automobiles

S DATA DRIVEN

independent

Cartificate

5.1.d	om	02 Ap
60.00		from dealer in good condition is valued at 79,016 - Rs. 8,27,203
Hyundai C	reta 2015 1.6 SX DIESEL	Vehicle Price in All Conditions
		FAIR Rs.7,59,541 - Rs.8,06,522
		VERY GOOD Rs.7,98,491 - Rs.8,47,883
		EXCELLENT Rs.8,17,967 - Rs.8,68,563
	<b>A</b> 83,000 🛱 2015	
Vehicle De		Advanced Evaluation Conditions
Vehicle De		Advanced Evaluation Conditions
<b>Vehicle De</b> Make	tails	GOOD Transmission, Suspension, Steering, Frame, Engine,
<b>Vehicle De</b> Make Model	t <mark>ails</mark> Hyundai	GOOD
<mark>Vehicle De</mark> Make Model Year	t <mark>ails</mark> Hyundai Creta	GOOD Transmission, Suspension, Steering, Frame, Engine,
	tails Hyundai Creta 2015	GOOD Transmission, Suspension, Steering, Frame, Engine,
<mark>Vehicle De</mark> Make Model Year Trim	tails Hyundai Creta 2015 1.6 SX DIESEL	GOOD Transmission, Suspension, Steering, Frame, Engine,
Vehicle De Make Model Year Trim KM Driven	tails Hyundai Creta 2015 1.6 SX DIESEL 83,000 kms	GOOD Transmission, Suspension, Steering, Frame, Engine,

### Disclaimer

Color

The Orange Book Value or any pricing or valuation mentioned in the report is an indicative pricing, generated based on proprietary patented methodology of Droom and/ or its affiliates/partners/subsidiaries. The actual price of the vehicle/ mobile device may vary based on actual condition of the vehicle/ mobile device and several other parameters. Droom cannot be held responsible for any losses incurred or liabilities arising by the party relying on this report.



None





India's First & Only Algorithmic Pricing Engine for Used Automobiles



DATA DRIVEN



RAKESH A			Order ID : 137764
mak.shariff@gmail.com			02 Apr 2019
New Vehicle	New Vehicle	Total Cost of	What Others
Price Now	Price Then	Ownership	Paid
Rs. 14,23,774	Rs. 13,62,463	NA	Rs. 10,58,000

Estimated Buying Price From Dealer		Estimated Selling Price To Dealer	
2020	Rs.7,03,176	2020	Rs.6,32,845
021	Rs.6,26,739	2021	Rs.5,64,053
022	Rs.5,64,981	2022	Rs.5,08,472

# Disclaimer







independent

🗳 DATA DRIVEN



#### **RAKESH A**

ma k.sha riff@g ma il.com

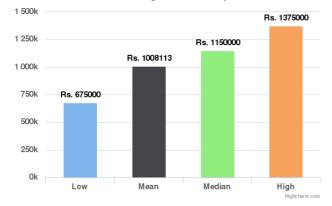
Order ID : 137764

02 Apr 2019



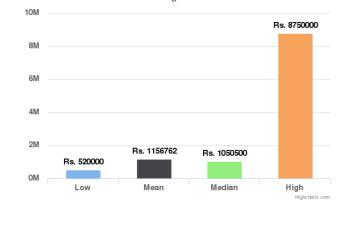
### Similar Listings for Past 90 Days

Similar Listings for Past 90 days



# Similar Listings for Lifetime

Similar Listings for Lifetime

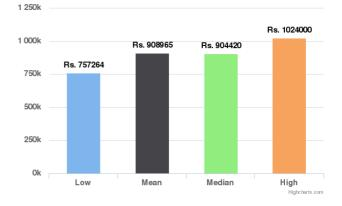


#### Similar Orders for Past 60 Days Similar Orders for Past 60 days



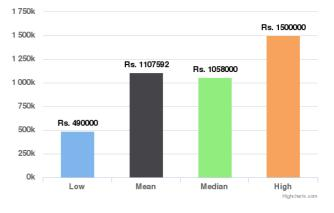
### Similar Orders for Past 90 Days

Similar Orders for Past 90 days



# Similar Orders for Lifetime

Similar Orders for Lifetime



# Disclaimer





India's First & Only Algorithmic Pricing Engine for Used Automobiles

INDEPENDENT

💣 DATA DRIVEN



Order ID : 137764

02 Apr 2019

# **Component Health Check**

A vehicle undergoes enormous wear and tear with time. It is often imperative to inspect and replace parts of the vehicle on a timely basis to keep it in prime condition. These aspects often go unnoticed and become real pain points with time. Use the Component Health Check for maintaining your vehicle components without any hassles. It would provide the list of parts to be inspected every subsequent year based on their age to help you find out the parts needing replacement.



### Disclaimer





DATA DRIVEN



RAKESH A

mak.shariff@gmail.com

Order ID : 137764

02 Apr 2019

### Glossary

New Vehicle Price Now: This provides the current On-Road Price of a new vehicle of the same Make-Model-Trim

**New Vehicle Price Then:** This provides the On-Road Price of the vehicle at the time it was purchased in brand new condition.

**Total Cost of Ownership:** This provides the total cost of owning this vehicle which includes the cost of running this vehicle and its maintenance cost over the next 5 years

**What Others Paid:** This provides an estimated value of the price paid by others for a similar used vehicle. However, the final valuation provided might vary based on the city, condition of the car and many other factors.

**Next 3 Year Depreciation of the Vehicle:** This provides an estimated price that your used vehicle would fetch or an estimated price that you would have to pay for a similar vehicle over the next 3 years.

**Similar Listings for Past 60 days/Past 90 days/Lifetime:** This provides some data points regarding similar vehicles that have been listed on Droom in the respective duration. Low and High provide the Lowest and the Highest Values Quoted for similar vehicles whereas Mean and Median indicate the average and median values.

**Similar Orders for Past 60 days/Past 90 days/Lifetime:** This provides some data points regarding similar vehicles that have been sold on Droom in the respective duration. Low and High provide the Lowest and the Highest Values at which similar vehicles have been sold whereas Mean and Median indicate the average and median values.

**Component Health Check:** This provides a list of parts that are advised to be inspected every subsequent year based on their age. This would help you find out the parts needing maintenance/replacement.

### Disclaimer

