

independent

T UNBIASED

DATA DRIVEN



VANITHA kthicar@gmai.cor	n	<b>Order ID : 1377</b> 02 Apr 2		
GOOD		Automobile from dealer in good condition is valued at Rs. 4,39,785 - Rs. 4,66,988		
Hyundai V	erna 2014 FLUIDIC 1.6 VTVT	Vehicle Price in All Conditions		
6	TO BD	FAIR Rs.4,28,791 - Rs.4,55,314		
		VERY GOOD Rs.4,50,780 - Rs.4,78,663		
	<b>A</b> 54,000 🛱 2014	EXCELLENT Rs.4,61,775 - Rs.4,90,338		
Vehicle De	tails	Advanced Evaluation Conditions		
Make	Hyundai	GOOD		
Model	Verna	Transmission, Suspension, Steering, Frame, Engine, Electrical, Car Interior, Car Exterior, Brakes, AC		
Year	2014	Electrical, car interior, car Exterior, brakes, Ac		
Trim	FLUIDIC 1.6 VT VT			
KM Driven	54,000 kms			
City	Chennai			
Owner	One			
Accident	None			
	News			

### Disclaimer

Color

The Orange Book Value or any pricing or valuation mentioned in the report is an indicative pricing, generated based on proprietary patented methodology of Droom and/ or its affiliates/partners/subsidiaries. The actual price of the vehicle/ mobile device may vary based on actual condition of the vehicle/ mobile device and several other parameters. Droom cannot be held responsible for any losses incurred or liabilities arising by the party relying on this report.



None



ORANGE BOOK VALUE Resale ka MRP	India's First	, , , , , , , , , , , , , , , , , , , ,	ngine for Used Automobiles	Certificate
<b>A VANITHA</b> sakthicar@gmai.com	1			<b>Order ID : 137798</b> 02 Apr 2019
New Price	Vehicle Now	New Vehicle Price Then	Total Cost of Ownership	What Others Paid
Rs. 9,68,	716	Rs. 9,20,241	NA	Rs. 7,91,850
Next 3 Year	Depreciatior	ofVehicle		
Estimated Buying Price From Dealer			Estimated Selling Price	To Dealer

2020

2021

2022

Rs.3,46,658

Rs.3,10,631

Rs.2,90,000

Rs.3,85,162

Rs.3,45,133

Rs.3,22,210

#### Disclaimer

2020

2021

2022







independent

💣 data driven

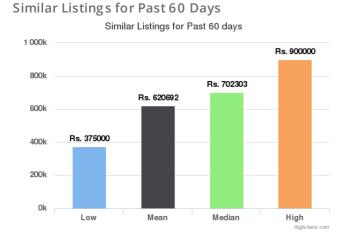


### A VANITHA

sakthicar@gmai.com

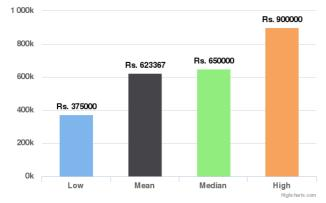
Order ID : 137798

02 Apr 2019



### Similar Listings for Past 90 Days

Similar Listings for Past 90 days

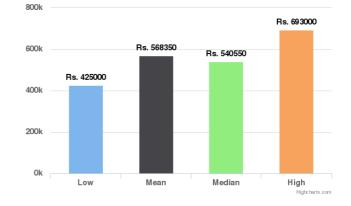


# Similar Listings for Lifetime

Similar Listings for Lifetime

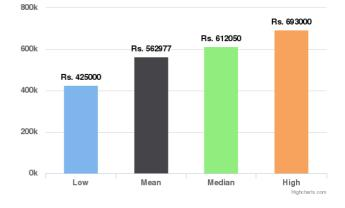


### Similar Orders for Past 60 Days Similar Orders for Past 60 days



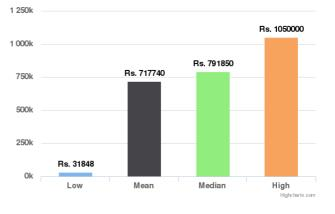
# Similar Orders for Past 90 Days

Similar Orders for Past 90 days



# Similar Orders for Lifetime

Similar Orders for Lifetime



# Disclaimer





NDEPENDENT

DATA DRIVEN



sakthicar@gmai.com

Order ID : 137798

02 Apr 2019

# **Component Health Check**

A vehicle undergoes enormous wear and tear with time. It is often imperative to inspect and replace parts of the vehicle on a timely basis to keep it in prime condition. These aspects often go unnoticed and become real pain points with time. Use the Component Health Check for maintaining your vehicle components without any hassles. It would provide the list of parts to be inspected every subsequent year based on their age to help you find out the parts needing replacement.



### Disclaimer





DATA DRIVEN



A VANITHA

sakthicar@gmai.com

Order ID : 137798

02 Apr 2019

## Glossary

New Vehicle Price Now: This provides the current On-Road Price of a new vehicle of the same Make-Model-Trim

**New Vehicle Price Then:** This provides the On-Road Price of the vehicle at the time it was purchased in brand new condition.

**Total Cost of Ownership:** This provides the total cost of owning this vehicle which includes the cost of running this vehicle and its maintenance cost over the next 5 years

**What Others Paid:** This provides an estimated value of the price paid by others for a similar used vehicle. However, the final valuation provided might vary based on the city, condition of the car and many other factors.

**Next 3 Year Depreciation of the Vehicle:** This provides an estimated price that your used vehicle would fetch or an estimated price that you would have to pay for a similar vehicle over the next 3 years.

**Similar Listings for Past 60 days/Past 90 days/Lifetime:** This provides some data points regarding similar vehicles that have been listed on Droom in the respective duration. Low and High provide the Lowest and the Highest Values Quoted for similar vehicles whereas Mean and Median indicate the average and median values.

**Similar Orders for Past 60 days/Past 90 days/Lifetime:** This provides some data points regarding similar vehicles that have been sold on Droom in the respective duration. Low and High provide the Lowest and the Highest Values at which similar vehicles have been sold whereas Mean and Median indicate the average and median values.

**Component Health Check:** This provides a list of parts that are advised to be inspected every subsequent year based on their age. This would help you find out the parts needing maintenance/replacement.

### Disclaimer

