

India's First & Only Algorithmic Pricing Engine for Used Automobiles

S DATA DRIVEN

independent 🤣

Certificate V United by 20 Crore INDIANS

<b>l soni</b> oni_09@gmail.com		<b>Order ID : 13</b> 03 A		
GOOD		Automobile from dealer in good condition is valued at Rs. 3,95,006 - Rs. 4,19,439		
Hyundai Xcent 2015 S 1.1 CRDI		Vehicle Price in All Conditions		
4		FAIR Rs.3,85,130 - Rs.4,08,953		
C		VERY GOOD Rs.4,04,881 - Rs.4,29,925		
	<b>A</b> 67,000 🛱 2015	EXCELLENT Rs.4,14,756 - Rs.4,40,411		
Vehicle De	tails	Advanced Evaluation Conditions		
Make	Hyundai	GOOD		
Model	Xcent	Transmission, Suspension, Steering, Frame, Engine, Electrical, Car Interior, Car Exterior, Brakes, AC		
Year	2015	Electrical, carinterior, car Exterior, Drakes, Ac		
Trim	S 1.1 CRDI			
KM Driven	67,000 kms			
City	Gurgaon			
Owner	One			
Accident	None			

# Disclaimer

Color

The Orange Book Value or any pricing or valuation mentioned in the report is an indicative pricing, generated based on proprietary patented methodology of Droom and/ or its affiliates/partners/subsidiaries. The actual price of the vehicle/ mobile device may vary based on actual condition of the vehicle/ mobile device and several other parameters. Droom cannot be held responsible for any losses incurred or liabilities arising by the party relying on this report.



None



CRANCE BOOK VALUE Resale ka MRP	India's First 8		ngine for Used Automobiles		TRUSTED BY 20 Crore Indians
<b>Anil soni</b> anilsoni_09@gmail.con	n			Orde	r ID : 137947 03 Apr 2019
New Ve Price N Rs. 7,84,8	low	New Vehicle Price Then Rs. 7,43,964	Total Cost of Ownership Rs. 5,47,115	What Paid Rs. 3,85,	: Others 000

Next 3 Year Depreciation of Vehicle					
Estimated Buying Price From Dealer		Estimated Selling Price To Dealer			
2020	Rs.3,66,792	2020	Rs.3,30,104		
2021	Rs.3,23,726	2021	Rs.2,91,346		
2022	Rs.2,88,356	2022	Rs.2,59,514		

# Disclaimer







independent

💣 DATA DRIVEN

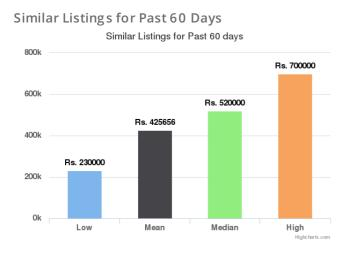


Order ID : 137947

03 Apr 2019

## Anil soni

anilsoni\_09@gmail.com



# Similar Listings for Past 90 Days

Similar Listings for Past 90 days

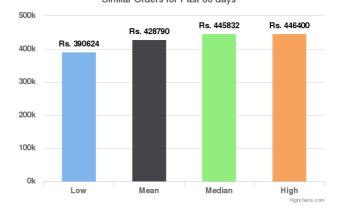


# Similar Listings for Lifetime

Similar Listings for Lifetime

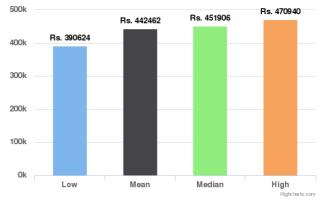


#### Similar Orders for Past 60 Days Similar Orders for Past 60 days



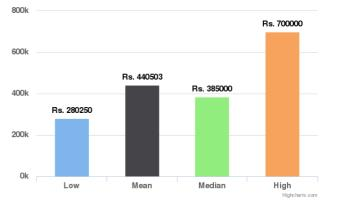
# Similar Orders for Past 90 Days

Similar Orders for Past 90 days



# Similar Orders for Lifetime

Similar Orders for Lifetime



# Disclaimer





India's First & Only Algorithmic Pricing Engine for Used Automobiles

🛺 UNBIASED 🛛 💣 DATA DRIVEN



Order ID : 137947

03 Apr 2019

# **Component Health Check**

A vehicle undergoes enormous wear and tear with time. It is often imperative to inspect and replace parts of the vehicle on a timely basis to keep it in prime condition. These aspects often go unnoticed and become real pain points with time. Use the Component Health Check for maintaining your vehicle components without any hassles. It would provide the list of parts to be inspected every subsequent year based on their age to help you find out the parts needing replacement.



# Disclaimer





DATA DRIVEN



Anil soni

anilsoni\_09@gmail.com

Order ID : 137947

03 Apr 2019

# Glossary

New Vehicle Price Now: This provides the current On-Road Price of a new vehicle of the same Make-Model-Trim

**New Vehicle Price Then:** This provides the On-Road Price of the vehicle at the time it was purchased in brand new condition.

**Total Cost of Ownership:** This provides the total cost of owning this vehicle which includes the cost of running this vehicle and its maintenance cost over the next 5 years

**What Others Paid:** This provides an estimated value of the price paid by others for a similar used vehicle. However, the final valuation provided might vary based on the city, condition of the car and many other factors.

**Next 3 Year Depreciation of the Vehicle:** This provides an estimated price that your used vehicle would fetch or an estimated price that you would have to pay for a similar vehicle over the next 3 years.

**Similar Listings for Past 60 days/Past 90 days/Lifetime:** This provides some data points regarding similar vehicles that have been listed on Droom in the respective duration. Low and High provide the Lowest and the Highest Values Quoted for similar vehicles whereas Mean and Median indicate the average and median values.

**Similar Orders for Past 60 days/Past 90 days/Lifetime:** This provides some data points regarding similar vehicles that have been sold on Droom in the respective duration. Low and High provide the Lowest and the Highest Values at which similar vehicles have been sold whereas Mean and Median indicate the average and median values.

**Component Health Check:** This provides a list of parts that are advised to be inspected every subsequent year based on their age. This would help you find out the parts needing maintenance/replacement.

### Disclaimer

