

India's First & Only Algorithmic Pricing Engine for Used Automobiles

independent

UNBIASED

S DATA DRIVEN



| K P Singh discoverycars@gma | il.com | Order ID : 138813 05 Apr 2019 | | | | |
|--|----------------------------|--|--|--|--|--|
| Automobile from dealer in good condition is valued at Rs. 10,40,520 - Rs. 11,04,882 | | | | | | |
| Mitsubishi | i Pajero Sport 2013 4X4 MT | Vehicle Price in All Conditions | | | | |
| | | FAIR Rs.10,14,507 - Rs.10,77,259 | | | | |
| | RAINE CONTRACTOR | VERY GOOD Rs.10,66,532 - Rs.11,32,504 | | | | |
| | 1,19,000 2013 | EXCELLENT Rs.10,92,545 - Rs.11,60,126 | | | | |
| Vehicle De | etails | Advanced Evaluation Conditions | | | | |
| Make | Mitsubishi | GOOD | | | | |
| Model | Pajero Sport | Transmission, Suspension, Steering, Frame, Engine, Electrical, Car Interior, Car Exterior, Brakes, AC | | | | |
| Year | 2013 | Liectrical, Cal Interior, Cal Exterior, Drakes, AC | | | | |
| Trim | 4X4 MT | | | | | |
| KM Driven | 1,19,000 kms | | | | | |
| City | Gurgaon | | | | | |
| Owner | One | | | | | |
| Accident | None | | | | | |
| | | | | | | |

Disclaimer

Color

The Orange Book Value or any pricing or valuation mentioned in the report is an indicative pricing, generated based on proprietary patented methodology of Droom and/ or its affiliates/partners/subsidiaries. The actual price of the vehicle/ mobile device may vary based on actual condition of the vehicle/ mobile device and several other parameters. Droom cannot be held responsible for any losses incurred or liabilities arising by the party relying on this report.



None



| CRANGE BOOK VALUE Resale ka MRP | India's First & Only | Algorithmic Pricing | g Engine for Used Automobiles | | TRUSTED BY 20 Crore INDIANS |
|--|----------------------|--|---|----------------------------|-----------------------------------|
| K P Singh discoverycars@gmail.co | m | | | Order | ID: 138813 05 Apr 2019 |
| New Vel Price No Rs. 31,72,6 | w | New Vehicle Price Then Rs. 28,33,204 | Total Cost of Ownership Rs. 15,06,975 | What Paid Rs. 14,00, | Others 000 |

| Next 3 Year Depreciation of Vehicle | | | | | | |
|-------------------------------------|--------------|-----------------------------------|-------------|--|--|--|
| Estimated Buying Price From Dealer | | Estimated Selling Price To Dealer | | | | |
| 2020 | Rs.10,64,548 | 2020 | Rs.9,58,132 | | | |
| 2021 | Rs.9,94,783 | 2021 | Rs.8,95,341 | | | |
| 2022 | Rs.8,93,833 | 2022 | Rs.8,04,482 | | | |

Disclaimer







DATA DRIVEN



Order ID: 138813

05 Apr 2019

K P Singh

discoverycars@gmail.com



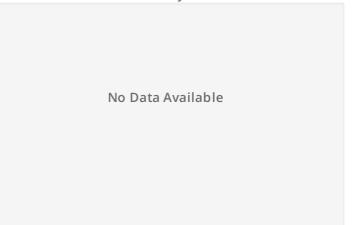
Similar Listings for Past 90 Days



Similar Listings for Lifetime

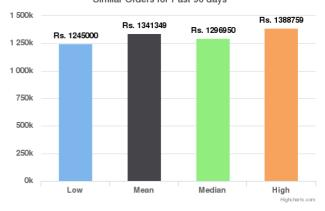
Similar Listings for Lifetime

Similar Orders for Past 60 Days



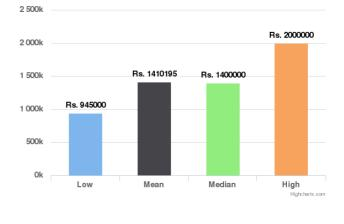
Similar Orders for Past 90 Days

Similar Orders for Past 90 days



Similar Orders for Lifetime

Similar Orders for Lifetime



Disclaimer







India's First & Only Algorithmic Pricing Engine for Used Automobiles

INDEPENDENT

🗳 DATA DRIVEN



Order ID : 138813

05 Apr 2019

Component Health Check

A vehicle undergoes enormous wear and tear with time. It is often imperative to inspect and replace parts of the vehicle on a timely basis to keep it in prime condition. These aspects often go unnoticed and become real pain points with time. Use the Component Health Check for maintaining your vehicle components without any hassles. It would provide the list of parts to be inspected every subsequent year based on their age to help you find out the parts needing replacement.



Disclaimer





S DATA DRIVEN



K P Singh

discoverycars@gmail.com

Order ID : 138813

05 Apr 2019

Glossary

New Vehicle Price Now: This provides the current On-Road Price of a new vehicle of the same Make-Model-Trim

New Vehicle Price Then: This provides the On-Road Price of the vehicle at the time it was purchased in brand new condition.

Total Cost of Ownership: This provides the total cost of owning this vehicle which includes the cost of running this vehicle and its maintenance cost over the next 5 years

What Others Paid: This provides an estimated value of the price paid by others for a similar used vehicle. However, the final valuation provided might vary based on the city, condition of the car and many other factors.

Next 3 Year Depreciation of the Vehicle: This provides an estimated price that your used vehicle would fetch or an estimated price that you would have to pay for a similar vehicle over the next 3 years.

Similar Listings for Past 60 days/Past 90 days/Lifetime: This provides some data points regarding similar vehicles that have been listed on Droom in the respective duration. Low and High provide the Lowest and the Highest Values Quoted for similar vehicles whereas Mean and Median indicate the average and median values.

Similar Orders for Past 60 days/Past 90 days/Lifetime: This provides some data points regarding similar vehicles that have been sold on Droom in the respective duration. Low and High provide the Lowest and the Highest Values at which similar vehicles have been sold whereas Mean and Median indicate the average and median values.

Component Health Check: This provides a list of parts that are advised to be inspected every subsequent year based on their age. This would help you find out the parts needing maintenance/replacement.

Disclaimer

