

India's First & Only Algorithmic Pricing Engine for Used Automobiles

INDEPENDENT

DATA DRIVEN



dharmendra yadav

dhamuyadav06@gmail.com

Order ID : 147115

15 Apr 2019



Make	Tata
Model	Manza
Year	2010
Trim	AURA PLUS QUADRAJET BS-III
KM Driven	80,000 kms
City	Ahmedabad
Owner	One
Accident	None
Color	None

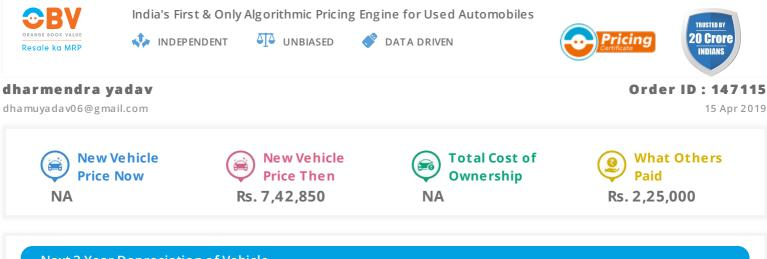
GOOD

Transmission, Suspension, Steering, Frame, Engine, Electrical, Car Interior, Car Exterior, Brakes, AC

Disclaimer







	epreciation of Vehicle g Price From Dealer	Estimated Selling Price To Dealer	
2020	Rs.1,47,651	2020	Rs.1,32,879
2021	Rs.1,40,169	2021	Rs.1,26,145
2022	Rs.1,32,652	2022	Rs.1,19,381

Disclaimer





ORANGE BOOK VALUE

DATA DRIVEN



Order ID : 147115

15 Apr 2019

dharmendra yadav

dhamuyadav06@gmail.com




Similar Listings for Past 90 Days



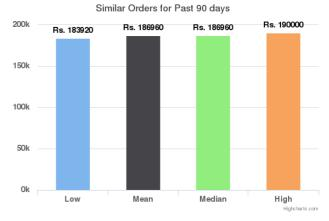
Similar Listings for Lifetime

Similar Listings for Lifetime 600k Rs. 480000 500k 400k 300k Rs. 229800 Rs. 213049 200k Bs. 80000 100k Ok Mean Median Low High

Similar Orders for Past 60 Days

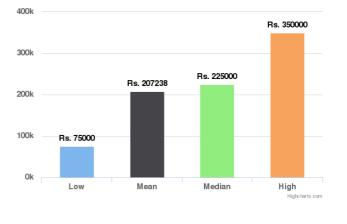


Similar Orders for Past 90 Days



Similar Orders for Lifetime

Similar Orders for Lifetime



Disclaimer







India's First & Only Algorithmic Pricing Engine for Used Automobiles

S DATA DRIVEN



dharmendra yadav

dhamuyadav06@gmail.com

Order ID : 147115

15 Apr 2019

Component Health Check

A vehicle undergoes enormous wear and tear with time. It is often imperative to inspect and replace parts of the vehicle on a timely basis to keep it in prime condition. These aspects often go unnoticed and become real pain points with time. Use the Component Health Check for maintaining your vehicle components without any hassles. It would provide the list of parts to be inspected every subsequent year based on their age to help you find out the parts needing replacement.



Disclaimer





DATA DRIVEN



dharmendra yadav dhamuyadav06@gmail.com Order ID : 147115

15 Apr 2019

Glossary

New Vehicle Price Now: This provides the current On-Road Price of a new vehicle of the same Make-Model-Trim

New Vehicle Price Then: This provides the On-Road Price of the vehicle at the time it was purchased in brand new condition.

Total Cost of Ownership: This provides the total cost of owning this vehicle which includes the cost of running this vehicle and its maintenance cost over the next 5 years

What Others Paid: This provides an estimated value of the price paid by others for a similar used vehicle. However, the final valuation provided might vary based on the city, condition of the car and many other factors.

Next 3 Year Depreciation of the Vehicle: This provides an estimated price that your used vehicle would fetch or an estimated price that you would have to pay for a similar vehicle over the next 3 years.

Similar Listings for Past 60 days/Past 90 days/Lifetime: This provides some data points regarding similar vehicles that have been listed on Droom in the respective duration. Low and High provide the Lowest and the Highest Values Quoted for similar vehicles whereas Mean and Median indicate the average and median values.

Similar Orders for Past 60 days/Past 90 days/Lifetime: This provides some data points regarding similar vehicles that have been sold on Droom in the respective duration. Low and High provide the Lowest and the Highest Values at which similar vehicles have been sold whereas Mean and Median indicate the average and median values.

Component Health Check: This provides a list of parts that are advised to be inspected every subsequent year based on their age. This would help you find out the parts needing maintenance/replacement.

Disclaimer

