

India's First & Only Algorithmic Pricing Engine for Used Automobiles

INDEPENDENT

UNBIASED

DATA DRIVEN



AMAR JEET SINGH

amarkohli07@gmail.com

Order ID : 147129

15 Apr 2019



Automobile from dealer in excellent condition is valued at **Rs. 25,58,876 - Rs. 27,17,157**

Toyota Fortuner 2017 3.0 4X2 AT	FAIR Rs.23,76,099 - Rs.25,23,074
	GOOD Rs.24,37,024 - Rs.25,87,768
A 21,000 2 2017	VERY GOOD Rs.24,97,950 - Rs.26,52,462
Vehicle Details	Advanced Evaluation Conditions

Make	Toyota
Model	Fortuner
Year	2017
Trim	3.0 4X2 AT
KM Driven	21,000 kms
City	Delhi
Owner	One
Accident	None
Color	None

EXCELLENT

Transmission, Suspension, Steering, Frame, Engine, Electrical, Car Interior, Car Exterior, Brakes, AC

Disclaimer







India's First & Only Algorithmic Pricing Engine for Used Automobiles



AMAR	JEET	SINGH
------	------	-------

amarkohli07@gmail.com







What Others Paid Rs. 30,72,000

Order ID : 147129

15 Apr 2019

Next 3 Year Depreciation of Vehicle				
Estimated Buying	Price From Dealer	Estimated Sellin	g Price To Dealer	
2020	Rs.20,86,539	2020	Rs.18,77,862	
2021	Rs.18,98,871	2021	Rs.17,08,963	
2022	Rs.17,38,865	2022	Rs.15,64,958	

S DATA DRIVEN

Disclaimer







NDEPENDENT

UNBIASED 🔗 DATA DRIVEN

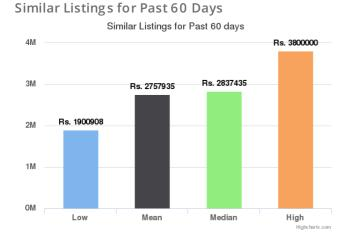


AMAR JEET SINGH

amarkohli07@gmail.com

Order ID : 147129

15 Apr 2019



Similar Listings for Past 90 Days

Similar Listings for Past 90 days



Similar Listings for Lifetime

Similar Listings for Lifetime



Similar Orders for Past 60 Days Similar Orders for Past 60 days 4M Similar Orders for Past 60 days 4M Rs. 3210000 3M Rs. 2568601 Rs. 2487953 4M Rs. 1692000 1M

Similar Orders for Past 90 Days

Low

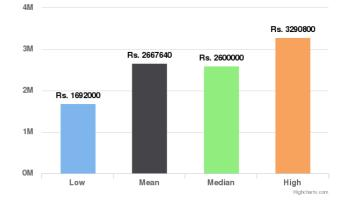
OM

Similar Orders for Past 90 days

Median

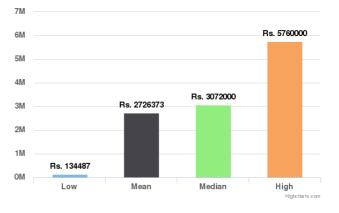
High

Mean



Similar Orders for Lifetime

Similar Orders for Lifetime



Disclaimer

The Orange Book Value or any pricing or valuation mentioned in the report is an indicative pricing, generated based on proprietary patented methodology of Droom and/ or its affiliates/partners/subsidiaries. The actual price of the vehicle/ mobile device may vary based on actual condition of the vehicle/ mobile device and several other parameters. Droom cannot be held responsible for any losses incurred or liabilities arising by the party relying on this report.



- a service by droom.in



India's First & Only Algorithmic Pricing Engine for Used Automobiles

💣 DATA DRIVEN



amarkohli07@gmail.com

Order ID : 147129

15 Apr 2019

Component Health Check

A vehicle undergoes enormous wear and tear with time. It is often imperative to inspect and replace parts of the vehicle on a timely basis to keep it in prime condition. These aspects often go unnoticed and become real pain points with time. Use the Component Health Check for maintaining your vehicle components without any hassles. It would provide the list of parts to be inspected every subsequent year based on their age to help you find out the parts needing replacement.



Disclaimer





DATA DRIVEN



a markohli07@gmail.com

Order ID : 147129

15 Apr 2019

Glossary

New Vehicle Price Now: This provides the current On-Road Price of a new vehicle of the same Make-Model-Trim

New Vehicle Price Then: This provides the On-Road Price of the vehicle at the time it was purchased in brand new condition.

Total Cost of Ownership: This provides the total cost of owning this vehicle which includes the cost of running this vehicle and its maintenance cost over the next 5 years

What Others Paid: This provides an estimated value of the price paid by others for a similar used vehicle. However, the final valuation provided might vary based on the city, condition of the car and many other factors.

Next 3 Year Depreciation of the Vehicle: This provides an estimated price that your used vehicle would fetch or an estimated price that you would have to pay for a similar vehicle over the next 3 years.

Similar Listings for Past 60 days/Past 90 days/Lifetime: This provides some data points regarding similar vehicles that have been listed on Droom in the respective duration. Low and High provide the Lowest and the Highest Values Quoted for similar vehicles whereas Mean and Median indicate the average and median values.

Similar Orders for Past 60 days/Past 90 days/Lifetime: This provides some data points regarding similar vehicles that have been sold on Droom in the respective duration. Low and High provide the Lowest and the Highest Values at which similar vehicles have been sold whereas Mean and Median indicate the average and median values.

Component Health Check: This provides a list of parts that are advised to be inspected every subsequent year based on their age. This would help you find out the parts needing maintenance/replacement.

Disclaimer

