

India's First & Only Algorithmic Pricing Engine for Used Automobiles

INDEPENDENT

UNBIASED

S DATA DRIVEN



ajesh kumar Gupta eraj8352@gmail.com		Order ID : 14 17 Ap	
GOOD		rom dealer in good condition is valued at 7,639 - Rs. 1,56,771	
Chevrolet	Spark 2012 LT 1.0	Vehicle Price in All Conditions	
		FAIR Rs.1,43,948 - Rs.1,52,852	
		VERY GOOD Rs.1,51,330 - Rs.1,60,690	
	A 78,000 🛱 2012	EXCELLENT Rs.1,55,021 - Rs.1,64,610	
1			
Vehicle De	etails	Advanced Evaluation Conditions	
	etails Chevrolet	Advanced Evaluation Conditions	
Vehicle De		GOOD Transmission, Suspension, Steering, Frame, Engine,	
Vehicle De Make	Chevrolet	GOOD	
Vehicle De Make Model	Chevrolet Spark	GOOD Transmission, Suspension, Steering, Frame, Engine,	
Vehicle De Make Model Year	Chevrolet Spark 2012	GOOD Transmission, Suspension, Steering, Frame, Engine,	
Vehicle De Make Model Year Trim	Chevrolet Spark 2012 LT 1.0	GOOD Transmission, Suspension, Steering, Frame, Engine,	

Disclaimer

Accident

Color

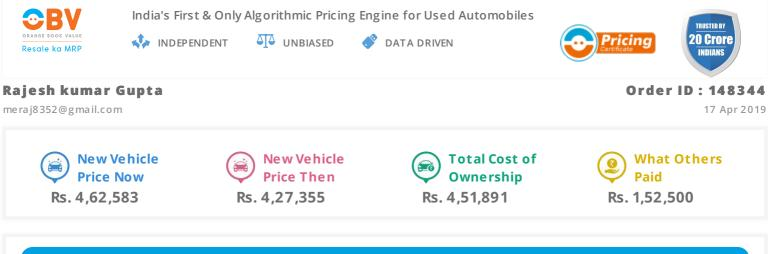
The Orange Book Value or any pricing or valuation mentioned in the report is an indicative pricing, generated based on proprietary patented methodology of Droom and/ or its affiliates/partners/subsidiaries. The actual price of the vehicle/ mobile device may vary based on actual condition of the vehicle/ mobile device and several other parameters. Droom cannot be held responsible for any losses incurred or liabilities arising by the party relying on this report.



None

None





Next 3 Year Depreciation of Vehicle					
Estimated Buying Price From Dealer		Estimated Selling Price To Dealer			
2020	Rs.1,28,588	2020	Rs.1,15,732		
2021	Rs.1,23,018	2021	Rs.1,10,718		
2022	Rs.1,08,012	2022	Rs.97,213		

Disclaimer







🗳 DATA DRIVEN



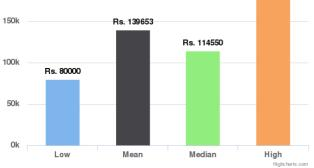
Order ID: 148344

17 Apr 2019

Rajesh kumar Gupta

me ra j8 352 @ g ma il.c o m

Similar Listings for Past 60 Days Similar Listings for Past 60 days 200k Rs. 185000 150k Rs. 139653



Similar Listings for Past 90 Days

Similar Listings for Past 90 days

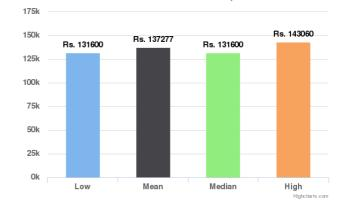


Similar Listings for Lifetime

Similar Listings for Lifetime

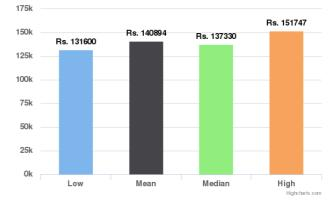


Similar Orders for Past 60 Days Similar Orders for Past 60 days



Similar Orders for Past 90 Days

Similar Orders for Past 90 days



Similar Orders for Lifetime

Similar Orders for Lifetime



Disclaimer





India's First & Only Algorithmic Pricing Engine for Used Automobiles

DATA DRIVEN



Rajesh kumar Gupta

me ra j8352@g ma il.c o m

Order ID : 148344

17 Apr 2019

Component Health Check

A vehicle undergoes enormous wear and tear with time. It is often imperative to inspect and replace parts of the vehicle on a timely basis to keep it in prime condition. These aspects often go unnoticed and become real pain points with time. Use the Component Health Check for maintaining your vehicle components without any hassles. It would provide the list of parts to be inspected every subsequent year based on their age to help you find out the parts needing replacement.



Disclaimer





S DATA DRIVEN



Rajesh kumar Gupta

me ra j8352@g ma il.com

Order ID : 148344

17 Apr 2019

Glossary

New Vehicle Price Now: This provides the current On-Road Price of a new vehicle of the same Make-Model-Trim

New Vehicle Price Then: This provides the On-Road Price of the vehicle at the time it was purchased in brand new condition.

Total Cost of Ownership: This provides the total cost of owning this vehicle which includes the cost of running this vehicle and its maintenance cost over the next 5 years

What Others Paid: This provides an estimated value of the price paid by others for a similar used vehicle. However, the final valuation provided might vary based on the city, condition of the car and many other factors.

Next 3 Year Depreciation of the Vehicle: This provides an estimated price that your used vehicle would fetch or an estimated price that you would have to pay for a similar vehicle over the next 3 years.

Similar Listings for Past 60 days/Past 90 days/Lifetime: This provides some data points regarding similar vehicles that have been listed on Droom in the respective duration. Low and High provide the Lowest and the Highest Values Quoted for similar vehicles whereas Mean and Median indicate the average and median values.

Similar Orders for Past 60 days/Past 90 days/Lifetime: This provides some data points regarding similar vehicles that have been sold on Droom in the respective duration. Low and High provide the Lowest and the Highest Values at which similar vehicles have been sold whereas Mean and Median indicate the average and median values.

Component Health Check: This provides a list of parts that are advised to be inspected every subsequent year based on their age. This would help you find out the parts needing maintenance/replacement.

Disclaimer



