

India's First & Only Algorithmic Pricing Engine for Used Automobiles

INDEPENDENT

UNBIASED

S DATA DRIVEN



pardeep Singh

deepjassar.singh7@gmail.com

Order ID : 148406

17 Apr 2019



Automobile from dealer in good condition is valued at

Rs. 18,13,295 - Rs. 19,25,458

Toyota Fortuner 2015 2.5 4X2 AT TRD SPORTIVO		Vehicle Price in All Conditions	
G		FAIR Rs.17,67,963 - Rs.18,77,322	
8		VERY GOOD Rs.18,58,628 - Rs.19,73,594	
		EXCELLENT Rs.19,03,960 - Rs.20,21,731	
	A 62,503 D 2015		
Vehicle De	tails	Advanced Evaluation Conditions	
Make	Toyota	GOOD	
Model	Fortuner	Transmission, Suspension, Steering, Frame, Engine, Electrical, Car Interior, Car Exterior, Brakes, AC	
Year	2015		
Trim	2.5 4X2 AT TRD SPORTIVO		
KM Driven	62,503 kms		
City	Ludhiana		
Owner	One		
Accident	None		

Disclaimer

Color

The Orange Book Value or any pricing or valuation mentioned in the report is an indicative pricing, generated based on proprietary patented methodology of Droom and/ or its affiliates/partners/subsidiaries. The actual price of the vehicle/ mobile device may vary based on actual condition of the vehicle/ mobile device and several other parameters. Droom cannot be held responsible for any losses incurred or liabilities arising by the party relying on this report.



None



ORANGE BOOK VALUE Resale ka MRP		UNBIASED	g Engine for Used Automobiles	Cortificate
ardeep Singl eepjassar.singh7@				Order ID : 148400 17 Apr 201
New Price	Now	New Vehicle Price Then Rs. 30,18,446	Total Cost of Ownership NA	What Others Paid Rs. 17,28,000

Next 3 Year Depreciation of Vehicle						
Estimated Buying Price From Dealer		Estimated Selling Price To Dealer				
2020	Rs.17,39,471	2020	Rs.15,65,602			
2021	Rs.15,76,750	2021	Rs.14,19,145			
2022	Rs.14,49,363	2022	Rs.13,04,491			

Disclaimer







INDEPENDENT

UNBIASED 🔗 DATA DRIVEN

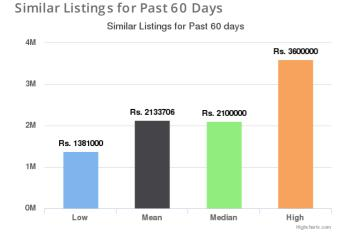


pardeep Singh

deepjassar.singh7@gmail.com

Order ID : 148406

17 Apr 2019

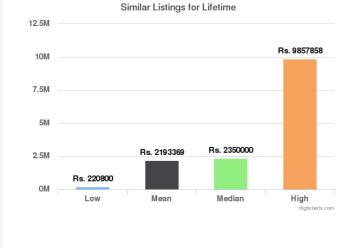


Similar Listings for Past 90 Days

Similar Listings for Past 90 days



Similar Listings for Lifetime

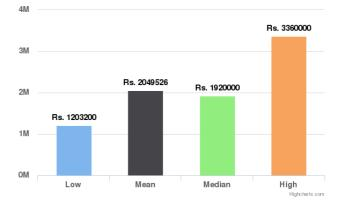


Similar Orders for Past 60 days 3 500k Rs. 2880000 3 000k 2 500k Rs. 2005568 Rs. 1995000 2 000k 1 500k Rs. 1203200 1 000k 500k 0k Low Mean Median High

Similar Orders for Past 90 Days

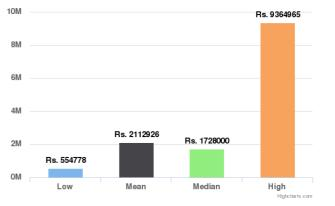
Similar Orders for Past 60 Days

Similar Orders for Past 90 days



Similar Orders for Lifetime

Similar Orders for Lifetime



Disclaimer





India's First & Only Algorithmic Pricing Engine for Used Automobiles

DATA DRIVEN



deepjassar.singh7@gmail.com

Order ID : 148406

17 Apr 2019

Component Health Check

A vehicle undergoes enormous wear and tear with time. It is often imperative to inspect and replace parts of the vehicle on a timely basis to keep it in prime condition. These aspects often go unnoticed and become real pain points with time. Use the Component Health Check for maintaining your vehicle components without any hassles. It would provide the list of parts to be inspected every subsequent year based on their age to help you find out the parts needing replacement.



Disclaimer





DATA DRIVEN



pardeep Singh

deepjassar.singh7@gmail.com

Order ID : 148406

17 Apr 2019

Glossary

New Vehicle Price Now: This provides the current On-Road Price of a new vehicle of the same Make-Model-Trim

New Vehicle Price Then: This provides the On-Road Price of the vehicle at the time it was purchased in brand new condition.

Total Cost of Ownership: This provides the total cost of owning this vehicle which includes the cost of running this vehicle and its maintenance cost over the next 5 years

What Others Paid: This provides an estimated value of the price paid by others for a similar used vehicle. However, the final valuation provided might vary based on the city, condition of the car and many other factors.

Next 3 Year Depreciation of the Vehicle: This provides an estimated price that your used vehicle would fetch or an estimated price that you would have to pay for a similar vehicle over the next 3 years.

Similar Listings for Past 60 days/Past 90 days/Lifetime: This provides some data points regarding similar vehicles that have been listed on Droom in the respective duration. Low and High provide the Lowest and the Highest Values Quoted for similar vehicles whereas Mean and Median indicate the average and median values.

Similar Orders for Past 60 days/Past 90 days/Lifetime: This provides some data points regarding similar vehicles that have been sold on Droom in the respective duration. Low and High provide the Lowest and the Highest Values at which similar vehicles have been sold whereas Mean and Median indicate the average and median values.

Component Health Check: This provides a list of parts that are advised to be inspected every subsequent year based on their age. This would help you find out the parts needing maintenance/replacement.

Disclaimer

