

India's First & Only Algorithmic Pricing Engine for Used Automobiles

independent 🤣

UNBIASED

DATA DRIVEN



Thambu . rrcarsindia@gmail.com		Order ID : 149886 20 Apr 2019			
Automobile from dealer in good condition is valued at Rs. 1,91,803 - Rs. 2,03,667					
Tata Indica	Vista 2014 LS		Vehicle Price in All Conditions		
			FAIR Rs.1,87,008 - Rs.1,98,575		
			VERY GOOD Rs.1,96,598 - Rs.2,08,759		
A	A 1,23,000 [₩] 2014		EXCELLENT Rs.2,01,393 - Rs.2,13,850		
Vehicle Det	ails		Advanced Evaluation Conditions		
Make	Tata		GOOD		
Model	Indica Vista		Transmission, Suspension, Steering, Frame, Engine, Electrical, Car Interior, Car Exterior, Brakes, AC		
Year	2014		,, _,, _		
Trim	LS				
KM Driven	1,23,000 kms				
City	Coimbatore				
Owner	One				
Accident	None				
Color	None				

Disclaimer





ORANGE BOOK VALUE Resale ka MRP	India's First 8		Engine for Used Automobiles	Pricing 20	USTED BY Crore Idians
hambu . carsindia@gmail.com	ı			Order ID :	149886 20 Apr 2019
New Ve		New Vehicle Price Then	Total Cost of Ownership	What Other Paid	ers
NA		Rs. 5,60,151	Rs. 6,13,067	Rs. 3,04,000	

2020

2021

2022

Estimated Selling Price To Dealer

Rs.1,74,000

Rs.1,56,136

Rs.1,49,437

Disclaimer

The Orange Book Value or any pricing or valuation mentioned in the report is an indicative pricing, generated based on proprietary patented methodology of Droom and/ or its affiliates/partners/subsidiaries. The actual price of the vehicle/ mobile device may vary based on actual condition of the vehicle/ mobile device and several other parameters. Droom cannot be held responsible for any losses incurred or liabilities arising by the party relying on this report.



Estimated Buying Price From Dealer

Rs.1,93,325

Rs.1,73,477

Rs.1,66,034

2020

2021

2022





India's First & Only Algorithmic Pricing Engine for Used Automobiles

independent

💣 data driven

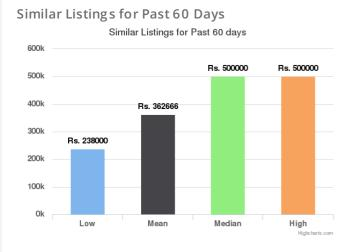


Order ID : 149886

20 Apr 2019

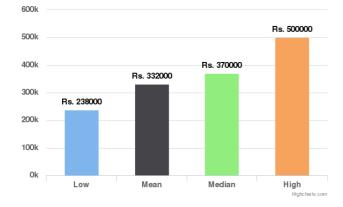
Thambu .

rrcarsindia@gmail.com



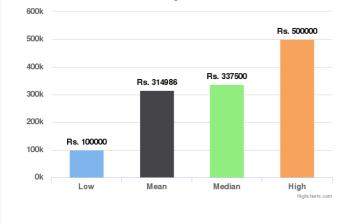
Similar Listings for Past 90 Days

Similar Listings for Past 90 days

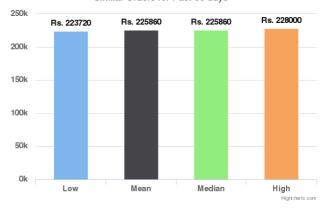


Similar Listings for Lifetime

Similar Listings for Lifetime



Similar Orders for Past 60 Days Similar Orders for Past 60 days



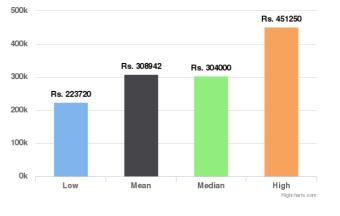
Similar Orders for Past 90 Days

Similar Orders for Past 90 days



Similar Orders for Lifetime

Similar Orders for Lifetime



Disclaimer





India's First & Only Algorithmic Pricing Engine for Used Automobiles

💣 data driven



Order ID : 149886

20 Apr 2019

Component Health Check

A vehicle undergoes enormous wear and tear with time. It is often imperative to inspect and replace parts of the vehicle on a timely basis to keep it in prime condition. These aspects often go unnoticed and become real pain points with time. Use the Component Health Check for maintaining your vehicle components without any hassles. It would provide the list of parts to be inspected every subsequent year based on their age to help you find out the parts needing replacement.



Disclaimer





DATA DRIVEN



Thambu .

rrcarsindia@gmail.com

Order ID : 149886

20 Apr 2019

Glossary

New Vehicle Price Now: This provides the current On-Road Price of a new vehicle of the same Make-Model-Trim

New Vehicle Price Then: This provides the On-Road Price of the vehicle at the time it was purchased in brand new condition.

Total Cost of Ownership: This provides the total cost of owning this vehicle which includes the cost of running this vehicle and its maintenance cost over the next 5 years

What Others Paid: This provides an estimated value of the price paid by others for a similar used vehicle. However, the final valuation provided might vary based on the city, condition of the car and many other factors.

Next 3 Year Depreciation of the Vehicle: This provides an estimated price that your used vehicle would fetch or an estimated price that you would have to pay for a similar vehicle over the next 3 years.

Similar Listings for Past 60 days/Past 90 days/Lifetime: This provides some data points regarding similar vehicles that have been listed on Droom in the respective duration. Low and High provide the Lowest and the Highest Values Quoted for similar vehicles whereas Mean and Median indicate the average and median values.

Similar Orders for Past 60 days/Past 90 days/Lifetime: This provides some data points regarding similar vehicles that have been sold on Droom in the respective duration. Low and High provide the Lowest and the Highest Values at which similar vehicles have been sold whereas Mean and Median indicate the average and median values.

Component Health Check: This provides a list of parts that are advised to be inspected every subsequent year based on their age. This would help you find out the parts needing maintenance/replacement.

Disclaimer

