

India's First & Only Algorithmic Pricing Engine for Used Automobiles

INDEPENDENT

UNBIASED

S DATA DRIVEN



SAMA VENKANNA

svrcarshyd@gmail.com

Order ID : 150991

23 Apr 2019



Automobile from dealer in excellent condition is valued at

Rs. 47,19,449 - Rs. 50,11,373

Audi Q7 20 PLUS	15 35 TDI QUATTRO PREMIUM	Vehicle Price in All Conditions
		FAIR Rs.43,82,345 - Rs.46,53,418
		GOOD Rs.44,94,713 - Rs.47,72,730
		VERY GOOD Rs.46,07,081 - Rs.48,92,055
	A 48,000 🛱 2015	
Vehicle De		Advanced Evaluation Conditions
		Advanced Evaluation Conditions
Vehicle De	tails	EXCELLENT Transmission, Suspension, Steering, Frame, Engine,
Vehicle De Make	tails Audi	EXCELLENT
Vehicle De Make Model	tails Audi Q7	EXCELLENT Transmission, Suspension, Steering, Frame, Engine,
Vehicle De Make Model Year	tails Audi Q7 2015 35 T DI QUATTRO PREMIUM	EXCELLENT Transmission, Suspension, Steering, Frame, Engine,
Vehicle De Make Model Year Trim	tails Audi Q7 2015 35 T DI QUATTRO PREMIUM PLUS	EXCELLENT Transmission, Suspension, Steering, Frame, Engine,
Vehicle De Make Model Year Trim KM Driven	tails Audi Q7 2015 35 T DI QUATTRO PREMIUM PLUS 48,000 kms	EXCELLENT Transmission, Suspension, Steering, Frame, Engine,

Disclaimer

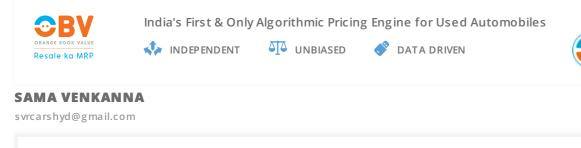
Color

The Orange Book Value or any pricing or valuation mentioned in the report is an indicative pricing, generated based on proprietary patented methodology of Droom and/ or its affiliates/partners/subsidiaries. The actual price of the vehicle/ mobile device may vary based on actual condition of the vehicle/ mobile device and several other parameters. Droom cannot be held responsible for any losses incurred or liabilities arising by the party relying on this report.



None











What Others Paid Rs. 37,59,250

Pricing

TRUSTED BY 20 Crore

INDIANS

23 Apr 2019

Order ID : 150991

Estimated Buying Price From Dealer		Estimated Selling Price To Dealer	
2020	Rs.39,92,299	2020	Rs.35,92,975
21	Rs.35,23,559	2021	Rs.31,71,120
022	Rs.31,38,578	2022	Rs.28,24,647

Disclaimer







NDEPENDENT

💣 DATA DRIVEN



SAMA VENKANNA

svrcarshyd@gmail.com

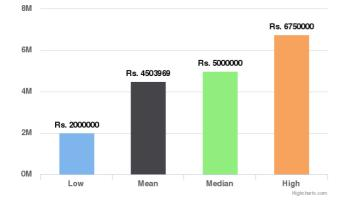
Order ID : 150991

23 Apr 2019



Similar Listings for Past 90 Days

Similar Listings for Past 90 days



Similar Listings for Lifetime

Similar Listings for Lifetime



Similar Orders for Past 60 days 6M Rs. 5082500 5M Rs. 4418000 Bs. 4198874 4N 3M Rs. 1920000 214 1MOM Low Mean Median High

Similar Orders for Past 90 Days

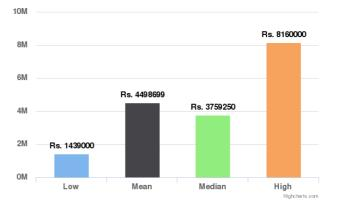
Similar Orders for Past 60 Days

Similar Orders for Past 90 days



Similar Orders for Lifetime

Similar Orders for Lifetime



Disclaimer







India's First & Only Algorithmic Pricing Engine for Used Automobiles

DATA DRIVEN



SAMA VENKANNA

svrcarshyd@gmail.com

Order ID : 150991

23 Apr 2019

Component Health Check

A vehicle undergoes enormous wear and tear with time. It is often imperative to inspect and replace parts of the vehicle on a timely basis to keep it in prime condition. These aspects often go unnoticed and become real pain points with time. Use the Component Health Check for maintaining your vehicle components without any hassles. It would provide the list of parts to be inspected every subsequent year based on their age to help you find out the parts needing replacement.



Disclaimer





DATA DRIVEN



SAMA VENKANNA svrcarshyd@gmail.com Order ID : 150991

23 Apr 2019

Glossary

New Vehicle Price Now: This provides the current On-Road Price of a new vehicle of the same Make-Model-Trim

New Vehicle Price Then: This provides the On-Road Price of the vehicle at the time it was purchased in brand new condition.

Total Cost of Ownership: This provides the total cost of owning this vehicle which includes the cost of running this vehicle and its maintenance cost over the next 5 years

What Others Paid: This provides an estimated value of the price paid by others for a similar used vehicle. However, the final valuation provided might vary based on the city, condition of the car and many other factors.

Next 3 Year Depreciation of the Vehicle: This provides an estimated price that your used vehicle would fetch or an estimated price that you would have to pay for a similar vehicle over the next 3 years.

Similar Listings for Past 60 days/Past 90 days/Lifetime: This provides some data points regarding similar vehicles that have been listed on Droom in the respective duration. Low and High provide the Lowest and the Highest Values Quoted for similar vehicles whereas Mean and Median indicate the average and median values.

Similar Orders for Past 60 days/Past 90 days/Lifetime: This provides some data points regarding similar vehicles that have been sold on Droom in the respective duration. Low and High provide the Lowest and the Highest Values at which similar vehicles have been sold whereas Mean and Median indicate the average and median values.

Component Health Check: This provides a list of parts that are advised to be inspected every subsequent year based on their age. This would help you find out the parts needing maintenance/replacement.

Disclaimer

