

India's First & Only Algorithmic Pricing Engine for Used Automobiles

OATA DRIVEN

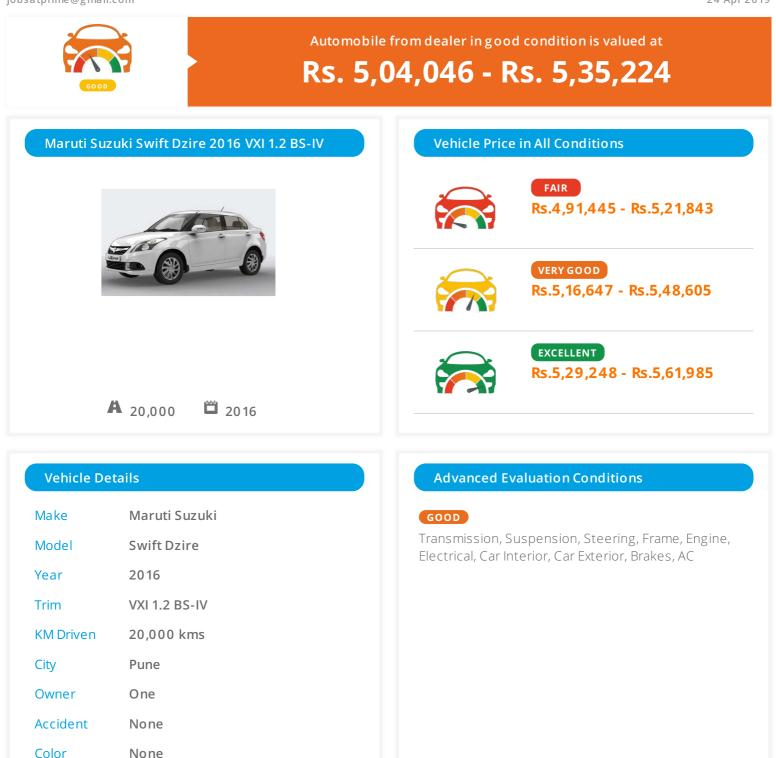


Pawandeep Chhabda

jobsatprime@gmail.com

Order ID: 151644

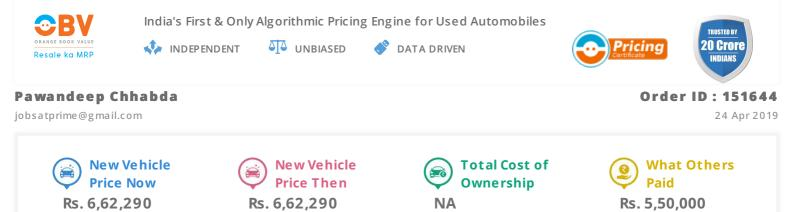
24 Apr 2019



Disclaimer







Next 3 Year Depreciation of Vehicle **Estimated Buying Price From Dealer Estimated Selling Price To Dealer** 2020 2020 **Rs.4,14,839** Rs.3,73,350 2021 2021 Rs.3,80,242 Rs.3,42,213 2022 2022 Rs.3,44,345 Rs.3,09,906

Disclaimer





India's First & Only Algorithmic Pricing Engine for Used Automobiles

INDEPENDENT

UNBIASED 💣 DATA DRIVEN

Cortificate BY

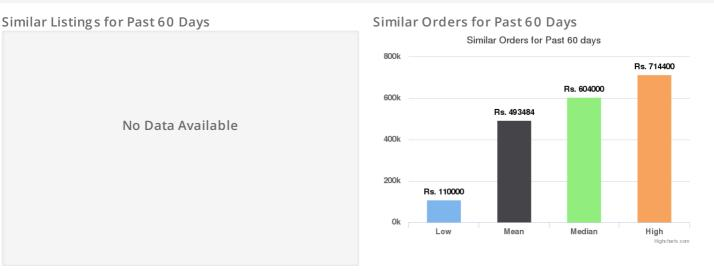
Order ID : 151644

24 Apr 2019

Pawandeep Chhabda

jobsatprime@gmail.com

Resale ka MRF



Similar Listings for Past 90 Days

No Data Available

Similar Orders for Past 90 Days

 Similar Orders for Past 90 days

 800k
 Rs. 714400

 600k
 Rs. 530342
 Rs. 528786

 400k
 Rs. 110000
 High

 0k
 Low
 Mean
 Median
 High

Similar Listings for Lifetime

No Data Available

Similar Orders for Lifetime



Disclaimer





India's First & Only Algorithmic Pricing Engine for Used Automobiles

DATA DRIVEN



Pawandeep Chhabda

jobsatprime@gmail.com

Order ID : 151644

24 Apr 2019

Component Health Check

A vehicle undergoes enormous wear and tear with time. It is often imperative to inspect and replace parts of the vehicle on a timely basis to keep it in prime condition. These aspects often go unnoticed and become real pain points with time. Use the Component Health Check for maintaining your vehicle components without any hassles. It would provide the list of parts to be inspected every subsequent year based on their age to help you find out the parts needing replacement.



Disclaimer





S DATA DRIVEN



Pawandeep Chhabda

jobsatprime@gmail.com

Order ID : 151644

24 Apr 2019

Glossary

New Vehicle Price Now: This provides the current On-Road Price of a new vehicle of the same Make-Model-Trim

New Vehicle Price Then: This provides the On-Road Price of the vehicle at the time it was purchased in brand new condition.

Total Cost of Ownership: This provides the total cost of owning this vehicle which includes the cost of running this vehicle and its maintenance cost over the next 5 years

What Others Paid: This provides an estimated value of the price paid by others for a similar used vehicle. However, the final valuation provided might vary based on the city, condition of the car and many other factors.

Next 3 Year Depreciation of the Vehicle: This provides an estimated price that your used vehicle would fetch or an estimated price that you would have to pay for a similar vehicle over the next 3 years.

Similar Listings for Past 60 days/Past 90 days/Lifetime: This provides some data points regarding similar vehicles that have been listed on Droom in the respective duration. Low and High provide the Lowest and the Highest Values Quoted for similar vehicles whereas Mean and Median indicate the average and median values.

Similar Orders for Past 60 days/Past 90 days/Lifetime: This provides some data points regarding similar vehicles that have been sold on Droom in the respective duration. Low and High provide the Lowest and the Highest Values at which similar vehicles have been sold whereas Mean and Median indicate the average and median values.

Component Health Check: This provides a list of parts that are advised to be inspected every subsequent year based on their age. This would help you find out the parts needing maintenance/replacement.

Disclaimer

