

INDEPENDENT

DATA DRIVEN



	<b>Order ID : 151658</b> 24 Apr 2019		
	obile from dealer in good condition is valued at 5,26,146 - Rs. 5,58,691		
eno 2017 DELTA 1.2	Vehicle Price in All Conditions		
	FAIR Rs.5,12,992 - Rs.5,44,724		
	VERY GOOD Rs.5,39,300 - Rs.5,72,658		
00 🗳 2017	EXCELLENT Rs.5,52,453 - Rs.5,86,626		
	Advanced Evaluation Conditions		
no 7 FA 1.2 00 kms nnai	GOOD Transmission, Suspension, Steering, Frame, Engine, Electrical, Car Interior, Car Exterior, Brakes, AC		
	RS. S		

# Disclaimer

Color

The Orange Book Value or any pricing or valuation mentioned in the report is an indicative pricing, generated based on proprietary patented methodology of Droom and/ or its affiliates/partners/subsidiaries. The actual price of the vehicle/ mobile device may vary based on actual condition of the vehicle/ mobile device and several other parameters. Droom cannot be held responsible for any losses incurred or liabilities arising by the party relying on this report.



None



ORANGE BOOK VALUE Resale ka MRP	India's First		Engine for Used Automobiles	Cartificate
<b>A VANITHA</b> sakthicar@gmai.com	1			Order ID : 151658 24 Apr 2019
Rs. 6,36,		New Vehicle Price Then Rs. 6,61,916	Total Cost of Ownership Rs. 6,53,576	What Others Paid Rs. 6,27,500
Next 3 Year	r Depreciation	of Vehicle		

2020

2021

2022

**Estimated Selling Price To Dealer** 

Rs.3,88,024

Rs.3,53,329

Rs.3,22,885

### Disclaimer

2020

2021

2022

**Estimated Buying Price From Dealer** 

Rs.4,31,143

Rs.3,92,593

Rs.3,58,766







INDEPENDENT

UNBIASED 🔗 DATA DRIVEN

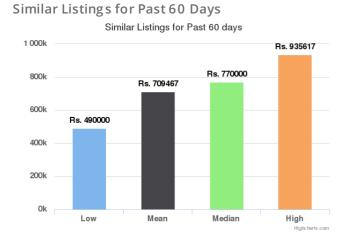


### **A VANITHA**

sakthicar@gmai.com

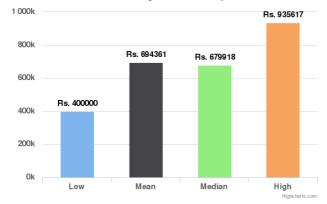
Order ID : 151658

24 Apr 2019



### Similar Listings for Past 90 Days

Similar Listings for Past 90 days

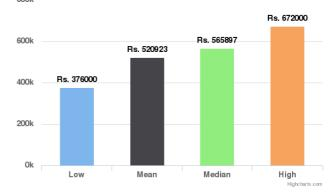


# Similar Listings for Lifetime

Similar Listings for Lifetime



Similar Orders for Past 60 Days Similar Orders for Past 60 days



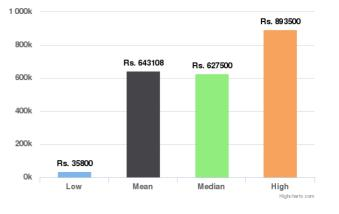
# Similar Orders for Past 90 Days

Similar Orders for Past 90 days



# Similar Orders for Lifetime

Similar Orders for Lifetime



# Disclaimer





INDEPENDENT

**OATA DRIVEN** 



24 Apr 2019

# **Component Health Check**

A vehicle undergoes enormous wear and tear with time. It is often imperative to inspect and replace parts of the vehicle on a timely basis to keep it in prime condition. These aspects often go unnoticed and become real pain points with time. Use the Component Health Check for maintaining your vehicle components without any hassles. It would provide the list of parts to be inspected every subsequent year based on their age to help you find out the parts needing replacement.



# Disclaimer





DATA DRIVEN



A VANITHA

sakthicar@gmai.com

Order ID : 151658

24 Apr 2019

# Glossary

New Vehicle Price Now: This provides the current On-Road Price of a new vehicle of the same Make-Model-Trim

**New Vehicle Price Then:** This provides the On-Road Price of the vehicle at the time it was purchased in brand new condition.

**Total Cost of Ownership:** This provides the total cost of owning this vehicle which includes the cost of running this vehicle and its maintenance cost over the next 5 years

**What Others Paid:** This provides an estimated value of the price paid by others for a similar used vehicle. However, the final valuation provided might vary based on the city, condition of the car and many other factors.

**Next 3 Year Depreciation of the Vehicle:** This provides an estimated price that your used vehicle would fetch or an estimated price that you would have to pay for a similar vehicle over the next 3 years.

**Similar Listings for Past 60 days/Past 90 days/Lifetime:** This provides some data points regarding similar vehicles that have been listed on Droom in the respective duration. Low and High provide the Lowest and the Highest Values Quoted for similar vehicles whereas Mean and Median indicate the average and median values.

**Similar Orders for Past 60 days/Past 90 days/Lifetime:** This provides some data points regarding similar vehicles that have been sold on Droom in the respective duration. Low and High provide the Lowest and the Highest Values at which similar vehicles have been sold whereas Mean and Median indicate the average and median values.

**Component Health Check:** This provides a list of parts that are advised to be inspected every subsequent year based on their age. This would help you find out the parts needing maintenance/replacement.

# Disclaimer

