

India's First & Only Algorithmic Pricing Engine for Used Automobiles

independent

DATA DRIVEN



GOOD			Automobile from dealer in good condition is valued at Rs. 39,684 - Rs. 42,139		
Maruti Suz	zuki 800 2005 STD BS III		Vehicle Price in All Conditions		
			FAIR Rs.38,692 - Rs.41,086		
		9	VERY GOOD Rs.40,677 - Rs.43,193		
	A 40,950 🛱 2005		EXCELLENT Rs.41,669 - Rs.44,246		
Vehicle De					
			Rs.41,669 - Rs.44,246		
Vehicle De	etails		Rs.41,669 - Rs.44,246 Advanced Evaluation Conditions GOOD Transmission, Suspension, Steering, Frame, Engine		
Vehicle De Make	tails Maruti Suzuki		Rs.41,669 - Rs.44,246 Advanced Evaluation Conditions GOOD		
<mark>Vehicle De</mark> Make Model Year	tails Maruti Suzuki 800		Rs.41,669 - Rs.44,246 Advanced Evaluation Conditions GOOD Transmission, Suspension, Steering, Frame, Engine		
<mark>Vehicle De</mark> Make Model Year Trim	tails Maruti Suzuki 800 2005		Rs.41,669 - Rs.44,246 Advanced Evaluation Conditions GOOD Transmission, Suspension, Steering, Frame, Engine		
Vehicle De Make Model	tails Maruti Suzuki 800 2005 STD BS III		Rs.41,669 - Rs.44,246 Advanced Evaluation Conditions GOOD Transmission, Suspension, Steering, Frame, Engine		

Disclaimer

Color

The Orange Book Value or any pricing or valuation mentioned in the report is an indicative pricing, generated based on proprietary patented methodology of Droom and/ or its affiliates/partners/subsidiaries. The actual price of the vehicle/ mobile device may vary based on actual condition of the vehicle/ mobile device and several other parameters. Droom cannot be held responsible for any losses incurred or liabilities arising by the party relying on this report.



None



ORANGE BOOK VALUE	India's First	Certificate		
Resale ka MRP		NDENT 🖓 UNBIASED	💣 DATA DRIVEN	Certificate
mohan Mr sricarz@gmail.com				Order ID : 1517 24 Apr 20
New V		New Vehicle Price Then	Total Cost o Ownership	of Of Paid
NA		Rs. 2,04,784	Rs. 96,244	Rs. 95,000

Next 3 Year Depreciation of Vehicle						
Estimated Buying Price From Dealer		Estimated Selling Price To Dealer				
2020	Rs.33,443	2020	Rs.30,098			
2021	Rs.30,198	2021	Rs.27,177			
2022	Rs.27,258	2022	Rs.24,532			

Disclaimer







ND EP END ENT

💣 DATA DRIVEN



mohan Mr

sricarz@gmail.com

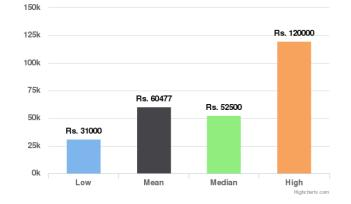
Order ID : 151746

24 Apr 2019



Similar Listings for Past 90 Days

Similar Listings for Past 90 days



Similar Listings for Lifetime

Similar Listings for Lifetime

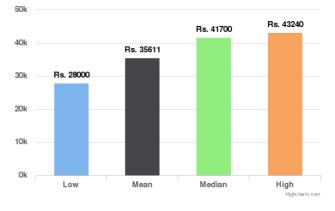


Similar Orders for Past 60 Days Similar Orders for Past 60 days



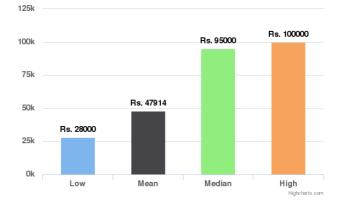
Similar Orders for Past 90 Days

Similar Orders for Past 90 days



Similar Orders for Lifetime

Similar Orders for Lifetime



Disclaimer







India's First & Only Algorithmic Pricing Engine for Used Automobiles

💣 DATA DRIVEN



Order ID : 151746

24 Apr 2019

Component Health Check

A vehicle undergoes enormous wear and tear with time. It is often imperative to inspect and replace parts of the vehicle on a timely basis to keep it in prime condition. These aspects often go unnoticed and become real pain points with time. Use the Component Health Check for maintaining your vehicle components without any hassles. It would provide the list of parts to be inspected every subsequent year based on their age to help you find out the parts needing replacement.



Disclaimer





India's First & Only Algorithmic Pricing Engine for Used Automobiles

DATA DRIVEN



mohan Mr

sricarz@gmail.com

Order ID : 151746

24 Apr 2019

Glossary

New Vehicle Price Now: This provides the current On-Road Price of a new vehicle of the same Make-Model-Trim

New Vehicle Price Then: This provides the On-Road Price of the vehicle at the time it was purchased in brand new condition.

Total Cost of Ownership: This provides the total cost of owning this vehicle which includes the cost of running this vehicle and its maintenance cost over the next 5 years

What Others Paid: This provides an estimated value of the price paid by others for a similar used vehicle. However, the final valuation provided might vary based on the city, condition of the car and many other factors.

Next 3 Year Depreciation of the Vehicle: This provides an estimated price that your used vehicle would fetch or an estimated price that you would have to pay for a similar vehicle over the next 3 years.

Similar Listings for Past 60 days/Past 90 days/Lifetime: This provides some data points regarding similar vehicles that have been listed on Droom in the respective duration. Low and High provide the Lowest and the Highest Values Quoted for similar vehicles whereas Mean and Median indicate the average and median values.

Similar Orders for Past 60 days/Past 90 days/Lifetime: This provides some data points regarding similar vehicles that have been sold on Droom in the respective duration. Low and High provide the Lowest and the Highest Values at which similar vehicles have been sold whereas Mean and Median indicate the average and median values.

Component Health Check: This provides a list of parts that are advised to be inspected every subsequent year based on their age. This would help you find out the parts needing maintenance/replacement.

Disclaimer

