

India's First & Only Algorithmic Pricing Engine for Used Automobiles

INDEPENDENT

UNBIASED

S DATA DRIVEN

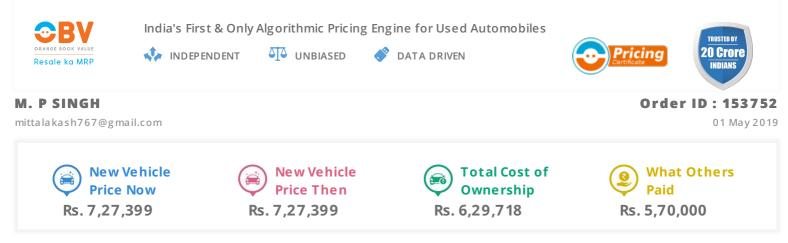


GOOD		Automobile from dealer in good condition is valued at Rs. 4,71,207 - Rs. 5,00,354
Maruti Suz	uki Swift 2016 VDI	Vehicle Price in All Conditions
		FAIR Rs.4,59,427 - Rs.4,87,845
1		
		Rs.4,82,988 - Rs.5,12,863
	<b>A</b> 49,717 🛱 2016	Rs.4,82,988 - Rs.5,12,863
Vehicle De		EXCELLENT
		Advanced Evaluation Conditions
Vehicle De	tails	Advanced Evaluation Conditions
<b>Vehicle De</b> Make	t <mark>ails</mark> Maruti Suzuki	Excellent   Rs.4,94,768 - Rs.5,25,372     Advanced Evaluation Conditions     GOOD   Transmission, Suspension, Steering, Frame, Engine
<b>Vehicle De</b> Vake Vodel	t <mark>ails</mark> Maruti Suzuki Swift	Excellent   Rs.4,94,768 - Rs.5,25,372     Advanced Evaluation Conditions     GOOD   Transmission, Suspension, Steering, Frame, Engine
<mark>Vehicle De</mark> Vake Vodel Year	tails Maruti Suzuki Swift 2016	Excellent   Rs.4,94,768 - Rs.5,25,372     Advanced Evaluation Conditions     GOOD   Transmission, Suspension, Steering, Frame, Engine

### Disclaimer







Next 3 Year Depreciation of Vehicle					
Estimated Buying Price From Dealer		Estimated Selling Price To Dealer			
2020	Rs.4,41,369	2020	Rs.3,97,227		
021	Rs.3,90,697	2021	Rs.3,51,622		
022	Rs.3,41,483	2022	Rs.3,07,331		

## Disclaimer







independent

UNBIASED 🔗 DATA DRIVEN



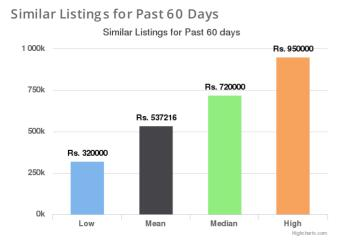
**Order ID: 153752** 

01 May 2019

#### M. P SINGH

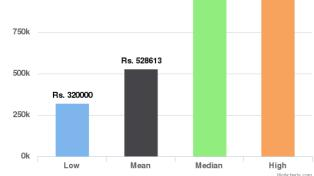
1 000k

mittalakash767@gmail.com



### Similar Listings for Past 90 Days





# Similar Listings for Lifetime

Similar Listings for Lifetime



#### Similar Orders for Past 60 Days Similar Orders for Past 60 days



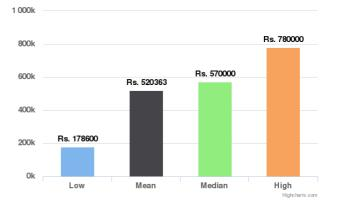
# Similar Orders for Past 90 Days

Similar Orders for Past 90 days



# Similar Orders for Lifetime

Similar Orders for Lifetime



# Disclaimer





India's First & Only Algorithmic Pricing Engine for Used Automobiles

🕂 UNBIASED 🔗 DATA DRIVEN



Order ID : 153752

01 May 2019

# **Component Health Check**

A vehicle undergoes enormous wear and tear with time. It is often imperative to inspect and replace parts of the vehicle on a timely basis to keep it in prime condition. These aspects often go unnoticed and become real pain points with time. Use the Component Health Check for maintaining your vehicle components without any hassles. It would provide the list of parts to be inspected every subsequent year based on their age to help you find out the parts needing replacement.



### Disclaimer





DATA DRIVEN



M. P SINGH

mittalakash767@gmail.com

Order ID : 153752

01 May 2019

## Glossary

New Vehicle Price Now: This provides the current On-Road Price of a new vehicle of the same Make-Model-Trim

**New Vehicle Price Then:** This provides the On-Road Price of the vehicle at the time it was purchased in brand new condition.

**Total Cost of Ownership:** This provides the total cost of owning this vehicle which includes the cost of running this vehicle and its maintenance cost over the next 5 years

**What Others Paid:** This provides an estimated value of the price paid by others for a similar used vehicle. However, the final valuation provided might vary based on the city, condition of the car and many other factors.

**Next 3 Year Depreciation of the Vehicle:** This provides an estimated price that your used vehicle would fetch or an estimated price that you would have to pay for a similar vehicle over the next 3 years.

**Similar Listings for Past 60 days/Past 90 days/Lifetime:** This provides some data points regarding similar vehicles that have been listed on Droom in the respective duration. Low and High provide the Lowest and the Highest Values Quoted for similar vehicles whereas Mean and Median indicate the average and median values.

**Similar Orders for Past 60 days/Past 90 days/Lifetime:** This provides some data points regarding similar vehicles that have been sold on Droom in the respective duration. Low and High provide the Lowest and the Highest Values at which similar vehicles have been sold whereas Mean and Median indicate the average and median values.

**Component Health Check:** This provides a list of parts that are advised to be inspected every subsequent year based on their age. This would help you find out the parts needing maintenance/replacement.

## Disclaimer

