

India's First & Only Algorithmic Pricing Engine for Used Automobiles

INDEPENDENT

UNBIASED

DATA DRIVEN



		Automobile from dealer in good condition is valued at	
	0 Ptr 2015 180CC	Rs. 41,496 - Rs. 44,063 Vehicle Price in All Conditions	
T vs Apach	e Rtr 2015 180CC	FAIR Rs.40,867 - Rs.43,395	5
		VERY GOOD Rs.42,125 - Rs.44,730	)
1	<b>A</b> 22,000 <b>Ü</b> 2015	EXCELLENT Rs.42,753 - Rs.45,398	3
Vehicle De			3
		Rs.42,753 - Rs.45,398	3
Vehicle De	tails	Rs.42,753 - Rs.45,398 Advanced Evaluation Conditions GOOD Body And Frame, Brakes,	
<b>Vehicle De</b> Make	etails Tvs	Rs.42,753 - Rs.45,398 Advanced Evaluation Conditions GOOD	
Vehicle De Make Model	tails Tvs Apache Rtr	Rs.42,753 - Rs.45,398         Advanced Evaluation Conditions         GOOD         Body And Frame, Brakes,         Electrical,Engine,Suspension,Transmission,W	
Vehicle De Make Model Year	T vs Apache Rtr 2015	Rs.42,753 - Rs.45,398         Advanced Evaluation Conditions         GOOD         Body And Frame, Brakes,         Electrical,Engine,Suspension,Transmission,W	
Vehicle De Make Model Year Trim	etails Tvs Apache Rtr 2015 180CC	Rs.42,753 - Rs.45,398         Advanced Evaluation Conditions         GOOD         Body And Frame, Brakes,         Electrical,Engine,Suspension,Transmission,W	
Vehicle De Make Model Year Trim KM Driven	etails Tvs Apache Rtr 2015 180CC 22,000 kms	Rs.42,753 - Rs.45,398         Advanced Evaluation Conditions         GOOD         Body And Frame, Brakes,         Electrical,Engine,Suspension,Transmission,W	

## Disclaimer

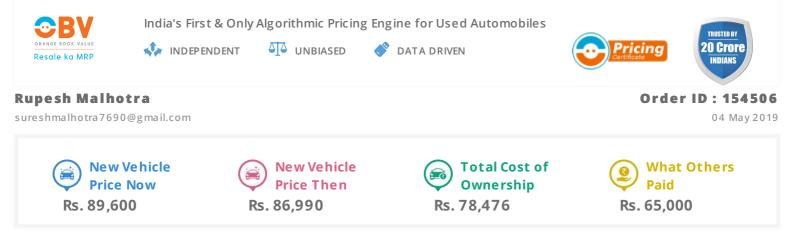
Color

The Orange Book Value or any pricing or valuation mentioned in the report is an indicative pricing, generated based on proprietary patented methodology of Droom and/ or its affiliates/partners/subsidiaries. The actual price of the vehicle/ mobile device may vary based on actual condition of the vehicle/ mobile device and several other parameters. Droom cannot be held responsible for any losses incurred or liabilities arising by the party relying on this report.



None





#### Next 3 Year Depreciation of Vehicle **Estimated Buying Price From Dealer Estimated Selling Price To Dealer** 2020 2020 **Rs.36,192** Rs.32,572 2021 2021 **Rs.30,863 Rs.27,776** 2022 2022 Rs.26,251 Rs.23,625

## Disclaimer







💣 data driven

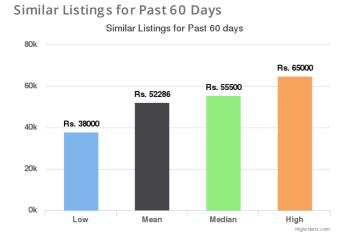


Order ID: 154506

04 May 2019

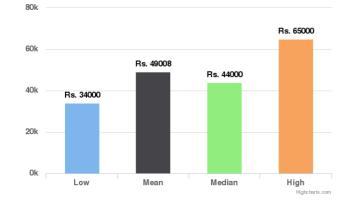
#### **Rupesh Malhotra**

sureshmalhotra7690@gmail.com



#### Similar Listings for Past 90 Days

Similar Listings for Past 90 days



# Similar Listings for Lifetime

Similar Listings for Lifetime

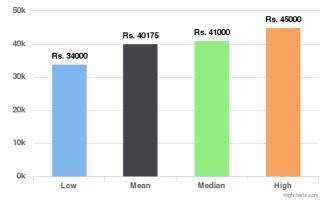


Similar Orders for Past 60 Days Similar Orders for Past 60 days



## Similar Orders for Past 90 Days

Similar Orders for Past 90 days



## Similar Orders for Lifetime

Similar Orders for Lifetime



## Disclaimer





India's First & Only Algorithmic Pricing Engine for Used Automobiles

DATA DRIVEN



#### **Rupesh Malhotra**

sureshmalhotra7690@gmail.com

Order ID : 154506

04 May 2019

## **Component Health Check**

A vehicle undergoes enormous wear and tear with time. It is often imperative to inspect and replace parts of the vehicle on a timely basis to keep it in prime condition. These aspects often go unnoticed and become real pain points with time. Use the Component Health Check for maintaining your vehicle components without any hassles. It would provide the list of parts to be inspected every subsequent year based on their age to help you find out the parts needing replacement.



#### Disclaimer





DATA DRIVEN



Rupesh Malhotra

sureshmalhotra7690@gmail.com

Order ID : 154506

04 May 2019

## Glossary

New Vehicle Price Now: This provides the current On-Road Price of a new vehicle of the same Make-Model-Trim

**New Vehicle Price Then:** This provides the On-Road Price of the vehicle at the time it was purchased in brand new condition.

**Total Cost of Ownership:** This provides the total cost of owning this vehicle which includes the cost of running this vehicle and its maintenance cost over the next 5 years

**What Others Paid:** This provides an estimated value of the price paid by others for a similar used vehicle. However, the final valuation provided might vary based on the city, condition of the car and many other factors.

**Next 3 Year Depreciation of the Vehicle:** This provides an estimated price that your used vehicle would fetch or an estimated price that you would have to pay for a similar vehicle over the next 3 years.

**Similar Listings for Past 60 days/Past 90 days/Lifetime:** This provides some data points regarding similar vehicles that have been listed on Droom in the respective duration. Low and High provide the Lowest and the Highest Values Quoted for similar vehicles whereas Mean and Median indicate the average and median values.

**Similar Orders for Past 60 days/Past 90 days/Lifetime:** This provides some data points regarding similar vehicles that have been sold on Droom in the respective duration. Low and High provide the Lowest and the Highest Values at which similar vehicles have been sold whereas Mean and Median indicate the average and median values.

**Component Health Check:** This provides a list of parts that are advised to be inspected every subsequent year based on their age. This would help you find out the parts needing maintenance/replacement.

## Disclaimer



