

India's First & Only Algorithmic Pricing Engine for Used Automobiles

INDEPENDENT

🕂 UNBIASED 💎 DATA DRIVEN

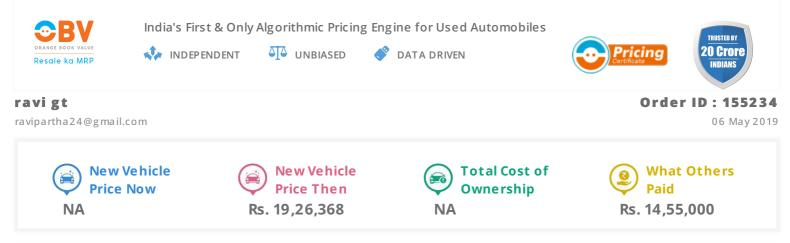
Cortificato

oartha24@gmail	il.com	Order ID : 0	: 155)6 May
GOOD	R	Automobile from dealer in good condition is valued at s. 13,75,509 - Rs. 14,60,592	
Tata Hexa	2017 XT 4X2 7 STR	Vehicle Price in All Conditions	
		FAIR Rs.13,41,121 - Rs.14,24,0	77
	HEXA	VERY GOOD Rs.14,09,897 - Rs.14,97,7	107
		EXCELLENT	
	A 24,000 🛱 2017	Rs.14,44,285 - Rs.15,33,6	522
Vehicle De	·		522
	·	Rs.14,44,285 - Rs.15,33,6 Advanced Evaluation Conditions	
Vehicle De	tails	Rs.14,44,285 - Rs.15,33,6 Advanced Evaluation Conditions GOOD Transmission, Suspension, Steering, Frame, Eng	
Vehicle De Make	t <mark>ails</mark> Tata	Rs.14,44,285 - Rs.15,33,6 Advanced Evaluation Conditions	
Vehicle De Make Model	tails Tata Hexa	Rs.14,44,285 - Rs.15,33,6 Advanced Evaluation Conditions GOOD Transmission, Suspension, Steering, Frame, Eng	
Vehicle De Make Model Year	tails Tata Hexa 2017	Rs.14,44,285 - Rs.15,33,6 Advanced Evaluation Conditions GOOD Transmission, Suspension, Steering, Frame, Eng	
Vehicle De Make Model Year Trim	tails Tata Hexa 2017 XT 4X2 7 STR	Rs.14,44,285 - Rs.15,33,6 Advanced Evaluation Conditions GOOD Transmission, Suspension, Steering, Frame, Eng	
Vehicle De Make Model Year Trim KM Driven	Tata Tata Hexa 2017 XT 4X2 7 STR 24,000 kms	Rs.14,44,285 - Rs.15,33,6 Advanced Evaluation Conditions GOOD Transmission, Suspension, Steering, Frame, Eng	
Vehicle De Make Model Year Trim KM Driven City	Tata Tata Hexa 2017 XT 4X2 7 STR 24,000 kms Bangalore	Rs.14,44,285 - Rs.15,33,6 Advanced Evaluation Conditions GOOD Transmission, Suspension, Steering, Frame, Eng	

Disclaimer







Estimated Buying Price From Dealer		Estimated Selling Price To Dealer	
2020	Rs.11,29,859	2020	Rs.10,16,892
)21	Rs.10,30,240	2021	Rs.9,27,233
022	Rs.9,36,969	2022	Rs.8,43,287

Disclaimer







independent

UNBIASED 🔗 DATA DRIVEN

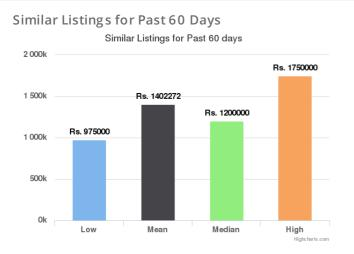


Order ID: 155234

06 May 2019

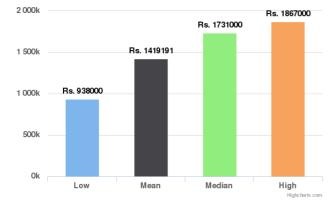
ravi gt

ravipartha24@gmail.com



Similar Listings for Past 90 Days

Similar Listings for Past 90 days



Similar Listings for Lifetime

Similar Listings for Lifetime



Similar Orders for Past 60 Days Similar Orders for Past 60 days



Similar Orders for Past 90 Days

Similar Orders for Past 90 days



Similar Orders for Lifetime

Similar Orders for Lifetime



Disclaimer





India's First & Only Algorithmic Pricing Engine for Used Automobiles

INDEPENDENT

S DATA DRIVEN



Order ID : 155234

06 May 2019

Component Health Check

A vehicle undergoes enormous wear and tear with time. It is often imperative to inspect and replace parts of the vehicle on a timely basis to keep it in prime condition. These aspects often go unnoticed and become real pain points with time. Use the Component Health Check for maintaining your vehicle components without any hassles. It would provide the list of parts to be inspected every subsequent year based on their age to help you find out the parts needing replacement.



Disclaimer





S DATA DRIVEN



ravi gt

ravipartha24@gmail.com

Order ID : 155234

06 May 2019

Glossary

New Vehicle Price Now: This provides the current On-Road Price of a new vehicle of the same Make-Model-Trim

New Vehicle Price Then: This provides the On-Road Price of the vehicle at the time it was purchased in brand new condition.

Total Cost of Ownership: This provides the total cost of owning this vehicle which includes the cost of running this vehicle and its maintenance cost over the next 5 years

What Others Paid: This provides an estimated value of the price paid by others for a similar used vehicle. However, the final valuation provided might vary based on the city, condition of the car and many other factors.

Next 3 Year Depreciation of the Vehicle: This provides an estimated price that your used vehicle would fetch or an estimated price that you would have to pay for a similar vehicle over the next 3 years.

Similar Listings for Past 60 days/Past 90 days/Lifetime: This provides some data points regarding similar vehicles that have been listed on Droom in the respective duration. Low and High provide the Lowest and the Highest Values Quoted for similar vehicles whereas Mean and Median indicate the average and median values.

Similar Orders for Past 60 days/Past 90 days/Lifetime: This provides some data points regarding similar vehicles that have been sold on Droom in the respective duration. Low and High provide the Lowest and the Highest Values at which similar vehicles have been sold whereas Mean and Median indicate the average and median values.

Component Health Check: This provides a list of parts that are advised to be inspected every subsequent year based on their age. This would help you find out the parts needing maintenance/replacement.

Disclaimer



