

India's First & Only Algorithmic Pricing Engine for Used Automobiles

INDEPENDENT

UNBIASED

DATA DRIVEN



<b>bby Puri</b> valmotors@gmail.com		Order ID: 1552 06 May			
GOOD		Automobile from dealer in good condition is valued at Rs. 6,91,099 - Rs. 7,33,847			
Mahindra Xuv500 2013 W8 2WD			Vehicle Price in All Conditions		
				FAIR Rs.6,73,822 - Rs.7,15,501	
				VERY GOOD Rs.7,08,377 - Rs.7,52,194	
	<b>A</b> 85,576 🛱 2013			EXCELLENT Rs.7,25,654 - Rs.7,70,540	
Vehicle De	tails		Advanced Ev	valuation Conditions	
Vehicle De Make	e <mark>tails</mark> Mahindra		GOOD		
			GOOD Transmission, S	uspension, Steering, Frame, Engine,	
Make	Mahindra		GOOD Transmission, S		
Make Model	Mahindra Xuv500		GOOD Transmission, S	uspension, Steering, Frame, Engine,	
Make Model Year	Mahindra Xuv500 2013		GOOD Transmission, S	uspension, Steering, Frame, Engine,	
Make Model Year Trim	Mahindra Xuv500 2013 W8 2WD		GOOD Transmission, S	uspension, Steering, Frame, Engine,	
Make Model Year Trim KM Driven	Mahindra Xuv500 2013 W8 2WD 85,576 kms		GOOD Transmission, S	uspension, Steering, Frame, Engine,	

## Disclaimer

Color

The Orange Book Value or any pricing or valuation mentioned in the report is an indicative pricing, generated based on proprietary patented methodology of Droom and/ or its affiliates/partners/subsidiaries. The actual price of the vehicle/ mobile device may vary based on actual condition of the vehicle/ mobile device and several other parameters. Droom cannot be held responsible for any losses incurred or liabilities arising by the party relying on this report.



None





India's First & Only Algorithmic Pricing Engine for Used Automobiles



ENT UNBIASED

🗳 DATA DRIVEN



Bobby Puri			Order ID : 155252
ka wa lmo to rs @g ma il.co m			06 May 2019
New Vehicle Price Now	New Vehicle Price Then	Total Cost of Ownership	What Others Paid
Rs. 18,00,098	Rs. 15,92,734	NA	Rs. 9,15,000

Next 3 Year Depreciation of Vehicle							
Estimated Buying Price From Dealer		Estimated Selling Price To Dealer					
2020	Rs.6,22,093	2020	Rs.5,59,907				
2021	Rs.6,00,378	2021	Rs.5,40,362				
2022	Rs.5,25,793	2022	Rs.4,73,233				

# Disclaimer

The Orange Book Value or any pricing or valuation mentioned in the report is an indicative pricing, generated based on proprietary patented methodology of Droom and/ or its affiliates/partners/subsidiaries. The actual price of the vehicle/ mobile device may vary based on actual condition of the vehicle/ mobile device and several other parameters. Droom cannot be held responsible for any losses incurred or liabilities arising by the party relying on this report.







independent

🗳 DATA DRIVEN



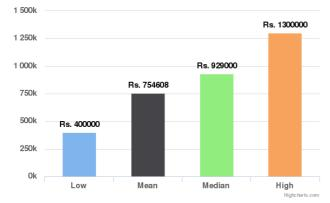
#### **Bobby Puri**

kawalmotors@gmail.com



#### Similar Listings for Past 90 Days

Similar Listings for Past 90 days

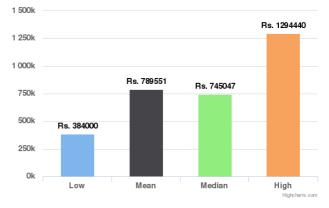


#### Similar Listings for Lifetime Similar Listings for Lifetime

2 500k 2 000k 1 500k 1 000k Rs. 880256 Rs. 891000 500k Rs. 400000 0k Low Mean Median High High Similar Orders for Past 60 Days Similar Orders for Past 60 days 800k Rs. 680475 Rs. 693426 Rs. 693426 Rs. 710000 600k 400k 200k 0k Low Mean Median High

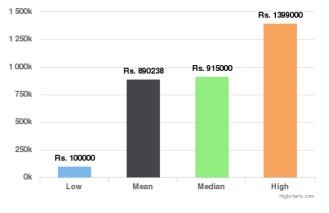
# Similar Orders for Past 90 Days

Similar Orders for Past 90 days



# Similar Orders for Lifetime

Similar Orders for Lifetime



# Disclaimer

The Orange Book Value or any pricing or valuation mentioned in the report is an indicative pricing, generated based on proprietary patented methodology of Droom and/ or its affiliates/partners/subsidiaries. The actual price of the vehicle/ mobile device may vary based on actual condition of the vehicle/ mobile device and several other parameters. Droom cannot be held responsible for any losses incurred or liabilities arising by the party relying on this report.





Order ID : 155252

06 May 2019



India's First & Only Algorithmic Pricing Engine for Used Automobiles

INDEPENDENT

S DATA DRIVEN



Order ID : 155252

06 May 2019

# **Component Health Check**

A vehicle undergoes enormous wear and tear with time. It is often imperative to inspect and replace parts of the vehicle on a timely basis to keep it in prime condition. These aspects often go unnoticed and become real pain points with time. Use the Component Health Check for maintaining your vehicle components without any hassles. It would provide the list of parts to be inspected every subsequent year based on their age to help you find out the parts needing replacement.



## Disclaimer

The Orange Book Value or any pricing or valuation mentioned in the report is an indicative pricing, generated based on proprietary patented methodology of Droom and/ or its affiliates/partners/subsidiaries. The actual price of the vehicle/ mobile device may vary based on actual condition of the vehicle/ mobile device and several other parameters. Droom cannot be held responsible for any losses incurred or liabilities arising by the party relying on this report.





DATA DRIVEN



Bobby Puri

kawalmotors@gmail.com

Order ID : 155252

06 May 2019

## Glossary

New Vehicle Price Now: This provides the current On-Road Price of a new vehicle of the same Make-Model-Trim

**New Vehicle Price Then:** This provides the On-Road Price of the vehicle at the time it was purchased in brand new condition.

**Total Cost of Ownership:** This provides the total cost of owning this vehicle which includes the cost of running this vehicle and its maintenance cost over the next 5 years

**What Others Paid:** This provides an estimated value of the price paid by others for a similar used vehicle. However, the final valuation provided might vary based on the city, condition of the car and many other factors.

**Next 3 Year Depreciation of the Vehicle:** This provides an estimated price that your used vehicle would fetch or an estimated price that you would have to pay for a similar vehicle over the next 3 years.

**Similar Listings for Past 60 days/Past 90 days/Lifetime:** This provides some data points regarding similar vehicles that have been listed on Droom in the respective duration. Low and High provide the Lowest and the Highest Values Quoted for similar vehicles whereas Mean and Median indicate the average and median values.

**Similar Orders for Past 60 days/Past 90 days/Lifetime:** This provides some data points regarding similar vehicles that have been sold on Droom in the respective duration. Low and High provide the Lowest and the Highest Values at which similar vehicles have been sold whereas Mean and Median indicate the average and median values.

**Component Health Check:** This provides a list of parts that are advised to be inspected every subsequent year based on their age. This would help you find out the parts needing maintenance/replacement.

## Disclaimer

The Orange Book Value or any pricing or valuation mentioned in the report is an indicative pricing, generated based on proprietary patented methodology of Droom and/ or its affiliates/partners/subsidiaries. The actual price of the vehicle/ mobile device may vary based on actual condition of the vehicle/ mobile device and several other parameters. Droom cannot be held responsible for any losses incurred or liabilities arising by the party relying on this report.

