











Narendrachnchl@gmail.com

**Order ID: 155257** 

06 May 2019



Automobile from dealer in excellent condition is valued at

Rs. 27,02,630 - Rs. 28,69,803

# Toyota Fortuner 2017 2.7 4X2 AT



**A** 17.585

2017

#### **Vehicle Price in All Conditions**



FAIR

Rs.25,09,585 - Rs.26,64,817



GOOD

Rs.25,73,934 - Rs.27,33,146



VERY GOOD

Rs.26,38,282 - Rs.28,01,475

## **Vehicle Details**

Make Toyota

Model Fortuner

Year 2017

Trim 2.7 4X2 AT

KM Driven 17,585 kms

Delhi City

Owner One

Accident None

Color None

## **Advanced Evaluation Conditions**

### EXCELLENT

Transmission, Suspension, Steering, Frame, Engine, Electrical, Car Interior, Car Exterior, Brakes, AC

#### Disclaimer

The Orange Book Value or any pricing or valuation mentioned in the report is an indicative pricing, generated based on proprietary patented methodology of Droom and/ or its affiliates/partners/subsidiaries. The actual price of the vehide/ mobile device may vary based on actual condition of the vehide/ mobile device and several other parameters. Droom cannot be held responsible for any losses incurred or liabilities arising by the party relying on this report.



















Narendrachnchl@gmail.com

Order ID: 155257

06 May 2019





Rs. 32,50,863





Rs. 25,57,500

stimated Buying Price From Dealer		Estimated Selling Price To Dealer	
020	Rs.22,17,739	2020	Rs.19,95,940
21	Rs.20,18,270	2021	Rs.18,16,420
)22	Rs.18,48,201	2022	Rs.16,63,360

#### Disclaimer

The Orange Book Value or any pricing or valuation mentioned in the report is an indicative pricing, generated based on proprietary patented methodology of Droom and/ or its affiliates/partners/subsidiaries. The actual price of the vehicle/ mobile device may vary based on actual condition of the vehicle/ mobile device and several other parameters. Droom cannot be held responsible for any losses incurred or liabilities arising by the party relying on this report.















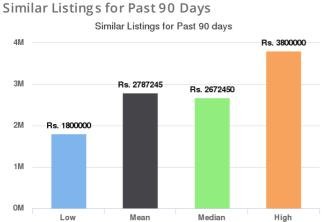


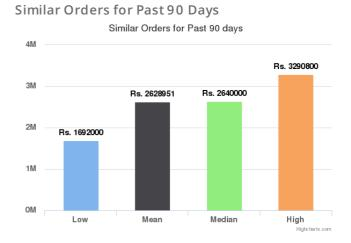
Order ID: 155257



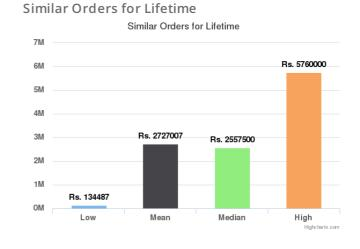


## Similar Orders for Past 60 Days Similar Orders for Past 60 days 4M Rs. 3208953 3M Rs. 2660000 Rs. 2654540 2M Rs. 1728000 1M OM Low Mean Median High









### Disclaimer

The Orange Book Value or any pricing or valuation mentioned in the report is an indicative pricing, generated based on proprietary patented methodology of Droom and/ or its affiliates/partners/subsidiaries. The actual price of the vehicle/ mobile device may vary based on actual condition of the vehicle/ mobile device and several other parameters. Droom cannot be held responsible for any losses incurred or liabilities arising by the party relying on this report.

















Narendrachnchl@gmail.com

06 May 2019

Order ID: 155257

# **Component Health Check**

A vehicle undergoes enormous wear and tear with time. It is often imperative to inspect and replace parts of the vehicle on a timely basis to keep it in prime condition. These aspects often go unnoticed and become real pain points with time. Use the Component Health Check for maintaining your vehicle components without any hassles. It would provide the list of parts to be inspected every subsequent year based on their age to help you find out the parts needing replacement.



# Disclaimer

The Orange Book Value or any pricing or valuation mentioned in the report is an indicative pricing, generated based on proprietary patented methodology of Droom and/ or its affiliates/partners/subsidiaries. The actual price of the vehicle/ mobile device may vary based on actual condition of the vehicle/ mobile device and several other parameters. Droom cannot be held responsible for any losses incurred or liabilities arising by the party relying on this report.







# India's First & Only Algorithmic Pricing Engine for Used Automobiles











#### Narendra Mah

Narendrachnchl@gmail.com

06 May 2019

Order ID: 155257

# **Glossary**

**New Vehicle Price Now:** This provides the current On-Road Price of a new vehicle of the same Make-Model-Trim **New Vehicle Price Then:** This provides the On-Road Price of the vehicle at the time it was purchased in brand new condition.

**Total Cost of Ownership:** This provides the total cost of owning this vehicle which includes the cost of running this vehicle and its maintenance cost over the next 5 years

**What Others Paid:** This provides an estimated value of the price paid by others for a similar used vehicle. However, the final valuation provided might vary based on the city, condition of the car and many other factors.

**Next 3 Year Depreciation of the Vehicle:** This provides an estimated price that your used vehicle would fetch or an estimated price that you would have to pay for a similar vehicle over the next 3 years.

**Similar Listings for Past 60 days/Past 90 days/Lifetime:** This provides some data points regarding similar vehicles that have been listed on Droom in the respective duration. Low and High provide the Lowest and the Highest Values Quoted for similar vehicles whereas Mean and Median indicate the average and median values.

**Similar Orders for Past 60 days/Past 90 days/Lifetime:** This provides some data points regarding similar vehicles that have been sold on Droom in the respective duration. Low and High provide the Lowest and the Highest Values at which similar vehicles have been sold whereas Mean and Median indicate the average and median values.

**Component Health Check:** This provides a list of parts that are advised to be inspected every subsequent year based on their age. This would help you find out the parts needing maintenance/replacement.

#### Disclaimer

The Orange Book Value or any pricing or valuation mentioned in the report is an indicative pricing, generated based on proprietary patented methodology of Droom and/ or its affiliates/partners/subsidiaries. The actual price of the vehicle/ mobile device may vary based on actual condition of the vehicle/ mobile device and several other parameters. Droom cannot be held responsible for any losses incurred or liabilities arising by the party relying on this report.



