

India's First & Only Algorithmic Pricing Engine for Used Automobiles

INDEPENDENT

UNBIASED

DATA DRIVEN



IUDABIR HABIB udabirhabib@rocketmail.com			Order ID: 1562 09 May 2		
GOOD			e from dealer in good condition is valued at 88,665 - Rs. 3,06,521		
Honda City 2009 1.5 S MT			Vehicle Price in All Conditions		
đ		2	FAIR Rs.2,81,448 - Rs.2,98,857		
			VERY GOOD Rs.2,95,881 - Rs.3,14,183		
	4 67,000 🛱 2009		EXCELLENT Rs.3,03,098 - Rs.3,21,846		
Vehicle De	tails		Advanced Evaluation Conditions		
Make	Honda		GOOD		
Model	City		Transmission, Suspension, Steering, Frame, Engine, Electrical, Car Interior, Car Exterior, Brakes, AC		
Year	2009		Electrical, car interior, car Exterior, Drakes, AC		
Trim	1.5 S MT				
KM Driven	67,000 kms				
City	Bangalore				
Owner	One				
Accident	None				

Disclaimer

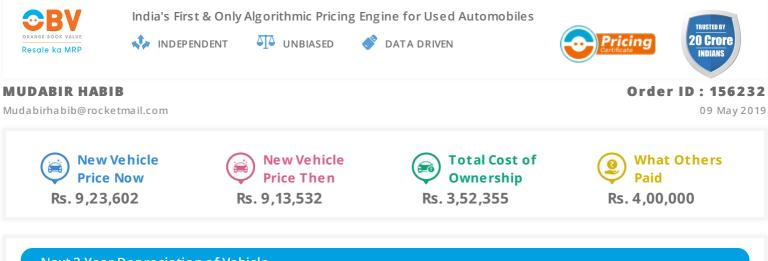
Color

The Orange Book Value or any pricing or valuation mentioned in the report is an indicative pricing, generated based on proprietary patented methodology of Droom and/ or its affiliates/partners/subsidiaries. The actual price of the vehicle/ mobile device may vary based on actual condition of the vehicle/ mobile device and several other parameters. Droom cannot be held responsible for any losses incurred or liabilities arising by the party relying on this report.



None





Next 3 Year Depreciation of Vehicle						
Estimated Buying	g Price From Dealer	Estimated Selling Price To Dealer				
2020	Rs.2,58,149	2020	Rs.2,32,330			
2021	Rs.2,41,593	2021	Rs.2,17,430			
2022	Rs.2,16,750	2022	Rs.1,95,071			

Disclaimer





UNBIASED

💣 data driven



MUDABIR HABIB

Mudabirhabib@rocketmail.com

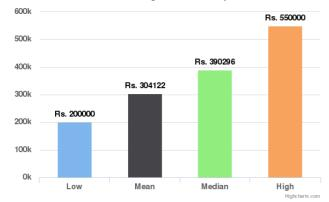
Order ID : 156232

09 May 2019



Similar Listings for Past 90 Days

Similar Listings for Past 90 days

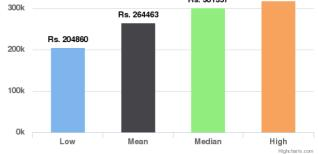


Similar Listings for Lifetime

4M Rs. 3250000 3M 2M 1M 1M Rs. 148606 Rs. 351102 Rs. 345000 M Low Mean Median High High High High

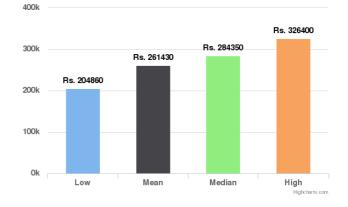
Similar Listings for Lifetime

Similar Orders for Past 60 Days Similar Orders for Past 60 days 400k Rs. 301357 Rs. 318500 Rs. 301357



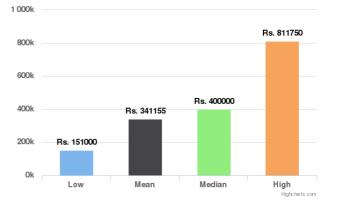
Similar Orders for Past 90 Days

Similar Orders for Past 90 days



Similar Orders for Lifetime

Similar Orders for Lifetime



Disclaimer







India's First & Only Algorithmic Pricing Engine for Used Automobiles

💣 data driven



MUDABIR HABIB

Mudabirhabib@rocketmail.com

Order ID : 156232

09 May 2019

Component Health Check

A vehicle undergoes enormous wear and tear with time. It is often imperative to inspect and replace parts of the vehicle on a timely basis to keep it in prime condition. These aspects often go unnoticed and become real pain points with time. Use the Component Health Check for maintaining your vehicle components without any hassles. It would provide the list of parts to be inspected every subsequent year based on their age to help you find out the parts needing replacement.



Disclaimer





DATA DRIVEN



MUDABIR HABIB

Mudabirhabib@rocketmail.com

Order ID : 156232

09 May 2019

Glossary

New Vehicle Price Now: This provides the current On-Road Price of a new vehicle of the same Make-Model-Trim

New Vehicle Price Then: This provides the On-Road Price of the vehicle at the time it was purchased in brand new condition.

Total Cost of Ownership: This provides the total cost of owning this vehicle which includes the cost of running this vehicle and its maintenance cost over the next 5 years

What Others Paid: This provides an estimated value of the price paid by others for a similar used vehicle. However, the final valuation provided might vary based on the city, condition of the car and many other factors.

Next 3 Year Depreciation of the Vehicle: This provides an estimated price that your used vehicle would fetch or an estimated price that you would have to pay for a similar vehicle over the next 3 years.

Similar Listings for Past 60 days/Past 90 days/Lifetime: This provides some data points regarding similar vehicles that have been listed on Droom in the respective duration. Low and High provide the Lowest and the Highest Values Quoted for similar vehicles whereas Mean and Median indicate the average and median values.

Similar Orders for Past 60 days/Past 90 days/Lifetime: This provides some data points regarding similar vehicles that have been sold on Droom in the respective duration. Low and High provide the Lowest and the Highest Values at which similar vehicles have been sold whereas Mean and Median indicate the average and median values.

Component Health Check: This provides a list of parts that are advised to be inspected every subsequent year based on their age. This would help you find out the parts needing maintenance/replacement.

Disclaimer

