

India's First & Only Algorithmic Pricing Engine for Used Automobiles

INDEPENDENT

DATA DRIVEN



# **Order ID: 156420** sanjay solanki asolanki137@gmail.com 09 May 2019 Automobile from dealer in good condition is valued at Rs. 8,35,710 - Rs. 8,87,403 Mahindra Xuv500 2014 W8 **Vehicle Price in All Conditions** FAIR Rs.8,14,817 - Rs.8,65,218 VERY GOOD Rs.8,56,603 - Rs.9,09,588 EXCELLENT Rs.8,77,495 - Rs.9,31,773 **A** 22.091 2014 **Vehicle Details Advanced Evaluation Conditions** Make Mahindra GOOD Transmission, Suspension, Steering, Frame, Engine, Model Xuv500 Electrical, Car Interior, Car Exterior, Brakes, AC Year 2014 Trim W8 22.091 kms **KM** Driven Pune City Owner One

#### Disclaimer

Accident

Color

The Orange Book Value or any pricing or valuation mentioned in the report is an indicative pricing, generated based on proprietary patented methodology of Droom and/ or its affiliates/partners/subsidiaries. The actual price of the vehicle/ mobile device may vary based on actual condition of the vehicle/ mobile device and several other parameters. Droom cannot be held responsible for any losses incurred or liabilities arising by the party relying on this report.



None

None



CRANCE BOOK VALUS Resale ka MRP	India's Firs	t & Only Algorithmic Pricing En	gine for Used Automobiles	Pricing	TRUSTED BY 20 Crore Indians
<b>sanjay solanki</b>				<b>Order ID : 156420</b>	
asolanki137@gmail.com				09 May 2019	
New Vehicle		New Vehicle	Total Cost of	What Others	
Price Now		Price Then	Ownership	Paid	
Rs. 18,00,098		Rs. 16,59,628	Rs. 6,64,842	Rs. 10,00,000	

2020

2021

2022

**Estimated Selling Price To Dealer** 

Rs.6,53,157

Rs.5,82,343

Rs.5,61,485

#### Disclaimer

The Orange Book Value or any pricing or valuation mentioned in the report is an indicative pricing, generated based on proprietary patented methodology of Droom and/ or its affiliates/partners/subsidiaries. The actual price of the vehicle/ mobile device may vary based on actual condition of the vehicle/ mobile device and several other parameters. Droom cannot be held responsible for any losses incurred or liabilities arising by the party relying on this report.



Next 3 Year Depreciation of Vehicle

Rs.7,25,703

Rs.6,47,024

Rs.6,23,850

**Estimated Buying Price From Dealer** 

2020

2021

2022





NDEPENDENT

💣 data driven



#### sanjay solanki

asolanki137@gmail.com

## Order ID : 156420

09 May 2019



#### Similar Listings for Past 90 Days

Similar Listings for Past 90 days

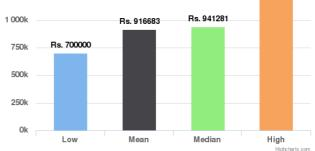


# Similar Listings for Lifetime

Similar Listings for Lifetime



# Similar Orders for Past 60 Days Similar Orders for Past 60 days 1 500k Rs. 1297685



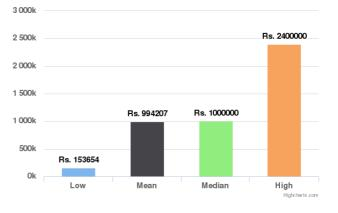
#### Similar Orders for Past 90 Days

Similar Orders for Past 90 days



## Similar Orders for Lifetime

Similar Orders for Lifetime



### Disclaimer





India's First & Only Algorithmic Pricing Engine for Used Automobiles

🗳 DATA DRIVEN



sanjay solanki

asolanki137@gmail.com

Order ID : 156420

09 May 2019


#### **Component Health Check**

A vehicle undergoes enormous wear and tear with time. It is often imperative to inspect and replace parts of the vehicle on a timely basis to keep it in prime condition. These aspects often go unnoticed and become real pain points with time. Use the Component Health Check for maintaining your vehicle components without any hassles. It would provide the list of parts to be inspected every subsequent year based on their age to help you find out the parts needing replacement.



#### Disclaimer





India's First & Only Algorithmic Pricing Engine for Used Automobiles

independent





TRUSTED BY 20 Crore INDIANS

**sanjay solanki** asolanki137@gmail.com Order ID : 156420 09 May 2019

# Glossary

**New Vehicle Price Now:** This provides the current On-Road Price of a new vehicle of the same Make-Model-Trim

**New Vehicle Price Then:** This provides the On-Road Price of the vehicle at the time it was purchased in brand new condition.

**Total Cost of Ownership:** This provides the total cost of owning this vehicle which includes the cost of running this vehicle and its maintenance cost over the next 5 years

**What Others Paid:** This provides an estimated value of the price paid by others for a similar used vehicle. However, the final valuation provided might vary based on the city, condition of the car and many other factors.

**Next 3 Year Depreciation of the Vehicle:** This provides an estimated price that your used vehicle would fetch or an estimated price that you would have to pay for a similar vehicle over the next 3 years.

Similar Listings for Past 60 days/Past 90 days/Lifetime: This provides some data points regarding similar vehicles that have been listed on Droom in the respective duration. Low and High provide the Lowest and the Highest Values Quoted for similar vehicles whereas Mean and Median indicate the average and median values.

Similar Orders for Past 60 days/Past 90 days/Lifetime: This provides some data points regarding similar vehicles that have been sold on Droom in the respective duration. Low and High provide the Lowest and the Highest Values at which similar vehicles have been sold whereas Mean and Median indicate the average and median values.

**Component Health Check:** This provides a list of parts that are advised to be inspected every subsequent year based on their age. This would help you find out the parts needing maintenance/replacement.

## Disclaimer



#### Disclaimer



