











Avinash Thakur

bishnuenterprises2013@gmail.com

13 May 2019

Order ID: 157513



Automobile from dealer in good condition is valued at

Rs. 4,65,294 - Rs. 4,94,075

Hyundai Xcent 2017 Base 1.1 Crdi



A 51.000

2017

Vehicle Price in All Conditions



FAIR

Rs.4,53,662 - Rs.4,81,723



VERY GOOD

Rs.4,76,926 - Rs.5,06,427



EXCELLENT

Rs.4,88,559 - Rs.5,18,779

Vehicle Details

Make Hyundai

Model Xcent

2017 Year

Trim Base 1.1 Crdi

51,000 kms KM Driven

Kolkata City

Owner One

Accident None

Color None

Advanced Evaluation Conditions

GOOD

Transmission, Suspension, Steering, Frame, Engine, Electrical, Car Interior, Car Exterior, Brakes, AC

Disclaimer



















Avinash Thakur

bishnuenterprises2013@gmail.com

Order ID: 157513

13 May 2019



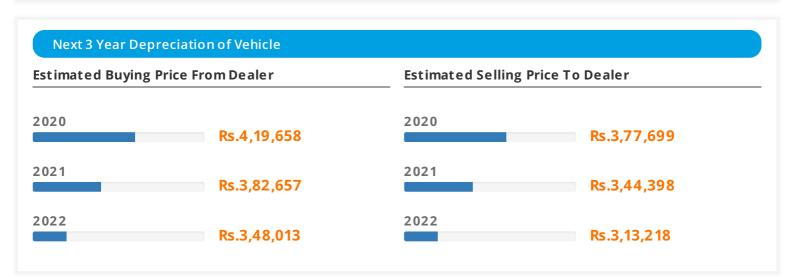


Rs. 7,15,501





Rs. 6,03,150



Disclaimer

















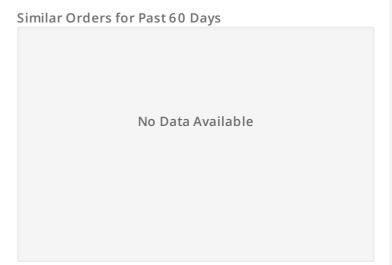
Order ID: 157513

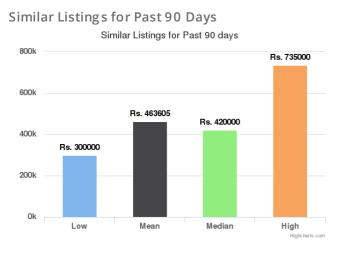
Avinash Thakur

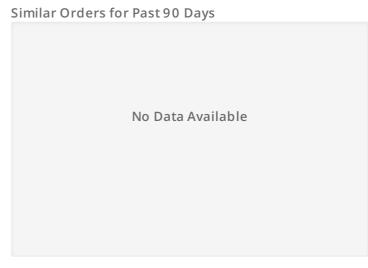
bishnuenterprises2013@gmail.com

13 May 2019













Disclaimer

















Order ID: 157513

Avinash Thakur

bishnuenterprises2013@gmail.com

13 May 2019

Component Health Check

A vehicle undergoes enormous wear and tear with time. It is often imperative to inspect and replace parts of the vehicle on a timely basis to keep it in prime condition. These aspects often go unnoticed and become real pain points with time. Use the Component Health Check for maintaining your vehicle components without any hassles. It would provide the list of parts to be inspected every subsequent year based on their age to help you find out the parts needing replacement.



Disclaimer







India's First & Only Algorithmic Pricing Engine for Used Automobiles











Order ID: 157513

Avinash Thakur

bishnuenterprises 2013@g mail.com

13 May 2019

Glossary

New Vehicle Price Now: This provides the current On-Road Price of a new vehicle of the same Make-Model-Trim **New Vehicle Price Then:** This provides the On-Road Price of the vehicle at the time it was purchased in brand new condition.

Total Cost of Ownership: This provides the total cost of owning this vehicle which includes the cost of running this vehicle and its maintenance cost over the next 5 years

What Others Paid: This provides an estimated value of the price paid by others for a similar used vehicle. However, the final valuation provided might vary based on the city, condition of the car and many other factors.

Next 3 Year Depreciation of the Vehicle: This provides an estimated price that your used vehicle would fetch or an estimated price that you would have to pay for a similar vehicle over the next 3 years.

Similar Listings for Past 60 days/Past 90 days/Lifetime: This provides some data points regarding similar vehicles that have been listed on Droom in the respective duration. Low and High provide the Lowest and the Highest Values Quoted for similar vehicles whereas Mean and Median indicate the average and median values.

Similar Orders for Past 60 days/Past 90 days/Lifetime: This provides some data points regarding similar vehicles that have been sold on Droom in the respective duration. Low and High provide the Lowest and the Highest Values at which similar vehicles have been sold whereas Mean and Median indicate the average and median values.

Component Health Check: This provides a list of parts that are advised to be inspected every subsequent year based on their age. This would help you find out the parts needing maintenance/replacement.

Disclaimer



