

India's First & Only Algorithmic Pricing Engine for Used Automobiles

INDEPENDENT

r UNBIASED

DATA DRIVEN



Shailendra Mane **Order ID : 157525** Shailendramane10@yahoo.com 13 May 2019 Automobile from dealer in good condition is valued at Rs. 3,39,188 - Rs. 3,60,169 Hyundai I20 2013 MAGNA 1.4 CRDI **Vehicle Price in All Conditions** FAIR Rs.3,30,709 - Rs.3,51,165 VERY GOOD Rs.3,47,668 - Rs.3,69,173 EXCELLENT Rs.3,56,148 - Rs.3,78,177 **A** 51,000 2013 **Vehicle Details Advanced Evaluation Conditions** Make Hyundai GOOD Transmission, Suspension, Steering, Frame, Engine, Model 120 Electrical, Car Interior, Car Exterior, Brakes, AC 2013 Year Trim MAGNA 1.4 CRDI 51.000 kms **KM** Driven Pune City Owner One

Disclaimer

Accident

Color

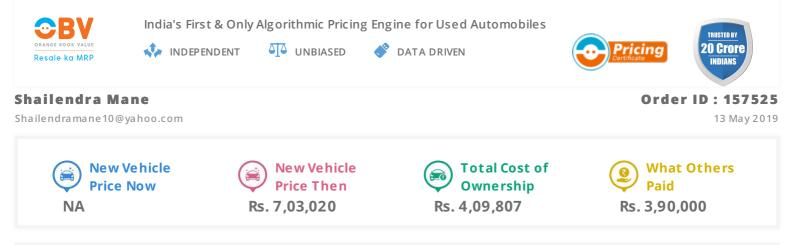
The Orange Book Value or any pricing or valuation mentioned in the report is an indicative pricing, generated based on proprietary patented methodology of Droom and/ or its affiliates/partners/subsidiaries. The actual price of the vehicle/ mobile device may vary based on actual condition of the vehicle/ mobile device and several other parameters. Droom cannot be held responsible for any losses incurred or liabilities arising by the party relying on this report.



None

None





Next 3 Year Depreciation of Vehicle **Estimated Buying Price From Dealer Estimated Selling Price To Dealer** 2020 2020 Rs.2,93,904 Rs.2,64,509 2021 2021 Rs.2,81,302 Rs.2,53,167 2022 2022 Rs.2,51,076 Rs.2,25,965

Disclaimer





🗳 DATA DRIVEN

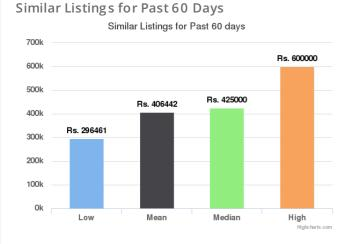


Shailendra Mane

Shailendramane10@yahoo.com

Order ID : 157525

13 May 2019



Similar Listings for Past 90 Days

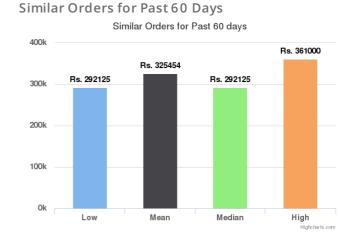
Similar Listings for Past 90 days



Similar Listings for Lifetime

Similar Listings for Lifetime





Similar Orders for Past 90 Days

Similar Orders for Past 90 days



Similar Orders for Lifetime

Similar Orders for Lifetime



Disclaimer





India's First & Only Algorithmic Pricing Engine for Used Automobiles

S DATA DRIVEN



Shailendra Mane

Shailendramane10@yahoo.com

Order ID : 157525

13 May 2019

Component Health Check

A vehicle undergoes enormous wear and tear with time. It is often imperative to inspect and replace parts of the vehicle on a timely basis to keep it in prime condition. These aspects often go unnoticed and become real pain points with time. Use the Component Health Check for maintaining your vehicle components without any hassles. It would provide the list of parts to be inspected every subsequent year based on their age to help you find out the parts needing replacement.



Disclaimer





DATA DRIVEN



Shailendra Mane

Shailendramane10@yahoo.com

Order ID : 157525

13 May 2019

Glossary

New Vehicle Price Now: This provides the current On-Road Price of a new vehicle of the same Make-Model-Trim

New Vehicle Price Then: This provides the On-Road Price of the vehicle at the time it was purchased in brand new condition.

Total Cost of Ownership: This provides the total cost of owning this vehicle which includes the cost of running this vehicle and its maintenance cost over the next 5 years

What Others Paid: This provides an estimated value of the price paid by others for a similar used vehicle. However, the final valuation provided might vary based on the city, condition of the car and many other factors.

Next 3 Year Depreciation of the Vehicle: This provides an estimated price that your used vehicle would fetch or an estimated price that you would have to pay for a similar vehicle over the next 3 years.

Similar Listings for Past 60 days/Past 90 days/Lifetime: This provides some data points regarding similar vehicles that have been listed on Droom in the respective duration. Low and High provide the Lowest and the Highest Values Quoted for similar vehicles whereas Mean and Median indicate the average and median values.

Similar Orders for Past 60 days/Past 90 days/Lifetime: This provides some data points regarding similar vehicles that have been sold on Droom in the respective duration. Low and High provide the Lowest and the Highest Values at which similar vehicles have been sold whereas Mean and Median indicate the average and median values.

Component Health Check: This provides a list of parts that are advised to be inspected every subsequent year based on their age. This would help you find out the parts needing maintenance/replacement.

Disclaimer

