











auto_dreamz@yahoo.co.in

Order ID: 157837

14 May 2019



Automobile from dealer in good condition is valued at

Rs. 4,98,781 - Rs. 5,29,633

Toyota Innova 2010 2.5 G4 7 STR



A 78.044

2010

Vehicle Price in All Conditions



FAIR

Rs.4,86,312 - Rs.5,16,393



VERY GOOD

Rs.5,11,251 - Rs.5,42,874



EXCELLENT

Rs.5,23,720 - Rs.5,56,115

Vehicle Details

Make Toyota

Model Innova

Year 2010

Trim 2.5 G4 7 ST R

KM Driven 78,044 kms

City Mumbai

Owner One

Accident None

Color None

Advanced Evaluation Conditions

GOOD

Transmission, Suspension, Steering, Frame, Engine, Electrical, Car Interior, Car Exterior, Brakes, AC

Disclaimer



















auto_dreamz@yahoo.co.in

Order ID: 157837

14 May 2019





Price Then

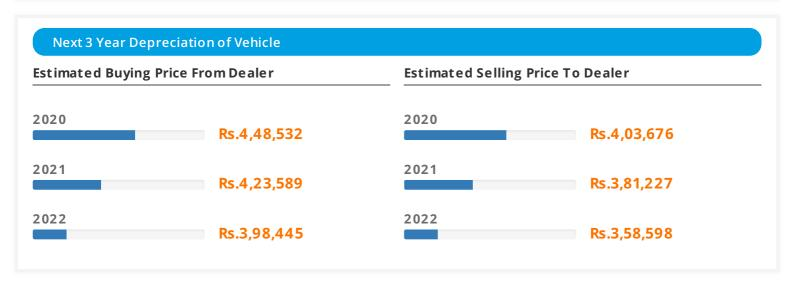
Rs. 11,75,804



Rs. 6,14,374



Rs. 7,21,000



Disclaimer

















auto_dreamz@yahoo.co.in

Order ID: 157837

14 May 2019



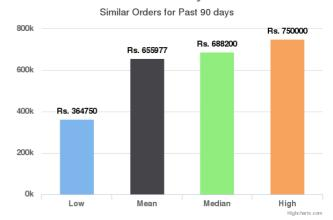
Similar Orders for Past 60 Days



Similar Listings for Past 90 Days



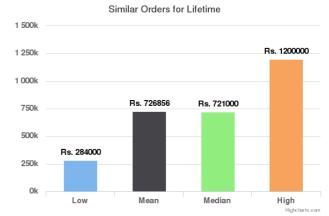
Similar Orders for Past 90 Days



Similar Listings for Lifetime



Similar Orders for Lifetime



Disclaimer

















auto_dreamz@yahoo.co.in

Order ID: 157837 14 May 2019

Component Health Check

A vehicle undergoes enormous wear and tear with time. It is often imperative to inspect and replace parts of the vehicle on a timely basis to keep it in prime condition. These aspects often go unnoticed and become real pain points with time. Use the Component Health Check for maintaining your vehicle components without any hassles. It would provide the list of parts to be inspected every subsequent year based on their age to help you find out the parts needing replacement.



Disclaimer







India's First & Only Algorithmic Pricing Engine for Used Automobiles











Order ID: 157837

arvind gurnani

auto_dreamz@yahoo.co.in

14 May 2019

Glossary

New Vehicle Price Now: This provides the current On-Road Price of a new vehicle of the same Make-Model-Trim **New Vehicle Price Then:** This provides the On-Road Price of the vehicle at the time it was purchased in brand new condition.

Total Cost of Ownership: This provides the total cost of owning this vehicle which includes the cost of running this vehicle and its maintenance cost over the next 5 years

What Others Paid: This provides an estimated value of the price paid by others for a similar used vehicle. However, the final valuation provided might vary based on the city, condition of the car and many other factors.

Next 3 Year Depreciation of the Vehicle: This provides an estimated price that your used vehicle would fetch or an estimated price that you would have to pay for a similar vehicle over the next 3 years.

Similar Listings for Past 60 days/Past 90 days/Lifetime: This provides some data points regarding similar vehicles that have been listed on Droom in the respective duration. Low and High provide the Lowest and the Highest Values Quoted for similar vehicles whereas Mean and Median indicate the average and median values.

Similar Orders for Past 60 days/Past 90 days/Lifetime: This provides some data points regarding similar vehicles that have been sold on Droom in the respective duration. Low and High provide the Lowest and the Highest Values at which similar vehicles have been sold whereas Mean and Median indicate the average and median values.

Component Health Check: This provides a list of parts that are advised to be inspected every subsequent year based on their age. This would help you find out the parts needing maintenance/replacement.

Disclaimer



