

India's First & Only Algorithmic Pricing Engine for Used Automobiles

INDEPENDENT

UNBIASED

DATA DRIVEN



Yamaha Fz:	s 2018 150CC	Vehicle Price in All Conditions		
		Vehicle Price in All Conditions		
		FAIR Rs.69,791 - Rs.74,108		
(VERY GOOD Rs.71,938 - Rs.76,388		
	12,208 🛱 2018	EXCELLENT Rs.73,012 - Rs.77,528		
Vehicle Det	ails	Advanced Evaluation Conditions		
Make Model Year Trim KM Driven	Yamaha Fzs 2018 150CC 12,208 kms	GOOD Body And Frame, Brakes, Electrical,Engine,Suspension,Transmission,Wheel And Tyres		

Disclaimer

Color

The Orange Book Value or any pricing or valuation mentioned in the report is an indicative pricing, generated based on proprietary patented methodology of Droom and/ or its affiliates/partners/subsidiaries. The actual price of the vehicle/ mobile device may vary based on actual condition of the vehicle/ mobile device and several other parameters. Droom cannot be held responsible for any losses incurred or liabilities arising by the party relying on this report.



None



orange book value Resale ka MRP		UNBIASED	🗳 DATA DRIVEN	Pricing Corrincato
n bookhan motors.bikes@gma	a il.com			Order ID : 158128 15 May 2019
New Y	Vehicle Now	New Vehicle Price Then	Total Cost of Ownership	What Others Paid
Rs. 85,09	94	Rs. 94,033	Rs. 1,63,416	Rs. 78,000

2020

2021

2022

Rs.48,575

Rs.44,766

Rs.34,357

Rs.53,975

Rs.49,743

Rs.38,177

Disclaimer

2020

2021

2022





India's First & Only Algorithmic Pricing Engine for Used Automobiles

INDEPENDENT

DATA DRIVEN

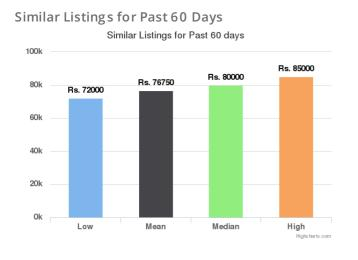


Order ID: 158128

15 May 2019

Saboo khan

skmotors.bikes@gmail.com



Similar Listings for Past 90 Days



Similar Listings for Lifetime

Similar Listings for Lifetime

 125k

 100k

 Rs. 83512

 75k

 Rs. 62677

 50k

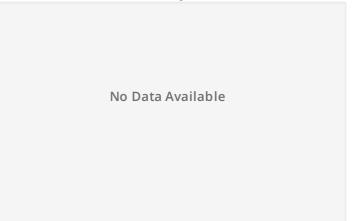
 25k

Mean

Median

High

Similar Orders for Past 60 Days



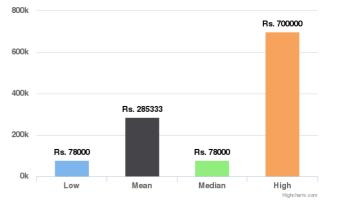
Similar Orders for Past 90 Days

Similar Orders for Past 90 days



Similar Orders for Lifetime

Similar Orders for Lifetime



Disclaimer

Ok

Low







India's First & Only Algorithmic Pricing Engine for Used Automobiles

💣 DATA DRIVEN



skmotors.bikes@gmail.com

Order ID : 158128

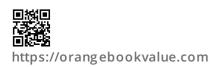
15 May 2019

Component Health Check

A vehicle undergoes enormous wear and tear with time. It is often imperative to inspect and replace parts of the vehicle on a timely basis to keep it in prime condition. These aspects often go unnoticed and become real pain points with time. Use the Component Health Check for maintaining your vehicle components without any hassles. It would provide the list of parts to be inspected every subsequent year based on their age to help you find out the parts needing replacement.



Disclaimer





DATA DRIVEN



Saboo khan

skmotors.bikes@gmail.com

Order ID : 158128

15 May 2019

Glossary

New Vehicle Price Now: This provides the current On-Road Price of a new vehicle of the same Make-Model-Trim

New Vehicle Price Then: This provides the On-Road Price of the vehicle at the time it was purchased in brand new condition.

Total Cost of Ownership: This provides the total cost of owning this vehicle which includes the cost of running this vehicle and its maintenance cost over the next 5 years

What Others Paid: This provides an estimated value of the price paid by others for a similar used vehicle. However, the final valuation provided might vary based on the city, condition of the car and many other factors.

Next 3 Year Depreciation of the Vehicle: This provides an estimated price that your used vehicle would fetch or an estimated price that you would have to pay for a similar vehicle over the next 3 years.

Similar Listings for Past 60 days/Past 90 days/Lifetime: This provides some data points regarding similar vehicles that have been listed on Droom in the respective duration. Low and High provide the Lowest and the Highest Values Quoted for similar vehicles whereas Mean and Median indicate the average and median values.

Similar Orders for Past 60 days/Past 90 days/Lifetime: This provides some data points regarding similar vehicles that have been sold on Droom in the respective duration. Low and High provide the Lowest and the Highest Values at which similar vehicles have been sold whereas Mean and Median indicate the average and median values.

Component Health Check: This provides a list of parts that are advised to be inspected every subsequent year based on their age. This would help you find out the parts needing maintenance/replacement.

Disclaimer

