

India's First & Only Algorithmic Pricing Engine for Used Automobiles

INDEPENDENT

DATA DRIVEN



iklesh AGAR Kleshagarwal@gm			Order ID : 15 17 Ma		
6000		Automobile from dealer in good condition is valued at Rs. 37,167 - Rs. 39,466			
Bajaj Aven	ger 2013 220 CC		Vehicle Price in All Conditions		
			FAIR Rs.36,603 - Rs.38,868		
24			VERY GOOD Rs.37,730 - Rs.40,063		
	A 50,000 🛱 2013		EXCELLENT Rs.38,293 - Rs.40,661		
Vehicle De	tails		Advanced Evaluation Conditions		
Make	Bajaj	(GOOD		
			Body And Frame, Brakes, Electrical Engine Suspension Transmission Wheel Ar		
Model	Avenger		-		
Model Year	Avenger 2013	E	Body And Frame, Brakes, Electrical,Engine,Suspension,Transmission,Wheel Ar Tyres		
	-	E	Electrical,Engine,Suspension,Transmission,Wheel Ar		
Year	2013	E	Electrical,Engine,Suspension,Transmission,Wheel Ar		
Year Trim	2013 220CC	E	Electrical,Engine,Suspension,Transmission,Wheel Ar		
Year Trim KM Driven	2013 220CC 50,000 kms	E	Electrical,Engine,Suspension,Transmission,Wheel Ar		
Year Trim KM Driven City	2013 220CC 50,000 kms Hyderabad	E	Electrical,Engine,Suspension,Transmission,Wheel Ar		

Disclaimer





ORANGE BOOK VALUE Resale ka MRP	India's First &		ngine for Used Automobiles	Pricing Cortencate
Niklesh AGAR nikleshagarwal@gm				Order ID : 158740 17 May 2019
	Vehicle Now 69	New Vehicle Price Then Rs. 84,410	Total Cost of Ownership Rs. 1,21,432	What Others Paid Rs. 45,535
Next 3 Yea	r Depreciation c	of Vehicle		
Estimated Buying Price From Dealer			Estimated Selling Price T	o Dealer

2020

2021

2022

Rs.29,474

Rs.26,348

Rs.23,360

Rs.32,748

Rs.29,274

Rs.25,954

Disclaimer

2020

2021

2022







INDEPENDENT

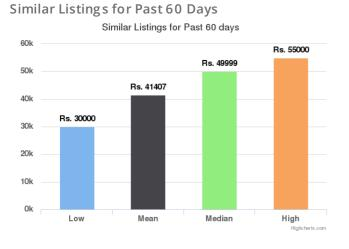
UNBIASED 🔗 DATA DRIVEN

10k



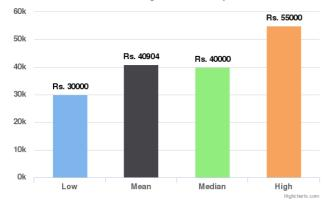
Niklesh AGARWAL

nikleshagarwal@gmail.com



Similar Listings for Past 90 Days

Similar Listings for Past 90 days



Similar Listings for Lifetime Similar Listings for Lifetime

100k 80k Rs. 78000 60k 40k Rs. 44733 Rs. 39335 20k Rs. 27000 0k Low Mean Median High Highchards.com



Ok Low Mean Median

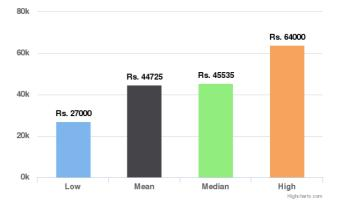
Similar Orders for Past 90 Days

Similar Orders for Past 90 days



Similar Orders for Lifetime

Similar Orders for Lifetime



Disclaimer

The Orange Book Value or any pricing or valuation mentioned in the report is an indicative pricing, generated based on proprietary patented methodology of Droom and/ or its affiliates/partners/subsidiaries. The actual price of the vehicle/ mobile device may vary based on actual condition of the vehicle/ mobile device and several other parameters. Droom cannot be held responsible for any losses incurred or liabilities arising by the party relying on this report.





Order ID : 158740

High

17 May 2019



India's First & Only Algorithmic Pricing Engine for Used Automobiles

DATA DRIVEN



Niklesh AGARWAL

nikleshagarwal@gmail.com

Order ID : 158740

17 May 2019

Component Health Check

A vehicle undergoes enormous wear and tear with time. It is often imperative to inspect and replace parts of the vehicle on a timely basis to keep it in prime condition. These aspects often go unnoticed and become real pain points with time. Use the Component Health Check for maintaining your vehicle components without any hassles. It would provide the list of parts to be inspected every subsequent year based on their age to help you find out the parts needing replacement.



Disclaimer





DATA DRIVEN



Niklesh AGARWAL

nikleshagarwal@gmail.com

Order ID : 158740

17 May 2019

Glossary

New Vehicle Price Now: This provides the current On-Road Price of a new vehicle of the same Make-Model-Trim

New Vehicle Price Then: This provides the On-Road Price of the vehicle at the time it was purchased in brand new condition.

Total Cost of Ownership: This provides the total cost of owning this vehicle which includes the cost of running this vehicle and its maintenance cost over the next 5 years

What Others Paid: This provides an estimated value of the price paid by others for a similar used vehicle. However, the final valuation provided might vary based on the city, condition of the car and many other factors.

Next 3 Year Depreciation of the Vehicle: This provides an estimated price that your used vehicle would fetch or an estimated price that you would have to pay for a similar vehicle over the next 3 years.

Similar Listings for Past 60 days/Past 90 days/Lifetime: This provides some data points regarding similar vehicles that have been listed on Droom in the respective duration. Low and High provide the Lowest and the Highest Values Quoted for similar vehicles whereas Mean and Median indicate the average and median values.

Similar Orders for Past 60 days/Past 90 days/Lifetime: This provides some data points regarding similar vehicles that have been sold on Droom in the respective duration. Low and High provide the Lowest and the Highest Values at which similar vehicles have been sold whereas Mean and Median indicate the average and median values.

Component Health Check: This provides a list of parts that are advised to be inspected every subsequent year based on their age. This would help you find out the parts needing maintenance/replacement.

Disclaimer

