

India's First & Only Algorithmic Pricing Engine for Used Automobiles

INDEPENDENT

UNBIASED

DATA DRIVEN



anmeet Sing	-		<b>Order ID : 15</b> 17 M		
GOOD			m dealer in good condition is valued at 8,586 - Rs. 3,27,674		
Honda City 2010 1.5 S MT			Vehicle Price in All Conditions		
ć			FAIR Rs.3,00,871 - Rs.3,19,482		
			VERY GOOD Rs.3,16,300 - Rs.3,35,865		
	<b>A</b> 70,558 🛱 2010		EXCELLENT Rs.3,24,015 - Rs.3,44,057		
Vehicle De	tails		Advanced Evaluation Conditions		
Make	Honda		<b>GOOD</b> Transmission, Suspension, Steering, Frame, Engine, Electrical, Car Interior, Car Exterior, Brakes, AC		
Model	City				
Year	2010				
Trim	1.5 S MT				
KM Driven	70,558 kms				
City	Delhi				
Owner	One				
Accident	None				

## Disclaimer





ORANGE BOOK VALUE Resale ka MRP	India's First & Only	Algorithmic Pricing	g Engine for Used Automobiles	Certificate
<b>Manmeet Sin</b> kaurramandeepjas	•			<b>Order ID : 158781</b> 17 May 2019
	vVehicle e Now	New Vehicle Price Then	Total Cost of Ownership	What Others Paid
<b>Rs. 9,2</b> 3	3,602	Rs. 9,19,926	Rs. 3,92,671	Rs. 3,33,000
	ar Depreciation of Ve uying Price From Dea		Estimated Selling Price	To Dealer

2020

2021

2022

Rs.2,75,413

Rs.2,58,618

Rs.2,41,803

#### Disclaimer

2020

2021

2022

The Orange Book Value or any pricing or valuation mentioned in the report is an indicative pricing, generated based on proprietary patented methodology of Droom and/ or its affiliates/partners/subsidiaries. The actual price of the vehicle/ mobile device may vary based on actual condition of the vehicle/ mobile device and several other parameters. Droom cannot be held responsible for any losses incurred or liabilities arising by the party relying on this report.





Rs.2,47,872

Rs.2,32,757

Rs.2,17,622



INDEPENDENT

💣 DATA DRIVEN



### **Manmeet Singh**

kaurramandeepjas@gmail.com

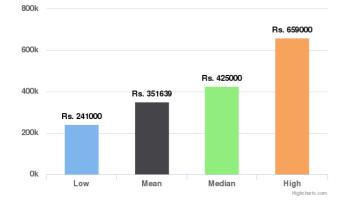
Order ID : 158781

17 May 2019



### Similar Listings for Past 90 Days

Similar Listings for Past 90 days

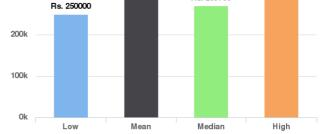


# Similar Listings for Lifetime

Similar Listings for Lifetime

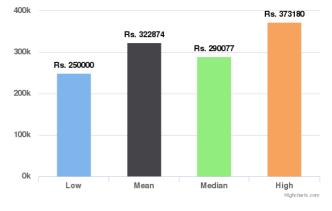


# Similar Orders for Past 60 Days Similar Orders for Past 60 days 400k Rs. 373180 Rs. 318733 300k Rs. 269780 Rs. 269780



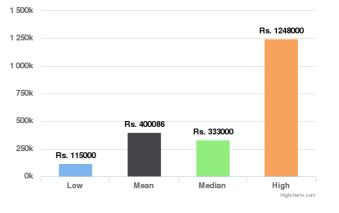
## Similar Orders for Past 90 Days

Similar Orders for Past 90 days



# Similar Orders for Lifetime

Similar Orders for Lifetime



# Disclaimer





India's First & Only Algorithmic Pricing Engine for Used Automobiles

S DATA DRIVEN



#### **Manmeet Singh**

kaurramandeepjas@gmail.com

Order ID : 158781

17 May 2019

# **Component Health Check**

A vehicle undergoes enormous wear and tear with time. It is often imperative to inspect and replace parts of the vehicle on a timely basis to keep it in prime condition. These aspects often go unnoticed and become real pain points with time. Use the Component Health Check for maintaining your vehicle components without any hassles. It would provide the list of parts to be inspected every subsequent year based on their age to help you find out the parts needing replacement.



#### Disclaimer





DATA DRIVEN



Manmeet Singh

kaurramandeepjas@gmail.com

Order ID : 158781

17 May 2019

## Glossary

New Vehicle Price Now: This provides the current On-Road Price of a new vehicle of the same Make-Model-Trim

**New Vehicle Price Then:** This provides the On-Road Price of the vehicle at the time it was purchased in brand new condition.

**Total Cost of Ownership:** This provides the total cost of owning this vehicle which includes the cost of running this vehicle and its maintenance cost over the next 5 years

**What Others Paid:** This provides an estimated value of the price paid by others for a similar used vehicle. However, the final valuation provided might vary based on the city, condition of the car and many other factors.

**Next 3 Year Depreciation of the Vehicle:** This provides an estimated price that your used vehicle would fetch or an estimated price that you would have to pay for a similar vehicle over the next 3 years.

**Similar Listings for Past 60 days/Past 90 days/Lifetime:** This provides some data points regarding similar vehicles that have been listed on Droom in the respective duration. Low and High provide the Lowest and the Highest Values Quoted for similar vehicles whereas Mean and Median indicate the average and median values.

**Similar Orders for Past 60 days/Past 90 days/Lifetime:** This provides some data points regarding similar vehicles that have been sold on Droom in the respective duration. Low and High provide the Lowest and the Highest Values at which similar vehicles have been sold whereas Mean and Median indicate the average and median values.

**Component Health Check:** This provides a list of parts that are advised to be inspected every subsequent year based on their age. This would help you find out the parts needing maintenance/replacement.

## Disclaimer

