

India's First & Only Algorithmic Pricing Engine for Used Automobiles

INDEPENDENT

UNBIASED

S DATA DRIVEN



arsvenkat26@g	mail.com	Order ID : 15947 20 May 201		
6000		Automobile from dealer in good condition is valued at Rs. 4,96,511 - Rs. 5,27,223		
Toyota Co	rolla Altis 2009 1.8 VL AT	Vehicle Price in All Conditions		
5		FAIR Rs.4,84,098 - Rs.5,14,042		
		VERY GOOD Rs.5,08,923 - Rs.5,40,403		
	1 90,000 🛱 2009	EXCELLENT Rs.5,21,336 - Rs.5,53,584		
Vehicle De	tails	Advanced Evaluation Conditions		
Vehicle De Make	tails Toyota	Advanced Evaluation Conditions		
		GOOD Transmission, Suspension, Steering, Frame, Engine,		
Make	Toyota	GOOD		
Make Model	Toyota Corolla Altis	GOOD Transmission, Suspension, Steering, Frame, Engine,		
Make Model Year	Toyota Corolla Altis 2009	GOOD Transmission, Suspension, Steering, Frame, Engine,		
Make Model Year Trim	Toyota Corolla Altis 2009 1.8 VL AT	GOOD Transmission, Suspension, Steering, Frame, Engine,		
Make Model Year Trim KM Driven	Toyota Corolla Altis 2009 1.8 VL AT 90,000 kms	GOOD Transmission, Suspension, Steering, Frame, Engine,		

Disclaimer

Color

The Orange Book Value or any pricing or valuation mentioned in the report is an indicative pricing, generated based on proprietary patented methodology of Droom and/ or its affiliates/partners/subsidiaries. The actual price of the vehicle/ mobile device may vary based on actual condition of the vehicle/ mobile device and several other parameters. Droom cannot be held responsible for any losses incurred or liabilities arising by the party relying on this report.



None



⊙BV	India's First & Only Algorithmic Pricing Engine for Used Automobiles			TRUSTED BY
Resale ka MRP	independent	UNBIASED	📌 DATA DRIVEN	Pricing Cartificates INDIANS
Venkat. citycarsvenkat26@g	g ma il.c o m			Order ID : 159470 20 May 2019
New	Vehicle	New Vehicle	Total Cost of	What Others
	e Now	Price Then Rs. 15,47,830	Rs. 6,52,826	Paid Rs. 4,70,000

Next 3 Year Depreciation of Vehicle						
Estimated Buying Price From Dealer		Estimated Selling Price To Dealer				
2020	Rs.4,76,110	2020	Rs.4,28,477			
2021	Rs.4,46,623	2021	Rs.4,01,940			
2022	Rs.4,02,408	2022	Rs.3,62,148			

Disclaimer





ORANGE BOOK VALUE Resale ka MRP

India's First & Only Algorithmic Pricing Engine for Used Automobiles

INDEPENDENT

S DATA DRIVEN



Order ID: 159470

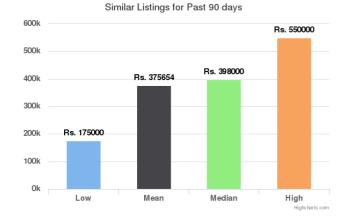
20 May 2019

Venkat.

citycarsvenkat26@gmail.com



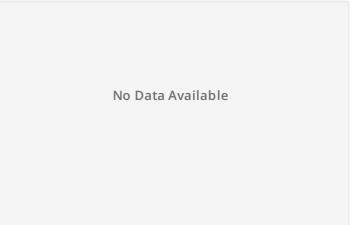
Similar Listings for Past 90 Days



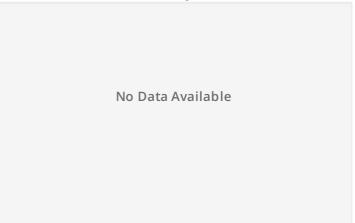
Similar Listings for Lifetime



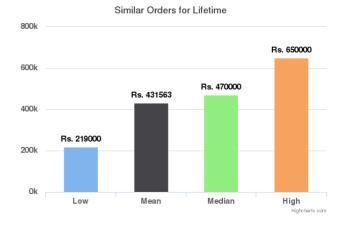
Similar Orders for Past 60 Days



Similar Orders for Past 90 Days



Similar Orders for Lifetime



Disclaimer





India's First & Only Algorithmic Pricing Engine for Used Automobiles

INDEPENDENT

S DATA DRIVEN



Order ID : 159470

20 May 2019

Component Health Check

A vehicle undergoes enormous wear and tear with time. It is often imperative to inspect and replace parts of the vehicle on a timely basis to keep it in prime condition. These aspects often go unnoticed and become real pain points with time. Use the Component Health Check for maintaining your vehicle components without any hassles. It would provide the list of parts to be inspected every subsequent year based on their age to help you find out the parts needing replacement.



Disclaimer





DATA DRIVEN



Venkat.

citycarsvenkat26@gmail.com

Order ID : 159470

20 May 2019

Glossary

New Vehicle Price Now: This provides the current On-Road Price of a new vehicle of the same Make-Model-Trim

New Vehicle Price Then: This provides the On-Road Price of the vehicle at the time it was purchased in brand new condition.

Total Cost of Ownership: This provides the total cost of owning this vehicle which includes the cost of running this vehicle and its maintenance cost over the next 5 years

What Others Paid: This provides an estimated value of the price paid by others for a similar used vehicle. However, the final valuation provided might vary based on the city, condition of the car and many other factors.

Next 3 Year Depreciation of the Vehicle: This provides an estimated price that your used vehicle would fetch or an estimated price that you would have to pay for a similar vehicle over the next 3 years.

Similar Listings for Past 60 days/Past 90 days/Lifetime: This provides some data points regarding similar vehicles that have been listed on Droom in the respective duration. Low and High provide the Lowest and the Highest Values Quoted for similar vehicles whereas Mean and Median indicate the average and median values.

Similar Orders for Past 60 days/Past 90 days/Lifetime: This provides some data points regarding similar vehicles that have been sold on Droom in the respective duration. Low and High provide the Lowest and the Highest Values at which similar vehicles have been sold whereas Mean and Median indicate the average and median values.

Component Health Check: This provides a list of parts that are advised to be inspected every subsequent year based on their age. This would help you find out the parts needing maintenance/replacement.

Disclaimer

