

India's First & Only Algorithmic Pricing Engine for Used Automobiles

INDEPENDENT

UNBIASED

S DATA DRIVEN



lithun R m.preownedcars@	g mail.com	Order ID : 16008 22 May 20				
GOOD	Automobile from dealer in good condition is valued at Rs. 1,69,693 - Rs. 1,80,189					
Hyundai Sa	antro Xing 2011 GLS	Vehicle Price in All Conditions				
A		FAIR Rs.1,65,451 - Rs.1,75,685				
C		VERY GOOD Rs.1,73,936 - Rs.1,84,695				
	A 74,000 🛱 2011	EXCELLENT Rs.1,78,178 - Rs.1,89,199				
Vehicle De	tails	Advanced Evaluation Conditions				
Make	Hyundai	GOOD				
Model	Santro Xing	Transmission, Suspension, Steering, Frame, Engine, Electrical, Car Interior, Car Exterior, Brakes, AC				
Year	2011					
Trim	GLS					
KM Driven	74,000 kms					
City	Bangalore					
Owner	One					
Accident	None					

Disclaimer

Color

The Orange Book Value or any pricing or valuation mentioned in the report is an indicative pricing, generated based on proprietary patented methodology of Droom and/ or its affiliates/partners/subsidiaries. The actual price of the vehicle/ mobile device may vary based on actual condition of the vehicle/ mobile device and several other parameters. Droom cannot be held responsible for any losses incurred or liabilities arising by the party relying on this report.



None





Rs. 4,43,525

India's First & Only Algorithmic Pricing Engine for Used Automobiles

🚸 INDEPENDENT

UNBIASED

🗳 DATA DRIVEN

Rs. 3,14,304



Order ID : 160086

22 May 2019

Mithun R sm.preownedcars@gmail.com			
New Vehicle	New Vehicle	Total Cost of	٩
Price Now	Price Then	Ownership	

Rs. 4,01,714

What Others Paid Rs. 2,17,500

Next 3 Year Depreciation of Vehicle						
Estimated Buying Price From Dealer		Estimated Selling Price To Dealer				
2020	Rs.1,45,351	2020	Rs.1,30,816			
2021	Rs.1,29,641	2021	Rs.1,16,677			
2022	Rs.1,21,917	2022	Rs.1,09,725			

Disclaimer







ND EP END ENT

DATA DRIVEN

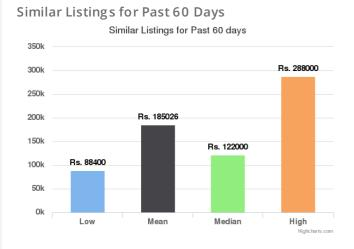


Mithun R

sm.preownedcars@gmail.com

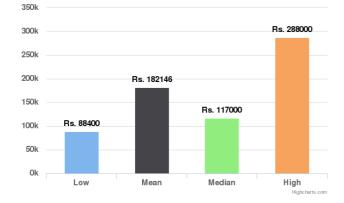
Order ID : 160086

22 May 2019



Similar Listings for Past 90 Days

Similar Listings for Past 90 days

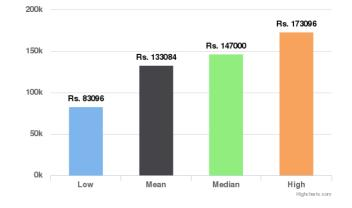


Similar Listings for Lifetime

Similar Listings for Lifetime



Similar Orders for Past 60 Days Similar Orders for Past 60 days



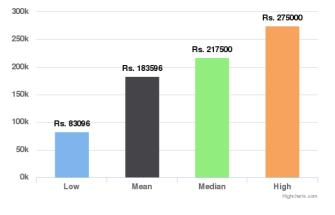
Similar Orders for Past 90 Days

Similar Orders for Past 90 days



Similar Orders for Lifetime

Similar Orders for Lifetime



Disclaimer





India's First & Only Algorithmic Pricing Engine for Used Automobiles

💣 DATA DRIVEN



Order ID : 160086

22 May 2019

Component Health Check

A vehicle undergoes enormous wear and tear with time. It is often imperative to inspect and replace parts of the vehicle on a timely basis to keep it in prime condition. These aspects often go unnoticed and become real pain points with time. Use the Component Health Check for maintaining your vehicle components without any hassles. It would provide the list of parts to be inspected every subsequent year based on their age to help you find out the parts needing replacement.



Disclaimer





DATA DRIVEN



Mithun R

sm.preownedcars@gmail.com

Order ID : 160086

22 May 2019

Glossary

New Vehicle Price Now: This provides the current On-Road Price of a new vehicle of the same Make-Model-Trim

New Vehicle Price Then: This provides the On-Road Price of the vehicle at the time it was purchased in brand new condition.

Total Cost of Ownership: This provides the total cost of owning this vehicle which includes the cost of running this vehicle and its maintenance cost over the next 5 years

What Others Paid: This provides an estimated value of the price paid by others for a similar used vehicle. However, the final valuation provided might vary based on the city, condition of the car and many other factors.

Next 3 Year Depreciation of the Vehicle: This provides an estimated price that your used vehicle would fetch or an estimated price that you would have to pay for a similar vehicle over the next 3 years.

Similar Listings for Past 60 days/Past 90 days/Lifetime: This provides some data points regarding similar vehicles that have been listed on Droom in the respective duration. Low and High provide the Lowest and the Highest Values Quoted for similar vehicles whereas Mean and Median indicate the average and median values.

Similar Orders for Past 60 days/Past 90 days/Lifetime: This provides some data points regarding similar vehicles that have been sold on Droom in the respective duration. Low and High provide the Lowest and the Highest Values at which similar vehicles have been sold whereas Mean and Median indicate the average and median values.

Component Health Check: This provides a list of parts that are advised to be inspected every subsequent year based on their age. This would help you find out the parts needing maintenance/replacement.

Disclaimer

