

India's First & Only Algorithmic Pricing Engine for Used Automobiles

INDEPENDENT

OATA DRIVEN



Amit Malhotra **Order ID: 160193** amitunitedcars@gmail.com 22 May 2019 Automobile from dealer in good condition is valued at Rs. 6,04,535 - Rs. 6,41,929 Hyundai Verna 2015 FLUIDIC 1.6 SX VT VT OPT **Vehicle Price in All Conditions** FAIR Rs.5,89,422 - Rs.6,25,881 VERY GOOD Rs.6,19,649 - Rs.6,57,977 EXCELLENT Rs.6,34,762 - Rs.6,74,026 **A** 41.000 2015 **Vehicle Details Advanced Evaluation Conditions** Make Hyundai GOOD Transmission, Suspension, Steering, Frame, Engine, Model Verna Electrical, Car Interior, Car Exterior, Brakes, AC Year 2015 FLUIDIC 1.6 SX VT VT OPT Trim 41,000 kms **KM** Driven Delhi City Owner One

Disclaimer

Accident

Color

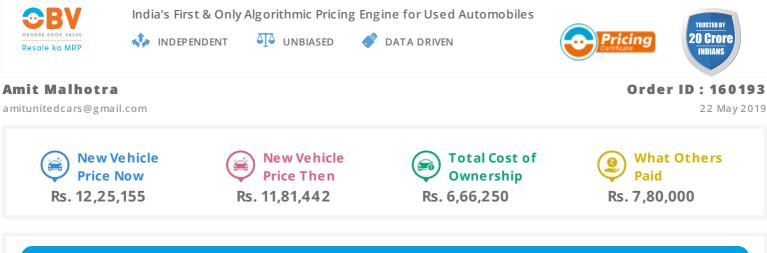
The Orange Book Value or any pricing or valuation mentioned in the report is an indicative pricing, generated based on proprietary patented methodology of Droom and/ or its affiliates/partners/subsidiaries. The actual price of the vehicle/ mobile device may vary based on actual condition of the vehicle/ mobile device and several other parameters. Droom cannot be held responsible for any losses incurred or liabilities arising by the party relying on this report.



None

None





Next 3 Year Depreciation of Vehicle			
Estimated Buying Price From Dealer		Estimated Selling Price To Dealer	
2020	Rs.5,52,492	2020	Rs.4,97,230
2021	Rs.4,92,075	2021	Rs.4,42,856
2022	Rs.4,40,520	2022	Rs.3,96,458

Disclaimer







NDEPENDENT

UNBIASED 🔗 DATA DRIVEN



Amit Malhotra

amitunitedcars@gmail.com

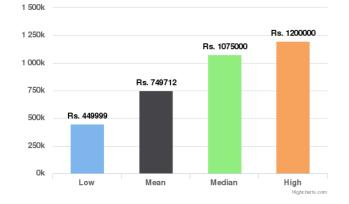
Order ID : 160193

22 May 2019



Similar Listings for Past 90 Days

Similar Listings for Past 90 days

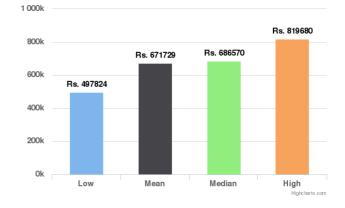


Similar Listings for Lifetime

Similar Listings for Lifetime



Similar Orders for Past 60 Days Similar Orders for Past 60 days



Similar Orders for Past 90 Days

Similar Orders for Past 90 days



Similar Orders for Lifetime

Similar Orders for Lifetime



- a service by droom in

Disclaimer





India's First & Only Algorithmic Pricing Engine for Used Automobiles

💣 DATA DRIVEN



Amit Malhotra

amitunitedcars@gmail.com

Order ID : 160193

22 May 2019

Component Health Check

A vehicle undergoes enormous wear and tear with time. It is often imperative to inspect and replace parts of the vehicle on a timely basis to keep it in prime condition. These aspects often go unnoticed and become real pain points with time. Use the Component Health Check for maintaining your vehicle components without any hassles. It would provide the list of parts to be inspected every subsequent year based on their age to help you find out the parts needing replacement.



Disclaimer





DATA DRIVEN



Amit Malhotra

a mitunited cars@gmail.com

Order ID : 160193

22 May 2019

Glossary

New Vehicle Price Now: This provides the current On-Road Price of a new vehicle of the same Make-Model-Trim

New Vehicle Price Then: This provides the On-Road Price of the vehicle at the time it was purchased in brand new condition.

Total Cost of Ownership: This provides the total cost of owning this vehicle which includes the cost of running this vehicle and its maintenance cost over the next 5 years

What Others Paid: This provides an estimated value of the price paid by others for a similar used vehicle. However, the final valuation provided might vary based on the city, condition of the car and many other factors.

Next 3 Year Depreciation of the Vehicle: This provides an estimated price that your used vehicle would fetch or an estimated price that you would have to pay for a similar vehicle over the next 3 years.

Similar Listings for Past 60 days/Past 90 days/Lifetime: This provides some data points regarding similar vehicles that have been listed on Droom in the respective duration. Low and High provide the Lowest and the Highest Values Quoted for similar vehicles whereas Mean and Median indicate the average and median values.

Similar Orders for Past 60 days/Past 90 days/Lifetime: This provides some data points regarding similar vehicles that have been sold on Droom in the respective duration. Low and High provide the Lowest and the Highest Values at which similar vehicles have been sold whereas Mean and Median indicate the average and median values.

Component Health Check: This provides a list of parts that are advised to be inspected every subsequent year based on their age. This would help you find out the parts needing maintenance/replacement.

Disclaimer

