

India's First & Only Algorithmic Pricing Engine for Used Automobiles

INDEPENDENT

UNBIASED

DATA DRIVEN



arish arora ora.harish88@gmail.com		Order ID : 1604 23 May 2		
6000		Automobile from dealer in good condition is valued at Rs. 1,13,227 - Rs. 1,20,231		
Royal Enfield Classic 2016 350CC		Vehicle Price in All Conditions		
		FAIR Rs.1,11,512 - Rs.1,18,409		
		VERY GOOD Rs.1,14,943 - Rs.1,22,053		
	▲ 6,420 [™] 2016	EXCELLENT Rs.1,16,658 - Rs.1,23,874		
Vehicle De	tails	Advanced Evaluation Conditions		
Vehicle De Make	tails Royal Enfield	Advanced Evaluation Conditions		
		GOOD Body And Frame, Brakes,		
Make	Royal Enfield	GOOD		
Make Model	Royal Enfield Classic	GOOD Body And Frame, Brakes, Electrical,Engine,Suspension,Transmission,Wheel And		
Make Model Year	Royal Enfield Classic 2016	GOOD Body And Frame, Brakes, Electrical,Engine,Suspension,Transmission,Wheel And		
Make Model Year Trim	Royal Enfield Classic 2016 350CC	GOOD Body And Frame, Brakes, Electrical,Engine,Suspension,Transmission,Wheel And		
Make Model Year Trim KM Driven	Royal Enfield Classic 2016 350CC 6,420 kms	GOOD Body And Frame, Brakes, Electrical,Engine,Suspension,Transmission,Wheel And		
Make Model Year Trim KM Driven City	Royal Enfield Classic 2016 350CC 6,420 kms Delhi	GOOD Body And Frame, Brakes, Electrical,Engine,Suspension,Transmission,Wheel And		

Disclaimer





ORANGE BOOK VALUE Resale ka MRP	India's Firs		Engine for Used Automobiles	Cartificate
Harish arora arora.harish88@gm	na il.com			Order ID : 160488 23 May 2019
	Vehicle Now ,743	New Vehicle Price Then Rs. 1,43,743	Total Cost of Ownership Rs. 1,02,746	What Others Paid Rs. 1,22,180
Next 3 Yea	r Depreciatio Jying Price Fr		Estimated Selling Price To	o Dealer
2020	, ,		2020	

Estimated Buying Price From DealerEstimated Selling Price To Dealer2020Rs.1,06,16120202021Rs.99,96020212022Rs.88,57720222022Rs.88,577Rs.79,718

Disclaimer







independent

💣 DATA DRIVEN

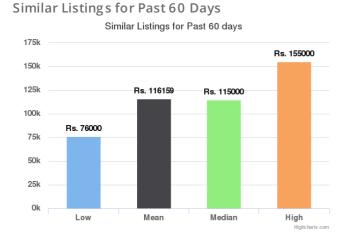


Harish arora

arora.harish88@gmail.com

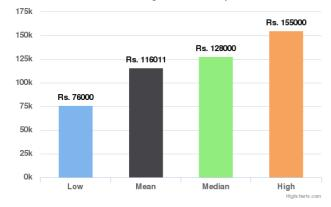
Order ID : 160488

23 May 2019



Similar Listings for Past 90 Days

Similar Listings for Past 90 days



Similar Listings for Lifetime Similar Listings for Lifetime

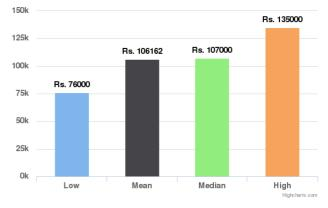
200k Rs. 190000 150k Rs. 124683 100k Rs. 58000 50k Low Mean Median High Highcharts.com

Similar Orders for Past 60 Days Similar Orders for Past 60 days



Similar Orders for Past 90 Days

Similar Orders for Past 90 days



Similar Orders for Lifetime

Similar Orders for Lifetime



Disclaimer







India's First & Only Algorithmic Pricing Engine for Used Automobiles

S DATA DRIVEN



arora.harish88@gmail.com

Order ID : 160488

23 May 2019

Component Health Check

A vehicle undergoes enormous wear and tear with time. It is often imperative to inspect and replace parts of the vehicle on a timely basis to keep it in prime condition. These aspects often go unnoticed and become real pain points with time. Use the Component Health Check for maintaining your vehicle components without any hassles. It would provide the list of parts to be inspected every subsequent year based on their age to help you find out the parts needing replacement.



Disclaimer





DATA DRIVEN



Harish arora

arora.harish88@gmail.com

Order ID : 160488

23 May 2019

Glossary

New Vehicle Price Now: This provides the current On-Road Price of a new vehicle of the same Make-Model-Trim

New Vehicle Price Then: This provides the On-Road Price of the vehicle at the time it was purchased in brand new condition.

Total Cost of Ownership: This provides the total cost of owning this vehicle which includes the cost of running this vehicle and its maintenance cost over the next 5 years

What Others Paid: This provides an estimated value of the price paid by others for a similar used vehicle. However, the final valuation provided might vary based on the city, condition of the car and many other factors.

Next 3 Year Depreciation of the Vehicle: This provides an estimated price that your used vehicle would fetch or an estimated price that you would have to pay for a similar vehicle over the next 3 years.

Similar Listings for Past 60 days/Past 90 days/Lifetime: This provides some data points regarding similar vehicles that have been listed on Droom in the respective duration. Low and High provide the Lowest and the Highest Values Quoted for similar vehicles whereas Mean and Median indicate the average and median values.

Similar Orders for Past 60 days/Past 90 days/Lifetime: This provides some data points regarding similar vehicles that have been sold on Droom in the respective duration. Low and High provide the Lowest and the Highest Values at which similar vehicles have been sold whereas Mean and Median indicate the average and median values.

Component Health Check: This provides a list of parts that are advised to be inspected every subsequent year based on their age. This would help you find out the parts needing maintenance/replacement.

Disclaimer

