

INDEPENDENT

💣 data driven



Order ID : 161349

26 May 2019



Automobile from dealer in good condition is valued at **Rs. 98,842 - Rs. 1,04,956**

Tys Apache Rtr 2019 200 4V CARBURETOR
ZACE EDITION 2.0Vehicle Price in All ConditionsVehicle Price in All ConditionsImage: Second Second

Make	Tvs
Model	Apache Rtr
Year	2019
Trim	200 4V CARBURET OR RACE EDITION 2.0
KM Driven	6,342 kms
City	Delhi
Owner	One
Accident	None
Color	None

GOOD

Body And Frame, Brakes, Electrical,Engine,Suspension,Transmission,Wheel And Tyres

Disclaimer





CRANGE BOOK VALUE Resale ka MRP	India's Firs	t & Only Algorithmic Pricing En NDENT 🎝 UNBIASED 🌖	gine for Used Automobiles	Cortificate	
				Order ID : 161349 26 May 2019	
				20 May 2019	
New Vertice	Vehicle Now	New Vehicle Price Then	Total Cost of Ownership	What Others Paid	
NA		Rs. 1,14,364	NA	Rs. 93,051	
Next 3 Year Depreciation of Vehicle					
Estimated Buying Price From Dealer			Estimated Selling Price To Dealer		
2020		Rs.94,659	2020	Rs.85,194	
2021		Rs.79,909	2021	Rs.71,919	
2022		Rs.68,598	2022	Rs.61,739	

Disclaimer





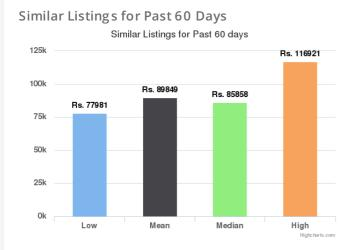
independent

🗳 DATA DRIVEN



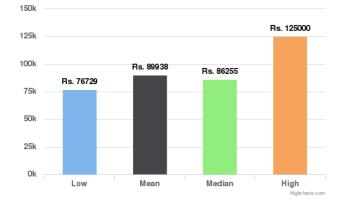
Order ID : 161349

26 May 2019



Similar Listings for Past 90 Days

Similar Listings for Past 90 days

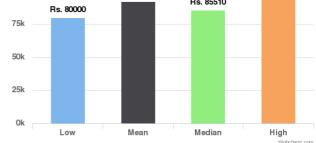


Similar Listings for Lifetime

Similar Listings for Lifetime



Similar Orders for Past 60 Days Similar Orders for Past 60 days 125k 100k Rs. 92303 Rs. 85510 75k



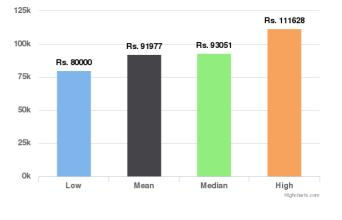
Similar Orders for Past 90 Days

Similar Orders for Past 90 days



Similar Orders for Lifetime

Similar Orders for Lifetime



Disclaimer

The Orange Book Value or any pricing or valuation mentioned in the report is an indicative pricing, generated based on proprietary patented methodology of Droom and/ or its affiliates/partners/subsidiaries. The actual price of the vehicle/ mobile device may vary based on actual condition of the vehicle/ mobile device and several other parameters. Droom cannot be held responsible for any losses incurred or liabilities arising by the party relying on this report.



- a service by drom .in



India's First & Only Algorithmic Pricing Engine for Used Automobiles

independent 🛛 🏧 Unbiased

🔗 DATA DRIVEN



Order ID : 161349

26 May 2019

Component Health Check

A vehicle undergoes enormous wear and tear with time. It is often imperative to inspect and replace parts of the vehicle on a timely basis to keep it in prime condition. These aspects often go unnoticed and become real pain points with time. Use the Component Health Check for maintaining your vehicle components without any hassles. It would provide the list of parts to be inspected every subsequent year based on their age to help you find out the parts needing replacement.



Disclaimer





DATA DRIVEN



Order ID : 161349

26 May 2019

Glossary

New Vehicle Price Now: This provides the current On-Road Price of a new vehicle of the same Make-Model-Trim

New Vehicle Price Then: This provides the On-Road Price of the vehicle at the time it was purchased in brand new condition.

Total Cost of Ownership: This provides the total cost of owning this vehicle which includes the cost of running this vehicle and its maintenance cost over the next 5 years

What Others Paid: This provides an estimated value of the price paid by others for a similar used vehicle. However, the final valuation provided might vary based on the city, condition of the car and many other factors.

Next 3 Year Depreciation of the Vehicle: This provides an estimated price that your used vehicle would fetch or an estimated price that you would have to pay for a similar vehicle over the next 3 years.

Similar Listings for Past 60 days/Past 90 days/Lifetime: This provides some data points regarding similar vehicles that have been listed on Droom in the respective duration. Low and High provide the Lowest and the Highest Values Quoted for similar vehicles whereas Mean and Median indicate the average and median values.

Similar Orders for Past 60 days/Past 90 days/Lifetime: This provides some data points regarding similar vehicles that have been sold on Droom in the respective duration. Low and High provide the Lowest and the Highest Values at which similar vehicles have been sold whereas Mean and Median indicate the average and median values.

Component Health Check: This provides a list of parts that are advised to be inspected every subsequent year based on their age. This would help you find out the parts needing maintenance/replacement.

Disclaimer

