

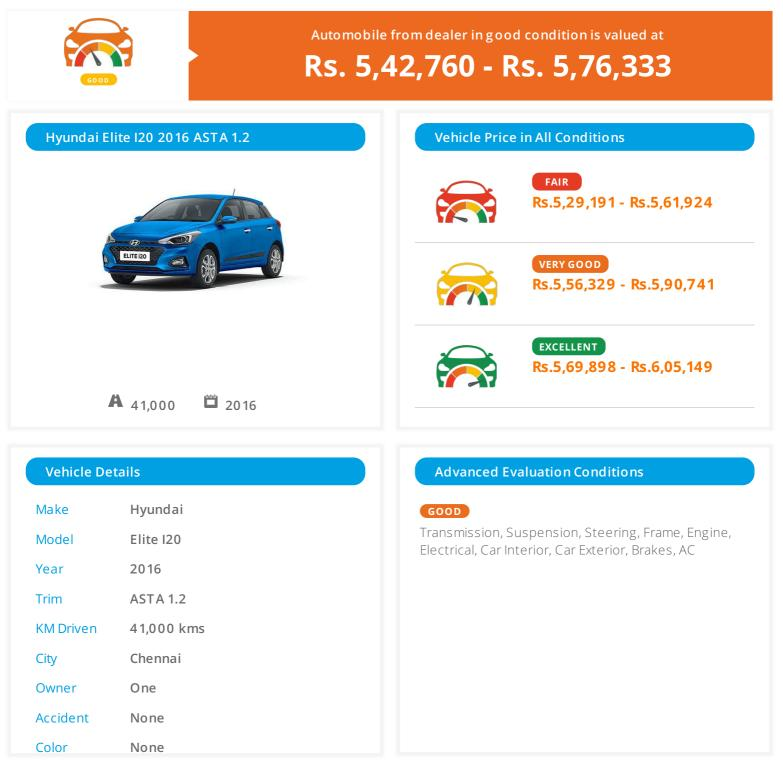
INDEPENDENT

🗳 DATA DRIVEN



Order ID : 162921

31 May 2019



Disclaimer





ORANGE BOOK VALUE Resale ka MRP	India's First	t & Only Algorithmic Pricing Er		Cartificate
				Order ID: 162921 31 May 2019
Rs. 7,56,3		New Vehicle Price Then Rs. 7,56,387	Total Cost of Ownership Rs. 6,74,729	What Others Paid Rs. 4,89,450
Next 3 Year Depreciation of Vehicle				
Estimated Buying Price From Dealer		Estimated Selling Price To	Dealer	
2020		Rs.4,85,513	2020	Rs.4,36,955
2021		Rs.4,02,182	2021	Rs.3,61,959
2022		Rs.3,48,925	2022	Rs.3,14,028

Disclaimer





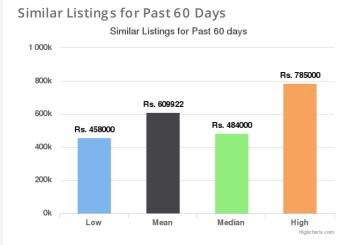
INDEPENDENT

🗳 DATA DRIVEN



Order ID : 162921

31 May 2019



Similar Listings for Past 90 Days

Similar Listings for Past 90 days



Similar Listings for Lifetime

Similar Listings for Lifetime

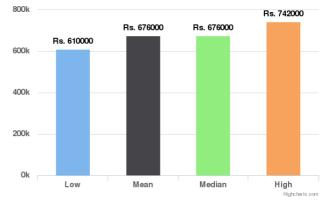


Similar Orders for Past 60 days 800k Rs. 742000 600k Rs. 676000 400k 200k Low Mean Median High Highchurts.com

Similar Orders for Past 90 Days

Similar Orders for Past 60 Days

Similar Orders for Past 90 days



Similar Orders for Lifetime

Similar Orders for Lifetime



Disclaimer







India's First & Only Algorithmic Pricing Engine for Used Automobiles

independent 🖓 Unbiased

S DATA DRIVEN



31 May 2019

Component Health Check

A vehicle undergoes enormous wear and tear with time. It is often imperative to inspect and replace parts of the vehicle on a timely basis to keep it in prime condition. These aspects often go unnoticed and become real pain points with time. Use the Component Health Check for maintaining your vehicle components without any hassles. It would provide the list of parts to be inspected every subsequent year based on their age to help you find out the parts needing replacement.



Disclaimer





DATA DRIVEN



Order ID : 162921

31 May 2019

Glossary

New Vehicle Price Now: This provides the current On-Road Price of a new vehicle of the same Make-Model-Trim

New Vehicle Price Then: This provides the On-Road Price of the vehicle at the time it was purchased in brand new condition.

Total Cost of Ownership: This provides the total cost of owning this vehicle which includes the cost of running this vehicle and its maintenance cost over the next 5 years

What Others Paid: This provides an estimated value of the price paid by others for a similar used vehicle. However, the final valuation provided might vary based on the city, condition of the car and many other factors.

Next 3 Year Depreciation of the Vehicle: This provides an estimated price that your used vehicle would fetch or an estimated price that you would have to pay for a similar vehicle over the next 3 years.

Similar Listings for Past 60 days/Past 90 days/Lifetime: This provides some data points regarding similar vehicles that have been listed on Droom in the respective duration. Low and High provide the Lowest and the Highest Values Quoted for similar vehicles whereas Mean and Median indicate the average and median values.

Similar Orders for Past 60 days/Past 90 days/Lifetime: This provides some data points regarding similar vehicles that have been sold on Droom in the respective duration. Low and High provide the Lowest and the Highest Values at which similar vehicles have been sold whereas Mean and Median indicate the average and median values.

Component Health Check: This provides a list of parts that are advised to be inspected every subsequent year based on their age. This would help you find out the parts needing maintenance/replacement.

Disclaimer



