











08 Jun 2019



Automobile from individual in excellent condition is valued at

Rs. 66,131 - Rs. 70,222

Bajaj Avenger 2017 CRUISE 220



A 4.000

2017

Vehicle Price in All Conditions



FAIR

Rs.63,213 - Rs.67,124



GOOD

Rs.64,186 - Rs.68,156



VERY GOOD

Rs.65,158 - Rs.69,189

Vehicle Details

Make Bajaj

Model Avenger

Year 2017

Trim CRUISE 220

KM Driven 4,000 kms

City Mumbai

Owner One

Accident None

Color None

Advanced Evaluation Conditions

EXCELLENT

Body And Frame, Brakes,

Electrical, Engine, Suspension, Transmission, Wheel And

Tyres

Disclaimer

















08 Jun 2019





Rs. 98,314





stimated Buying Price From Individual		Estimated Selling Price To Individual	
2020	Rs.54,798	2020	Rs.53,715
21	Rs.51,117	2021	Rs.50,107
22	Rs.41,255	2022	Rs.40,440

Disclaimer













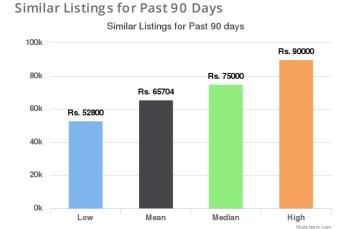


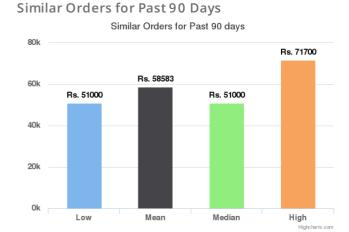


08 Jun 2019

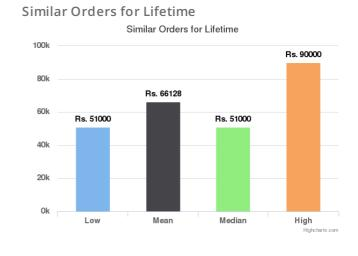


Similar Orders for Past 60 Days Similar Orders for Past 60 days 70k Rs. 62001 Rs. 58106 60k Rs. 56500 Rs. 51000 50k 40k 301 20k 10k 0k Low Mean Median High









Disclaimer











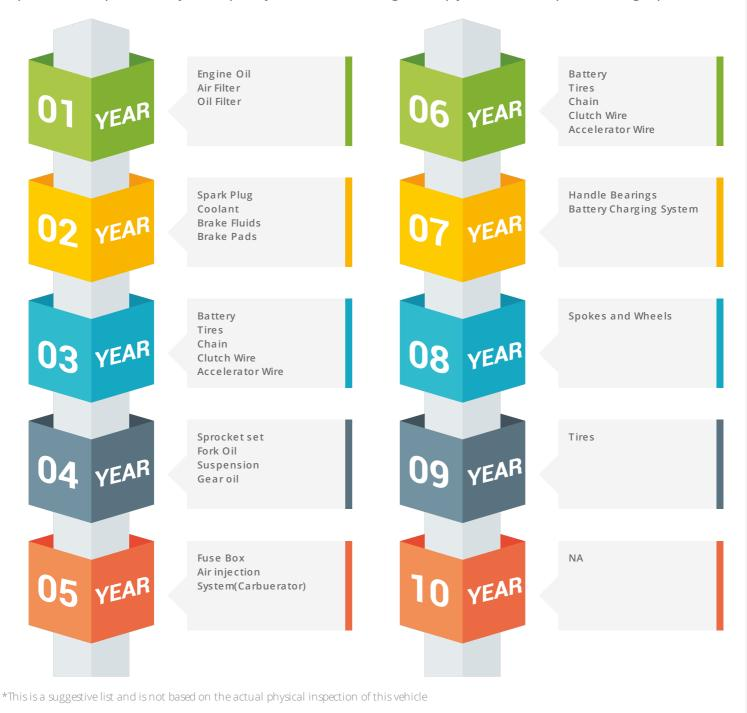




08 Jun 2019

Component Health Check

A vehicle undergoes enormous wear and tear with time. It is often imperative to inspect and replace parts of the vehicle on a timely basis to keep it in prime condition. These aspects often go unnoticed and become real pain points with time. Use the Component Health Check for maintaining your vehicle components without any hassles. It would provide the list of parts to be inspected every subsequent year based on their age to help you find out the parts needing replacement.



Disclaimer



















08 Jun 2019

Glossary

New Vehicle Price Now: This provides the current On-Road Price of a new vehicle of the same Make-Model-Trim **New Vehicle Price Then:** This provides the On-Road Price of the vehicle at the time it was purchased in brand new condition.

Total Cost of Ownership: This provides the total cost of owning this vehicle which includes the cost of running this vehicle and its maintenance cost over the next 5 years

What Others Paid: This provides an estimated value of the price paid by others for a similar used vehicle. However, the final valuation provided might vary based on the city, condition of the car and many other factors.

Next 3 Year Depreciation of the Vehicle: This provides an estimated price that your used vehicle would fetch or an estimated price that you would have to pay for a similar vehicle over the next 3 years.

Similar Listings for Past 60 days/Past 90 days/Lifetime: This provides some data points regarding similar vehicles that have been listed on Droom in the respective duration. Low and High provide the Lowest and the Highest Values Quoted for similar vehicles whereas Mean and Median indicate the average and median values.

Similar Orders for Past 60 days/Past 90 days/Lifetime: This provides some data points regarding similar vehicles that have been sold on Droom in the respective duration. Low and High provide the Lowest and the Highest Values at which similar vehicles have been sold whereas Mean and Median indicate the average and median values.

Component Health Check: This provides a list of parts that are advised to be inspected every subsequent year based on their age. This would help you find out the parts needing maintenance/replacement.

Disclaimer



