

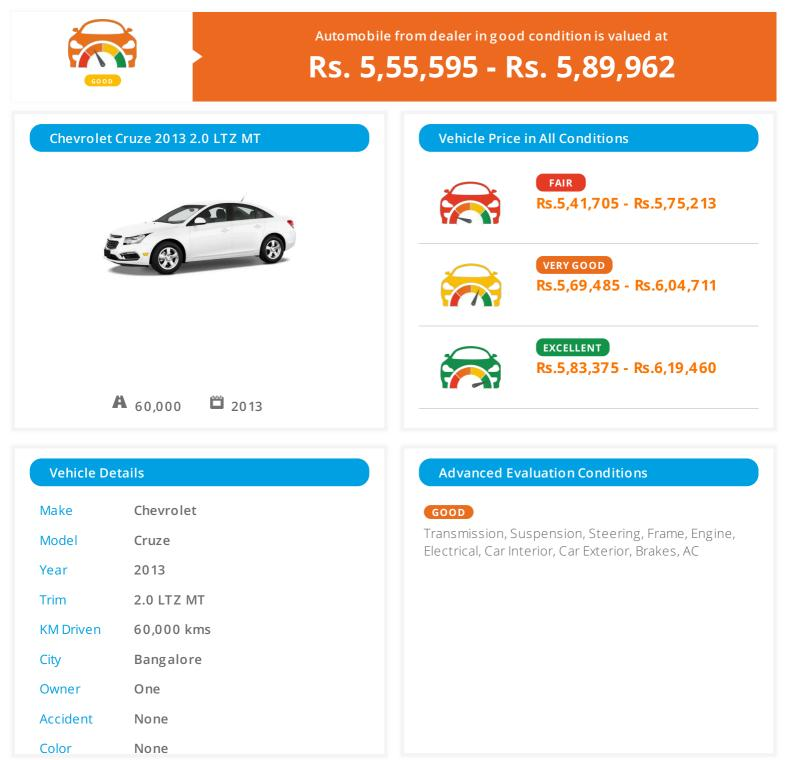
INDEPENDENT

🗳 DATA DRIVEN



Order ID : 165298

10 Jun 2019



Disclaimer





⊙BV	India's First & Only Algorithmic Pricing Engine for Used Automobiles			TRUSTED BY	
Resale ka MRP	independent 🔅	UNBIASED	S DATA DRIVEN	Certificate 20 Crore	
				Order ID : 165298	
				10 Jun 2019	
New Vehicle Price Now		New Vehicle Price Then	Total Cost of Ownership	What Others Paid	
Rs. 19,27,	.050 F	Rs. 17,79,023	NA	Rs.7,00,000	
Next 3 Year Depreciation of Vehicle					
Estimated Buying Price From Dealer			Estimated Selling Price T	Estimated Selling Price To Dealer	
2020	Rs.4,	73,996	2020	Rs.4,26,596	
2021			2021		
	Rs.4,	31,662		Rs.3,88,496	
2022	De 4	00 0 6 9	2022	Dc 2 69 071	
	KS.4,	08,968		Rs.3,68,071	

Disclaimer







independent

S DATA DRIVEN

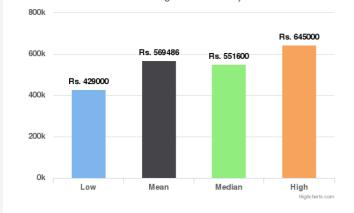


Order ID : 165298

10 Jun 2019



Similar Listings for Past 90 Days Similar Listings for Past 90 days



Similar Listings for Lifetime

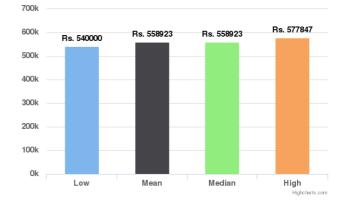
Similar Listings for Lifetime



Similar Orders for Past 60 Days No Data Available

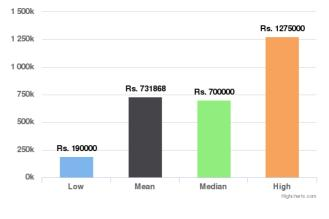
Similar Orders for Past 90 Days

Similar Orders for Past 90 days



Similar Orders for Lifetime

Similar Orders for Lifetime



Disclaimer







India's First & Only Algorithmic Pricing Engine for Used Automobiles

independent 🖓 Unbiased

S DATA DRIVEN



10 Jun 2019

Component Health Check

A vehicle undergoes enormous wear and tear with time. It is often imperative to inspect and replace parts of the vehicle on a timely basis to keep it in prime condition. These aspects often go unnoticed and become real pain points with time. Use the Component Health Check for maintaining your vehicle components without any hassles. It would provide the list of parts to be inspected every subsequent year based on their age to help you find out the parts needing replacement.



Disclaimer





DATA DRIVEN



Order ID : 165298

10 Jun 2019

Glossary

New Vehicle Price Now: This provides the current On-Road Price of a new vehicle of the same Make-Model-Trim

New Vehicle Price Then: This provides the On-Road Price of the vehicle at the time it was purchased in brand new condition.

Total Cost of Ownership: This provides the total cost of owning this vehicle which includes the cost of running this vehicle and its maintenance cost over the next 5 years

What Others Paid: This provides an estimated value of the price paid by others for a similar used vehicle. However, the final valuation provided might vary based on the city, condition of the car and many other factors.

Next 3 Year Depreciation of the Vehicle: This provides an estimated price that your used vehicle would fetch or an estimated price that you would have to pay for a similar vehicle over the next 3 years.

Similar Listings for Past 60 days/Past 90 days/Lifetime: This provides some data points regarding similar vehicles that have been listed on Droom in the respective duration. Low and High provide the Lowest and the Highest Values Quoted for similar vehicles whereas Mean and Median indicate the average and median values.

Similar Orders for Past 60 days/Past 90 days/Lifetime: This provides some data points regarding similar vehicles that have been sold on Droom in the respective duration. Low and High provide the Lowest and the Highest Values at which similar vehicles have been sold whereas Mean and Median indicate the average and median values.

Component Health Check: This provides a list of parts that are advised to be inspected every subsequent year based on their age. This would help you find out the parts needing maintenance/replacement.

Disclaimer

