

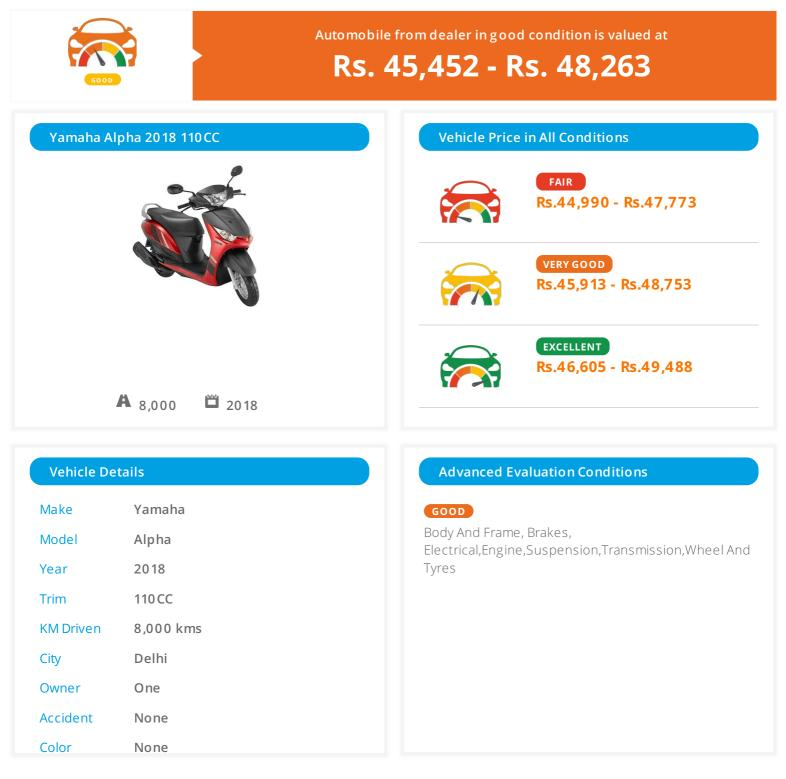
INDEPENDENT

DATA DRIVEN



Order ID : 167471

18 Jun 2019



#### Disclaimer





CRANGE BOOK VALUE Resale ka MRP	India's First &		ngine for Used Automobiles	Certificate BY 20 Crore INDIANS
				Order ID : 167471 18 Jun 2019
Rs. 54,03		New Vehicle Price Then Rs. 58,415	Total Cost of Ownership NA	What Others Paid Rs. 55,780
Next 3 Year Depreciation of Vehicle         Estimated Buying Price From Dealer       Estimated Selling Price To Dealer				
2020		Rs.37,882	2020	Rs.34,094
2021		Rs.32,659	2021	Rs.29,394
2022		Rs.26,849	2022	Rs.24,164

### Disclaimer







INDEPENDENT

S DATA DRIVEN



#### Order ID : 167471

18 Jun 2019



# Similar Listings for Past 90 Days



### Similar Listings for Lifetime

Similar Listings for Lifetime

70k

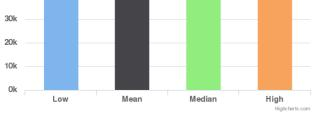
60k

Rs. 54603
Rs. 54144

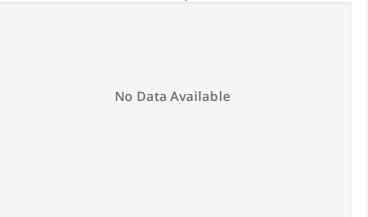
50k

Rs. 45000

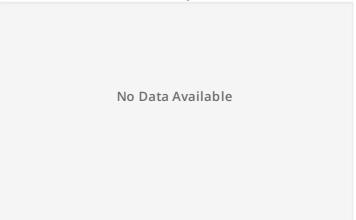
40k



#### Similar Orders for Past 60 Days



#### Similar Orders for Past 90 Days



#### Similar Orders for Lifetime



### Disclaimer





India's First & Only Algorithmic Pricing Engine for Used Automobiles

independent 🛛 🏧 Unbiased

🔗 DATA DRIVEN



18 Jun 2019

## **Component Health Check**

A vehicle undergoes enormous wear and tear with time. It is often imperative to inspect and replace parts of the vehicle on a timely basis to keep it in prime condition. These aspects often go unnoticed and become real pain points with time. Use the Component Health Check for maintaining your vehicle components without any hassles. It would provide the list of parts to be inspected every subsequent year based on their age to help you find out the parts needing replacement.



#### Disclaimer





DATA DRIVEN



Order ID : 167471

18 Jun 2019

### Glossary

New Vehicle Price Now: This provides the current On-Road Price of a new vehicle of the same Make-Model-Trim

**New Vehicle Price Then:** This provides the On-Road Price of the vehicle at the time it was purchased in brand new condition.

**Total Cost of Ownership:** This provides the total cost of owning this vehicle which includes the cost of running this vehicle and its maintenance cost over the next 5 years

**What Others Paid:** This provides an estimated value of the price paid by others for a similar used vehicle. However, the final valuation provided might vary based on the city, condition of the car and many other factors.

**Next 3 Year Depreciation of the Vehicle:** This provides an estimated price that your used vehicle would fetch or an estimated price that you would have to pay for a similar vehicle over the next 3 years.

**Similar Listings for Past 60 days/Past 90 days/Lifetime:** This provides some data points regarding similar vehicles that have been listed on Droom in the respective duration. Low and High provide the Lowest and the Highest Values Quoted for similar vehicles whereas Mean and Median indicate the average and median values.

**Similar Orders for Past 60 days/Past 90 days/Lifetime:** This provides some data points regarding similar vehicles that have been sold on Droom in the respective duration. Low and High provide the Lowest and the Highest Values at which similar vehicles have been sold whereas Mean and Median indicate the average and median values.

**Component Health Check:** This provides a list of parts that are advised to be inspected every subsequent year based on their age. This would help you find out the parts needing maintenance/replacement.

### Disclaimer

